

# **Bi-Weekly Investor Newsletter - Shanghai-Hong Kong Stock Connect**



**For Northbound Investors** 

3 July 2015 Issue 16

Welcome to the bi-weekly newsletter for the Shanghai-Hong Kong Stock Connect programme. Here you can find regular updates on trading statistics of the programme, trading calendars and economic data calendars.

#### INSIDE THIS ISSUE:

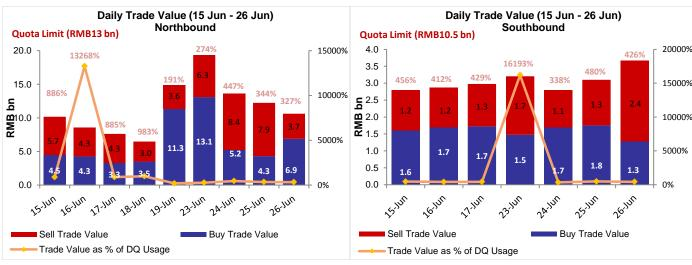
- Market Overview
- Northbound & Southbound Daily Trade Value
- Northbound & Southbound Aggregate Quota Usage
- Northbound Trade Value Breakdown
- Northbound & Southbound Top 10 Stocks by Trade Value
- Top 10 A+H Shares by A+H Market Capitalisation

- Top 10 Holdings by % of Issued Shares
- Top 10 SH-HK Stock Connect Holdings by Market Value
- Total Market Average Daily Turnover & Velocity
- July & August 2015 Trading Calendar
- July 2015 Significant Economic News/Data
- Appendix List of China Connect / Trade-through Exchange Participants

#### Market Overview:

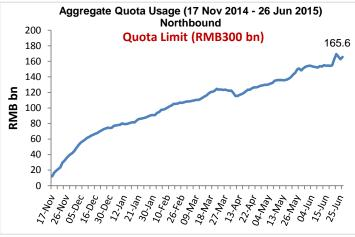
- From 15 Jun to 26 Jun, the Northbound Average Daily Buy and Sell Trade Value was RMB11,499 million while Southbound
  was HK\$3,814 million
- As of 26 Jun 2015, the Northbound Aggregate Quota Usage was RMB165.6 billion while Southbound was RMB104.7 billion

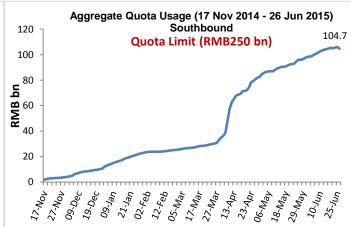
#### Northbound & Southbound Daily Trade Value



Source: HKEx, as of 26 Jun 2015

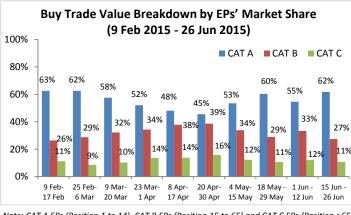
## Northbound & Southbound Aggregate Quota Usage

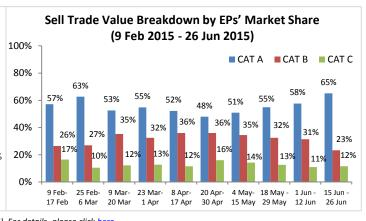




Source: HKEx, as of 26 Jun 2015

## **Northbound Trade Value Breakdown**





Note: CAT A EPs (Position 1 to 14), CAT B EPs (Position 15 to 65) and CAT C EPs (Position >65). For details, please click here Source: HKEx as of 26 Jun 2015, Trade Value for 15 Jun – 26 Jun

# Northbound & Southbound Top 10 Stocks by Trade Value

Stock Name / Stock Code	Average Trade Size (US\$)	Buy Trade Value (US\$ m)	Sell Trade Value (US\$ m)	Total Trade Value (US\$ m)	% of Total Trade Value	Market Cap (US\$ bn)	*P/E Ratio	Dividend Yield (%)
1. Ping An Insurance (SH. 601318)	21,000	953	432	1,385	8.31	68	13x	0.90
2. China Merchants Bank (SH. 600036)	9,312	310	277	587	3.52	58	8x	3.56
3. Kweichow Moutai (SH. 600519)	13,131	241	168	409	2.46	45	17x	1.64
4. CRRC Corporation (SH. 601766)	5,482	190	206	397	2.38	67	47x	0.49
5. CITIC Securities (SH. 600030)	10,261	218	149	367	2.20	41	21x	0.58
6. Industrial Bank (SH. 601166)	11,248	234	120	354	2.13	50	6x	3.49
7. ICBC (SH. 601398)	7,705	250	93	343	2.06	216	6x	5.26
8. Shanghai Intl' Airport (SH. 600009)	5,203	99	213	313	1.88	9	25x	1.04
9. Anhui Conch Cement (SH. 600585)	9,307	149	140	289	1.73	13	10x	3.21
10. China Minsheng Bank (SH. 600016)	8,160	171	106	277	1.66	40	7x	1.74
	Top 1	0 HK Stocks by To	tal Buy & Sell Trac	de Value in South	bound			
Stock Name / Stock Code	Average Trade Size (US\$)	Buy Trade Value (US\$ m)	Sell Trade Value (US\$ m)	Total Trade Value (US\$ m)	% of Total Trade Value	Market Cap (US\$ bn)	*P/E Ratio	Dividend Yield (%)
Stock Code  1. CRRC Corporation	Size (US\$)	(US\$ m)	(US\$ m)	Value (US\$ m)	Trade Value	(US\$ bn)	Ratio	Yield (%)
Stock Code  1. CRRC Corporation (HK. 1766) 2. SIMC	Size (US\$) 10,759	(US\$ m) 90	(US\$ m) 139	Value (US\$ m) 230	Trade Value 6.67	(US\$ bn) 7	Ratio 24x	Yield (%)
Stock Code  1. CRRC Corporation (HK. 1766)  2. SIMC (HK. 981)  3. CGN Power	Size (US\$) 10,759 12,202	(US\$ m) 90 47	(US\$ m) 139 62	230 109	6.67 3.17	(US\$ bn) 7 5	24x 25x	N/A N/A
Stock Code  1. CRRC Corporation (HK. 1766)  2. SIMC (HK. 981)  3. CGN Power (HK. 1816)  4. GOME	Size (US\$) 10,759 12,202 9,700	(US\$ m) 90 47 39	(US\$ m) 139 62 68	230 109 106	6.67 3.17 3.09	(US\$ bn) 7 5 6	24x 25x 19x	N/A N/A 0.08
Stock Code  1. CRRC Corporation (HK. 1766)  2. SIMC (HK. 981)  3. CGN Power (HK. 1816)  4. GOME (HK. 493)  5. Evergrande Real Estate	Size (US\$)  10,759  12,202  9,700  9,254	(US\$ m) 90 47 39 42	(US\$ m) 139 62 68 53	230 109 106 95	6.67 3.17 3.09 2.77	(US\$ bn)  7  5  6  4	24x 25x 19x 19x	N/A N/A 0.08 2.15
Stock Code  1. CRRC Corporation (HK. 1766)  2. SIMC (HK. 981)  3. CGN Power (HK. 1816)  4. GOME (HK. 493)  5. Evergrande Real Estate (HK. 3333)  6. China Huishan Dairy	Size (US\$)  10,759  12,202  9,700  9,254  8,611	(US\$ m) 90 47 39 42 43	(US\$ m)  139  62  68  53  38	Value (US\$ m)  230  109  106  95  81	6.67 3.17 3.09 2.77 2.36	(US\$ bn)  7  5  6  4  9	24x 25x 19x 19x 4x	N/A N/A 0.08 2.15 11.87
Stock Code  1. CRRC Corporation (HK. 1766)  2. SIMC (HK. 981)  3. CGN Power (HK. 1816)  4. GOME (HK. 493)  5. Evergrande Real Estate (HK. 3333)  6. China Huishan Dairy (HK. 6863)  7. Alibaba Pictures	Size (US\$)  10,759  12,202  9,700  9,254  8,611  9,322	(US\$ m) 90 47 39 42 43	(US\$ m)  139  62  68  53  38  34	Value (US\$ m)  230  109  106  95  81  76	3.17 3.09 2.77 2.36 2.22	(US\$ bn)  7  5  6  4  9  3	24x 25x 19x 19x 4x 23x	N/A N/A 0.08 2.15 11.87 1.09
Stock Code  1. CRRC Corporation (HK. 1766)  2. SIMC (HK. 981)  3. CGN Power (HK. 1816)  4. GOME (HK. 493)  5. Evergrande Real Estate (HK. 3333)  6. China Huishan Dairy (HK. 6863)  7. Alibaba Pictures (HK. 1060)  8. Kingsoft Corporation	Size (US\$)  10,759  12,202  9,700  9,254  8,611  9,322  11,992	(US\$ m) 90 47 39 42 43 42 36	(US\$ m)  139  62  68  53  38  34  29	Value (US\$ m)  230  109  106  95  81  76  65	7.09 2.36 2.22 1.89	(US\$ bn)  7  5  6  4  9  3 10	24x 25x 19x 19x 4x 23x N/A	N/A N/A 0.08 2.15 11.87 1.09 N/A
Stock Code  1. CRRC Corporation (HK. 1766)  2. SIMC (HK. 981)  3. CGN Power (HK. 1816)  4. GOME (HK. 493)  5. Evergrande Real Estate (HK. 3333)  6. China Huishan Dairy (HK. 6863)  7. Alibaba Pictures (HK. 1060)  8. Kingsoft Corporation (HK. 3888)  9. Fosun International	Size (US\$)  10,759  12,202  9,700  9,254  8,611  9,322  11,992  17,609  13,531  9,534	(US\$ m) 90 47 39 42 43 42 36 27 39 27	(US\$ m)  139  62  68  53  38  34  29  27  14  25	Value (US\$ m)  230  109  106  95  81  76  65  54	7.22 1.89 1.56	(US\$ bn)  7  5  6  4  9  3  10  5	24x 25x 19x 19x 4x 23x N/A 33x	N/A N/A 0.08 2.15 11.87 1.09 N/A 0.48

Top 10 A shares by Total Buy & Sell Trade Value in Northbound

## Top 10 A+H Shares by A+H Market Capitalisation

### Top 10 A+H Shares by A+H Market Capitalisation

Stock Name	A + H Northbou Market Va				Southbound Trade Value		SSE Market	H to A Premium /	
(A+H Share)	Cap (US\$ bn)	Buy (US\$ m)	Sell (US\$ m)	Buy (US\$ m)	Sell (US\$ m)	Market Cap (US\$ bn)	Cap Rank	Discount	
1. PetroChina	298	96.38	48.28	10.32	10.76	275	1	-33.43%	
2. ICBC	290	250.31	92.95	10.83	2.30	216	2	6.17%	
3. China Construction Bank	230	50.89	33.71	2.79	6.70	10	106	-12.35%	
4. Bank of China	208	144.31	127.14	29.19	11.54	154	4	-11.05%	
5. Agricultural Bank of China	184	94.84	64.10	5.82	10.60	167	3	-6.05%	
6. China Life Insurance	128	69.98	42.19	18.09	2.21	96	6	-7.53%	
7. China Petroleum & Chemical Crop.	125	118.21	85.81	7.82	13.59	103	5	-20.01%	
8. Ping An Insurance	119	953.28	431.58	17.79	2.91	68	7	10.27%	
9. Bank of Communications	82	134.04	89.48	9.01	10.06	47	15	-14.26%	
10. CRRC Corporation	74	190.36	206.48	90.37	139.31	67	8	-49.11%	

Source: SSE & HKEx as of 26 Jun 2015, Trade Value for 15 Jun – 26 Jun

# Top 10 Holdings by % of Issued Shares

2880

874

1065

187

6

7

8 9 38 Dalian Port (PDA)

First Tractor

Guangzhou Baiyunshan Pharm.

Tianjin Capital Environ. Protection

Beijing Jingcheng Machinery Elect.

	Top 10 SSE Holdings Through Northbound
Stock	% of **Issued and/or % of Total Buy &

	Code	company Name	Tradeable Shares	Sell Trade Value	(US\$bn)	Ratio	Yield (%)	/ Discount
1	603288	Foshan Haitian Flavouring and Food	21.66	0.16	12.8	38x	1.61	N/A
2	600009	Shanghai International Airport	20.30	1.88	8.9	25x	1.04	N/A
3	600066	Zhengzhou Yutong Bus	10.24	0.42	6.6	14x	3.60	N/A
4	600690	Qingdao Haier	6.93	0.86	13.3	15x	1.69	N/A
5	600887	Inner Mongolia Yili Industrial	6.21	1.38	17.4	25x	2.27	N/A
6	600519	Kweichow Moutai	5.78	2.46	44.6	17x	1.64	N/A
7	600660	FuYao Glass	5.11	0.46	4.4	12x	5.52	13.18%
8	601888	China International Travel Service	4.65	0.45	9.3	37x	0.67	N/A
9	600584	Jiangsu Changjiang Electronics Tech.	4.32	0.13	3.1	84x	0.05	N/A
10	600276	Jiangsu Hengrui Medicine	4.04	0.47	12.6	46x	0.19	N/A

6	600519	Kweichow Moutai	5.78	2.46	44.6	17x	1.64	N/A	
7	600660	FuYao Glass	5.11	0.46	4.4	12x	5.52	13.18%	
8	601888	China International Travel Service	4.65	0.45	9.3	37x	0.67	N/A	
9	600584	Jiangsu Changjiang Electronics Tech.	4.32	0.13	3.1	84x	0.05	N/A	
10	600276	Jiangsu Hengrui Medicine	4.04	0.47	12.6	46x	0.19	N/A	
	Top 10 HKEx Holdings Through Southbound								
			TOP TO TIKE A HORAINGS TI	inough Southbound	<u>'</u>				
7	Stock Code	Company Name	% of **Issued and/or Tradeable Shares	•		*PE Ratio	Dividend Yield (%)	H to A Premium / Discount	
1			% of **Issued and/or	% of Total Buy &	Market Cap				
1 2	Code	Company Name	% of **Issued and/or Tradeable Shares	% of Total Buy & Sell Trade Value	Market Cap (US\$bn)	Ratio	Yield (%)	/ Discount	
	<b>Code</b> 1072	Company Name  Dongfang Electric Corporation	% of **Issued and/or Tradeable Shares	% of Total Buy & Sell Trade Value	Market Cap (US\$bn)	Ratio 19x	<b>Yield (%)</b> 0.74	/ Discount -42.77%	

0.37

0.63

0.23

0.14

0.24

10 1171 Yanzhou Coal Mining 11.24 1.23 1.6 32x 0.40 -63.37% \*\*For China Connect Securities, the % represents number of CCASS shareholding under the Shanghai-Hong Kong Stock Connect against the total number of issued and tradeable A shares on SSE (excluding any B shares, H shares and other non-circulating shares). For other shares, the % represents number of CCASS shareholding against the total number of shares listed on the Stock Exchange of Hong Kong ("SEHK").

14.20

14.14

14.07

13.20

12.59

Source: SSE & HKEx, as of 26 Jun 2015, Trade Value for 15 Jun – 26 Jun. \*Historical P/E Ratio Shanghai - Hong Kong Stock Connect

0.5

0.8

0.3

0.1

0.3

25x

24x

24x

86x

30x

1.36

1.24

1.37

N/A

1.02

Buy & Market Cap \*PE

Dividend H to A Premium

-59.95%

-33.09%

-61.51%

-67.45%

-67.43%

## Top 10 SH-HK Stock Connect Holdings by Market Value

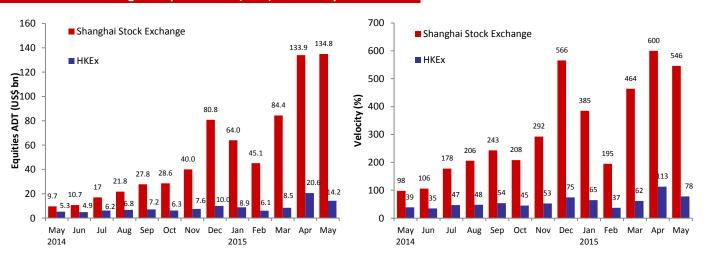
	Northbound (NB) Top 10 SH-HK Stock Connect Holdings							
	Stock Code	Company Name	Market Value (US\$ m)	% of *Total Market Value	Shareholding Held in NB (mil)	% of **Issued and/or Tradeable Shares	H to A Premium / Discount	
1	601318	Ping An Insurance	2,584	9.88	209	3.86	10.27%	
2	600519	Kweichow Moutai	2,549	9.75	66	5.78	N/A	
3	600036	China Merchants Bank	1,267	4.85	457	2.22	2.21%	
4	600887	Inner Mongolia Yili Industrial	1,049	4.01	374	6.21	N/A	
5	600009	Shanghai International Airport	1,020	3.90	222	20.30	N/A	
6	601006	Daqin Railway	964	3.69	485	3.26	N/A	
7	600690	Qingdao Haier	822	3.14	190	6.93	N/A	
8	600900	China Yangtze Power	721	2.76	307	3.15	N/A	
9	601398	ICBC	703	2.69	886	0.33	6.17%	
10	600104	SAIC Motor Corporation	627	2.40	187	1.70	N/A	

Southbound (	(SB) Top	10 SH-HK Stock Connect Holdings

	Stock Code	Company Name	Market Value (US\$ m)	% of *Total Market Value	Shareholding Held in SB (mil)	% of **Issued and/or Tradeable Shares	H to A Premium / Discount
1	388	НКЕх	518	3.33	14	1.18	N/A
2	1766	CRRC Corporation	515	3.31	344	7.88	-49.11%
3	700	Tencent Holdings	357	2.29	17	0.18	N/A
4	566	Hanergy Thin Film Power	332	2.14	659	1.58	N/A
5	1816	CGN Power	299	1.92	565	5.07	N/A
6	493	GOME Electrical Appliances	287	1.84	1,228	7.24	N/A
7	656	Fosun International	278	1.78	110	1.42	N/A
8	981	SMIC	275	1.77	2,423	5.95	N/A
9	1060	Alibaba Pictures	269	1.73	662	2.63	N/A
10	3988	Bank of China	262	1.68	403	0.48	-11.05%

Source: SSE & HKEx as of 26 Jun 2015

### Total Market Average Daily Turnover (ADT) & Velocity



Source: WFE & HKEx as of 31 May 2015, ADT and Velocity figures of HKEx include ETF products but excludes warrants

<sup>\*</sup>Total Market Value is the mark-to-market value (as of 26 Jun 2015) of all Northbound / Southbound holdings under SH-HK Stock Connect Programme

<sup>\*\*</sup>For China Connect Securities, the % represents number of CCASS shareholding under the Shanghai-Hong Kong Stock Connect against the total number of issued and tradeable A shares on SSE (excluding any B shares, H shares and other non-circulating shares). For other shares, the % represents number of CCASS shareholding against the total number of shares listed on the Stock Exchange of Hong Kong ("SEHK").

## July & August 2015 Trading Calendar

Mon	Tue	Wed	Thu	Fri	Sat	Sui
		<del>*</del> 1	2	<b>3</b>	4	5
<b>6</b>	<b>7</b>	8	9	<b>1</b> 0	11	12
<b>1</b> 3	<b>1</b> 4	<u>1</u> 15	<u> </u>	<u> </u>	18	19
<b>2</b> 0	<b>2</b> 1	22	23	24	25	26
<b>2</b> 7	28	29	<b>3</b> 0	<b>3</b> 1		
		et Close for Northbo				

Mon	Tue	Wed	Thu	Fri	Sat	Sun
					1	2
3	<b>4</b>	<b>5</b>	<b>6</b>	<b>7</b>	8	9
<b>1</b> 0	<u> </u>	<b>1</b> 2	<b>1</b> 3	<u> </u> 14	15	16
<b>1</b> 7	<b>1</b> 8	<b>1</b> 9	20	21	22	23
24	25	26	<b>2</b> 7	28	29	30
31						

Source: SSE click <u>here</u> (Chinese version only), HKEx click <u>here</u>

## July 2015 Significant Economic News/Data

		July	2015	
	7/7/2015	HK: Foreign Reserves	• 13/7/2015	<ul><li>CN: Exports YoY</li><li>CN: Imports YoY</li><li>CN: Trade Balance</li></ul>
•	9/7/2015	CN: CPI YoY	• 14/7/2015	CN: Foreign Direct Investment YoY CNY
	10/7/2015	<ul><li>CN: New Yuan Loans CNY</li><li>CN: Money Supply M0,M1,M2 YoY</li><li>CN: Foreign Reserves</li></ul>	• 15/7/2015	<ul><li>CN: Retail Sales YTD YoY</li><li>CN: Industrial Production YTD YoY</li><li>CN: GDP YTD YoY</li></ul>

Note: CN - China, HK - Hong Kong

For More Information on Shanghai – Hong Kong Stock Connect

Visit: www.hkex.com.hk/chinaconnect

Email: <u>info@hkex.com.hk</u> Newsletter: <u>Previous Issues</u> News Release: <u>8 Apr 2015</u>

## Disclaimer

This newsletter is for information only and does not constitute legal or tax advice. Investors should exercise caution when dealing in securities which are eligible for trading under Shanghai-Hong Kong Stock Connect. Hong Kong Exchanges and Clearing Limited and its subsidiaries shall not be liable for any loss or damage incurred or suffered by any person arising from the use of or reliance on this newsletter.

# Appendix - Exchange Participants

Astrum Capital Management Limited

BNP Paribas Securities (Asia) Limited

**BOCOM International Securities Limited** 

**CCB International Securities Limited** 

Celestial Securities Limited

Chief Securities Limited

Limited

Bright Smart Securities International (H.K.) Limited

Changjiang Securities Brokerage (HK) Limited

China Galaxy International Securities (Hong Kong) Co.,

China International Capital Corporation Hong Kong

China Investment Securities International Brokerage

China Securities (International) Brokerage Company

China Merchants Securities (HK) Co., Limited

Chong Hing Securities Limited **Christfund Securities Limited** 

Cinda International Securities Limited

CITIC Securities Brokerage (HK) Limited

Citigroup Global Markets Asia Limited

CMB International Securities Limited

Credit Suisse Securities (Hong Kong) Limited

Daewoo Securities (Hong Kong) Limited

DBS Vickers (Hong Kong) Limited

**Deutsche Securities Asia Limited** 

**Emperor Securities Limited** 

East Asia Securities Company Limited

**Ever-Long Securities Company Limited** 

First Shanghai Securities Limited

The list has been published: click here

**CNI Securities Group Limited** 

CSC Securities (HK) Limited

**CIMB Securities Limited** 

**CLSA Limited** 

China Everbright Securities (HK) Limited

Bali Securities Co. Limited **Barclays Capital Asia Limited** 

**BOCI Securities Limited** 

# **List of China Connect Exchange Participants**

National Resources Securities Limited

OCBC Wing Hang Shares Brokerage Co. Limited

Noble Securities Company Limited

Optiver Trading Hong Kong Limited

Orient Securities (Hong Kong) Limited

Phillip Securities (Hong Kong) Limited

President Securities (Hong Kong) Limited

**Qilu International Securities Limited** 

Quam Securities Company Limited

Realink Financial Trade Limited

Reorient Capital Markets Limited

SG Securities (HK) Limited

Shacom Securities Limited

Sino Grade Securities Limited

South China Securities Limited

Susquehanna Hong Kong Limited

Taiping Securities (HK) Co Limited

Tung Shing Securities (Brokers) Limited

Tung Tai Securities Company Limited

**UBS Securities Hong Kong Limited** 

UOB Kay Hian (Hong Kong) Limited

**Upbest Securities Company Limited** 

Victory Securities Company Limited

Yue Xiu Securities Company Limited

Yuanta Securities (Hong Kong) Company Limited

Wocom Securities Limited

YGD Securities (HK) Limited

Taifair Securities Limited

Toyo Securities Asia Limited

RHB OSK Securities Hong Kong Limited

Shenwan Hongyuan Securities (H.K.) Limited

Southwest Securities (HK) Brokerage Limited

Sun Hung Kai Investment Services Limited

Po Sang Futures Limited

First Worldsec Securities Limited **ABCI Securities Company Limited** Nanhua Securities (Hong Kong) Company Limited

Limited

Fubon Securities (Hong Kong) Limited

GF Securities (Hong Kong) Brokerage Limited

Goldman Sachs (Asia) Securities Limited

Guodu Securities (Hong Kong) Limited

Guosen Securities (HK) Brokerage Company,

Guotai Junan Securities (Hong Kong) Limited

Hong Kong International Securities Limited

HSBC Broking Securities (Hong Kong) Limited

Huatai Financial Holdings (Hong Kong) Limited

HSBC Securities Brokers (Asia) Limited

**ICBC International Securities Limited** 

Interactive Brokers Hong Kong Limited

J.P. Morgan Broking (Hong Kong) Limited

Haitong International Securities Company Limited

Guoyuan Securities Brokerage (Hong Kong) Limited Prudential Brokerage Limited

Industrial Securities (Hong Kong) Brokerage Limited SinoPac Securities (Asia) Limited

**Fulbright Securities Limited** 

**Guangdong Securities Limited** 

Hang Seng Securities Limited

Hani Securities (HK) Limited

**I-Access Investors Limited** 

Instinet Pacific Limited

Jefferies Hong Kong Limited

Kingston Securities Limited

Luk Fook Securities (HK) Limited

Malahon Securities Limited

Merrill Lynch Far East Limited

KGI Securities (Hong Kong) Limited

Kim Eng Securities (Hong Kong) Limited

Kuentai Securities (Kam Ngan) Company Limited

Masterlink Securities (Hong Kong) Corporation

Mirae Asset Wealth Management (HK) Limited

Morgan Stanley Hong Kong Securities Limited

JTI Securities Limited

Dah Sing Securities Limited Macquarie Capital Securities Limited

Mega Securities (Hong Kong) Company Limited

Total: 112 China Connect Exchange Participants (as of 1 June 2015)

Shanghai - Hong Kong Stock Connect

Essence International Securities (Hong Kong) Limited

www.hkex.com.hk/chinaconnect

# **Appendix - Exchange Participants**

List of Trade-through Exchange Participants						
Asia-Pac Securities Limited	Hantec Group International Finance Limited	Po Kay Securities & Shares Company Limited				
Audrey Chow Securities Limited	Hantec Securities Co. Limited	Prominence Financials Limited				
BMI Securities Limited	Head & Shoulders Securities Limited	Reorient Financial Markets Limited				
Boom.com Limited	Hing Wai Allied Securities Limited	Sheng Yuan Securities Limited				
Brilliant Norton Securities Company Limited	Ho Fung Shares Investment Limited	South Ocean Securities Limited				
Business Securities Limited	iSTAR International Securities Co. Limited	SPS Securities Limited				
Caitong International Securities Co., Limited	Japan Asia Securities Limited	Stockwell Securities Limited				
Capitec Securities Limited	Jimei Securities Limited	Success Securities Limited				
China System Securities Limited	JS Cresvale Securities International Limited	Tai Tak Securities (Asia) Limited				
China Yinsheng Securities Limited	Jun Yang Securities Company Limited	Taiwan Concord Capital Securities (Hong Kong) Limited				
Core Pacific-Yamaichi Securities (H.K.) Limited	Kaiser Securities Limited	Telecom Digital Securities Limited				
Delta Asia Securities Limited	KCG Securities Asia Limited	Treasure Securities Limited				
Delta Wealth Securities Limited	Ko's Brother Securities Company Limited	Trinity Finance Investment Limited				
Formax Securities Limited	Lei Shing Hong Securities Limited	VC Brokerage Limited				
FP Sino-Rich Securities & Futures Limited	Lippo Securities Limited	Win Fung Securities Limited				
Geminis Securities Limited	M Y Securities Limited	Win Wong Securities Limited				
Genting Securities Limited	Marigold International Securities Limited	Wing Fung Securities Limited				
GLS Securities Limited	Oriental Patron Securities Limited	Wing Lung Securities Limited				
Golden Fountain Securities Limited	Pacific Foundation Securities Limited	Wintech Securities Limited				
Grand Investment (Securities) Limited	Partners Capital Securities Limited	Wintone Securities Limited				
GT Capital Limited	PC Securities Limited	Wo Fung Securities Company Limited				
GuocoCapital Limited	Ping An of China Securities (Hong Kong) Company Limited	Yicko Securities Limited				

**Total: 67 Trade-through Exchange Participants** 

(as of 22 Jun 2015)

The list has been published: click here

Halcyon Securities Limited