

Bi-Weekly Investor Newsletter - Shanghai-Hong Kong Stock Connect



For Northbound Investors

11 September 2015 Issue 21

Welcome to the bi-weekly newsletter for the Shanghai-Hong Kong Stock Connect programme. Here you can find regular updates on trading statistics of the programme, trading calendars and economic data calendars.

INSIDE THIS ISSUE:

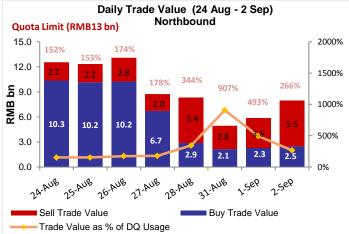
- Market Overview
- Northbound & Southbound Daily Trade Value
- Northbound & Southbound Aggregate Quota Usage
- Northbound Trade Value Breakdown
- Northbound & Southbound Top 10 Stocks by Trade Value
- Top 10 A+H Shares by A+H Market Capitalisation

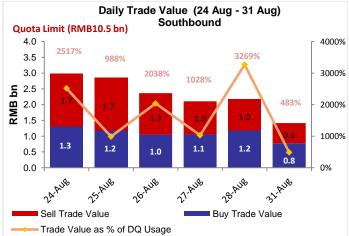
- Top 10 Holdings by % of Issued Shares
- Top 10 SH-HK Stock Connect Holdings by Market Value
- Total Market Average Daily Turnover & Velocity
- September & October 2015 Trading Calendar
- September 2015 Significant Economic News / Data
- Appendix List of China Connect / Trade-through Exchange Participants

Market Overview:

- From 24 Aug to 2 Sep 2015, the Northbound Average Daily Buy and Sell Trade Value was RMB9,219 million; from 24 Aug to 31 Aug 2015, the Southbound Average Daily Buy and Sell Trade Value was HK\$2,810 million
- As of 2 Sep 2015, the Northbound Aggregate Quota Usage was RMB137.9 billion; as of 31 Aug 2015, Southbound was RMB89.3 billion

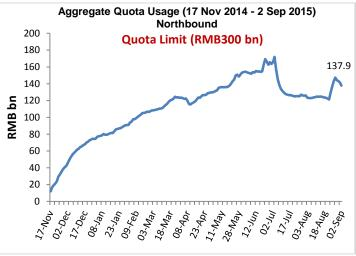
Northbound & Southbound Daily Trade Value

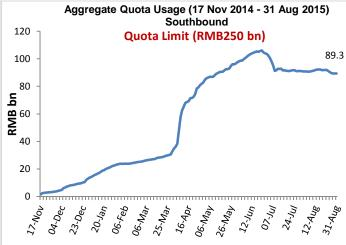




Source: HKEx, Northbound: as of 2 Sep 2015; Southbound: as of 31 Aug 2015

Northbound & Southbound Aggregate Quota Usage



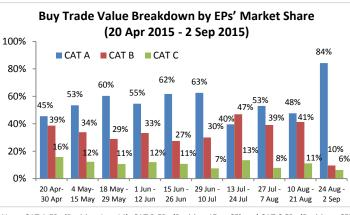


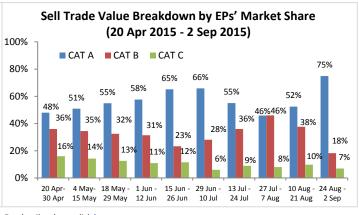
Source: HKEx, Northbound: as of 2 Sep 2015; Southbound: as of 31 Aug 2015

Northbound Trade Value Breakdown

Stock Name /

Stock Code





% of Total Market Cap

Value (US\$ m) Trade Value (US\$ bn)

Dividend

Yield (%)

Ratio

Note: CAT A EPs (Position 1 to 14), CAT B EPs (Position 15 to 65) and CAT C EPs (Position >65). For details, please click here Source: HKEx as of 2 Sep 2015, Trade Value for 24 Aug - 2 Sep

Average Trade Buy Trade Value

(US\$ m)

Northbound & Southbound Top 10 Stocks by Trade Value

Size (US\$)

Stock code	0.20 (004)	(550)	(554)	raide (GGÇ III)	aac sanac	(554 5)		110.0. (70)	
1. Ping An Insurance (SH. 601318)	15,906	827	672	1,499	12.92	51	10x	1.25	
2. Kweichow Moutai (SH. 600519)	13,314	245	211	457	3.93	38	15x	2.04	
3. Inner Mongolia Yili (SH. 600887)	6,009	191	176	367	3.16	15	22x	2.50	
4. China Merchants Bank (SH. 600036)	10,078	235	129	364	3.14	54	7x	4.00	
5. China Minsheng Banking (SH. 600016)	7,777	221	79	299	2.58	43	7x	1.99	
6. Industrial Bank (SH. 601166)	10,432	163	73	236	2.03	44	6x	3.87	
7. Pudong Dev. Bank (SH. 600000)	10,248	149	69	218	1.88	44	6x	5.08	
8. CITIC Securities (SH. 600030)	9,012	160	57	218	1.87	23	8x	1.90	
9. Shanghai Intl' Airport (SH. 600009)	5,887	123	93	217	1.87	8	22x	1.31	
10. ICBC (SH. 601398)	7,456	108	76	185	1.59	210	6x	5.16	
	Top 10 HK Stocks by Total Buy & Sell Trade Value in Southbound								
Stock Name / Stock Code	Average Trade Size (US\$)	Buy Trade Value (US\$ m)	Sell Trade Value (US\$ m)	Total Trade Value (US\$ m)	% of Total Trade Value	Market Cap (US\$ bn)	*P/E Ratio	Dividend Yield (%)	
1. Haitong Securities (HK. 6837)	9,918	30	42	72	3.30	5	10	3.08	
2. GOME (HK. 493)	6,904	32	27	59	2.73	2	12	3.42	
3. CRRC Corporation (HK. 1766)	8,196	16	41	57	2.63	5	18	1.69	
4. Fosun International (HK. 656)	8,355	25	24	48	2.22	12	9	1.41	
5. China Huishan Dairy (HK. 6863)	18,585	11	37	48	2.22	5	37	0.67	
6. Alibaba Pictures (HK. 1060)	9,318	28	17	45	2.08	6	N/A	N/A	
7. China CITIC Bank (HK. 998)	11,679	26	18	44	2.03	9	4	N/A	
8. Tencent Holdings (HK. 700)	17,402	24	16	40	1.85	155	40	0.28	
9. Agricult. Bank of China (HK. 1288)	12,467	13	25	39	1.78	12	4	7.90	
10. CITIC Securities (HK. 6030)	8,607	19	16	35	1.59	4	12	2.40	
(HK. 6030) Source: SSE & HKEx, Northbound as of 2 Sep 2015, Trade Value for 24 Aug - 2 Sep. Southbound as of 4 Sep 2015, Trade Value for 24 Aug - 31 Aug 2015 *Historical P/E Ratio									
	of 2 Sep 2015, Trade V	alue for 24 Aug - 2 Sep.	. Southbound as of 4 So	ep 2015, Trade Value f	or 24 Aug - 31 Au	ıg 2015 *Historio	cal P/E Rat	rio	

Top 10 A shares by Total Buy & Sell Trade Value in Northbound

Sell Trade Value

(US\$ m)

Total Trade

Top 10 A+H Shares by A+H Market Capitalisation

Top 10 A+H Shares by A+H Market Capitalisation

Stock Name	A + H Market	Northbou Val			ınd Trade lue	A Share Market Cap	SSE Market	H to A
(A+H Share)	Cap (US\$ bn)	Buy (US\$ m)	Sell (US\$ m)	Buy (US\$ m)	Sell (US\$ m)	(US\$ bn)	Cap Rank	Premium / Discount
1. ICBC	259	108.27	76.44	6.95	13.74	210	2	-27.09%
2. PetroChina	239	43.33	17.12	2.98	9.32	223	1	-45.54%
3. Bank of China	176	97.47	38.90	11.38	22.53	141	4	-35.77%
4. China Construction Bank	168	46.13	28.59	4.87	6.63	9	78	-28.78%
5. Agricultural Bank of China	167	77.29	28.49	13.49	25.24	156	3	-28.93%
6. China Life Insurance	111	50.49	25.24	0.63	9.39	87	5	-21.79%
7. China Petroleum & Chemical Crop.	89	58.37	22.27	3.86	11.99	74	6	-19.32%
8. Ping An Insurance	85	826.96	671.96	3.04	14.53	51	8	-2.46%
9. Bank of Communications	67	97.92	35.73	8.87	7.61	43	15	-38.37%
10. China Merchants Bank	65	234.99	129.44	23.99	9.36	54	7	-12.65%

Source: SSE & HKEx Northbound as of 2 Sep 2015, Trade Value for 24 Aug - 2 Sep. Southbound as of 4 Sep 2015, Trade Value for 24 Aug - 31 Aug 2015

Top 10 Holdings by % of Issued Shares

Company Name

Stock

1108

107

1171

Luoyang Glass

Sichuan Expressway

Yanzhou Coal Mining

N/A
•
N/A
N/A
-9.49%
N/A

Top 10 SSE Holdings Through Northbound

% of **Issued and/or | % of Total Buy & | Market Cap | *PE | Dividend | H to A Premium

		· · ·							
5	600690	Qingdao Haier	5.93	0.91	10.0	12x	2.38	N/A	
6	600315	Shanghai Jahwa United	5.56	0.53	3.6	24x	1.81	N/A	
7	600519	Kweichow Moutai	5.23	3.93	38.5	15x	2.04	N/A	
8	600887	Inner Mongolia Yili Industrial	5.06	3.16	15.4	22x	2.50	N/A	
9	600276	Jiangsu Hengrui Medicine	4.12	0.93	12.9	45x	0.18	N/A	
10	600584	Jiangsu Changjiang Electronics Tech	3.64	0.11	2.1	54x	0.07	N/A	
	Top 10 HKEx Holdings Through Southbound								
	Stock		% of **Issued and/or	% of Total Buy &	Market Cap	*PE	Dividend	H to A Premium	
	Code	Company Name	Tradeable Shares	Sell Trade Value	(US\$bn)	Ratio	Yield (%)	/ Discount	
1		Company Name Zhengzhou Coal Mining Machinery							
1 2	Code		Tradeable Shares	Sell Trade Value	(US\$bn)	Ratio	Yield (%)	/ Discount	
	Code 564	Zhengzhou Coal Mining Machinery	Tradeable Shares	Sell Trade Value 0.10	(US\$bn) 0.1	Ratio 21x	1.48	/ Discount -56.15%	
2	Code 564 553	Zhengzhou Coal Mining Machinery Nanjing Panda Electronics	Tradeable Shares 19.02 18.19	0.10 0.15	(US\$bn) 0.1	21x 23x	1.48 1.77	/ Discount -56.15% -64.88%	
2	564 553 1072	Zhengzhou Coal Mining Machinery Nanjing Panda Electronics Dongfang Electric Corporation	19.02 18.19 17.48	0.10 0.15 0.24	(US\$bn) 0.1 0.1 0.3	21x 23x 10x	1.48 1.77 1.48	/ Discount -56.15% -64.88% -51.73%	
2 3 4	564 553 1072 874	Zhengzhou Coal Mining Machinery Nanjing Panda Electronics Dongfang Electric Corporation Guangzhou Baiyunshan Pharm.	19.02 18.19 17.48 16.59	0.10 0.15 0.24 0.88	(US\$bn) 0.1 0.1 0.3 0.5	21x 23x 10x 16x	1.48 1.77 1.48 1.98	/ Discount -56.15% -64.88% -51.73% -44.83%	
2 3 4 5	564 553 1072 874 2880	Zhengzhou Coal Mining Machinery Nanjing Panda Electronics Dongfang Electric Corporation Guangzhou Baiyunshan Pharm. Dalian Port (PDA)	19.02 18.19 17.48 16.59 15.24	0.10 0.15 0.24 0.88 0.33	(US\$bn) 0.1 0.1 0.3 0.5 0.3	21x 23x 10x 16x 16x	Yield (%) 1.48 1.77 1.48 1.98 2.10	/ Discount -56.15% -64.88% -51.73% -44.83% -65.01%	

**For China Connect Securities, the % represents number of CCASS shareholding under the Shanghai-Hong Kong Stock Connect against the total number of issued and tradeable A shares on SSE (excluding any B shares, H shares and other non-circulating shares). For other shares, the % represents number of CCASS shareholding against the total number of shares listed on the Stock Exchange of Hong Kong ("SEHK"). Source: SSE & HKEx, Northbound as of 2 Sep 2015, Trade Value for 24 Aug - 2 Sep. Southbound as of 4 Sep 2015, Trade Value for 24 Aug - 31 Aug 2015. *Historical P/E Ratio

1.12

0.26

0.88

0.1

0.3

0.9

116x

6x

18x

N/A

4.37

0.73

-84.67%

-55.64%

-71.95%

Shanghai - Hong Kong Stock Connect www.hkex.com.hk/chinaconnect

13.81

12.25

12.20

Top 10 SH-HK Stock Connect Holdings by Market Value

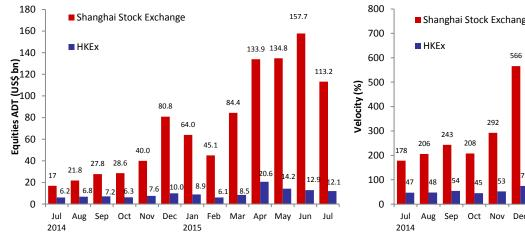
	Northbound (NB) Top 10 SH-HK Stock Connect Holdings										
	Stock Code	Company Name	Market Value (US\$ m)	% of *Total Market Value	Shareholding Held in NB (mil)	% of **Issued and/or Tradeable Shares	H to A Premium / Discount				
1	600519	Kweichow Moutai	1,989	9.90	66	5.23	N/A				
2	601318	Ping An Insurance	1,570	7.81	337	3.11	-2.46%				
3	600887	Inner Mongolia Yili Industrial	758	3.77	305	5.06	N/A				
4	600009	Shanghai International Airport	754	3.75	181	16.56	N/A				
5	600036	China Merchants Bank	696	3.46	267	1.29	-12.65%				
6	600900	China Yangtze Power	685	3.41	307	3.15	N/A				
7	600066	Zhengzhou Yutong Bus	579	2.88	202	10.63	N/A				
8	601006	Daqin Railway	573	2.85	377	2.54	N/A				
9	600690	Qingdao Haier	526	2.62	326	5.93	N/A				
10	600276	Jiangsu Hengrui Medicine	523	2.61	80	4.12	N/A				

Southbound (SB)	Top 10 SH-HK Stock	Connect Holdings
-----------------	--------------------	------------------

	Stock Code	Company Name	Market Value (US\$ m)	% of *Total Market Value	Shareholding Held in SB (mil)	% of **Issued and/or Tradeable Shares	H to A Premium / Discount
1	566	Hanergy Thin Film Power	332	3.22	659	1.58	N/A
2	1766	CRRC Corporation	248	2.40	224	5.12	-45.15%
3	388	HKEx	236	2.28	10	0.87	N/A
4	700	Tencent Holdings	233	2.25	14	0.15	N/A
5	1988	China Minsheng Banking	217	2.10	246	3.54	-39.63%
6	656	Fosun International	190	1.84	122	1.57	N/A
7	493	GOME Electrical Appliances	178	1.73	1,213	7.15	N/A
8	1060	Alibaba Pictures	176	1.70	796	3.16	N/A
9	3333	Evergrande Real Estate	176	1.70	284	1.96	N/A
10	6837	Haitong Securities	176	1.70	132	3.88	-31.31%

Source: SSE & HKEx Northbound as of 2 Sep 2015, Trade Value for 24 Aug - 2 Sep. Southbound as of 4 Sep 2015, Trade Value for 24 Aug - 31 Aug 2015

Total Market Average Daily Turnover (ADT) & Velocity



■ Shanghai Stock Exchange 697 Oct Nov Dec Jan Feb Jul Mar Apr May Jun 2015

Source: WFE & HKEx as of 31 July 2015, ADT and Velocity figures of HKEx include ETF products but excludes warrants

^{*}Total Market Value is the mark-to-market value (as of 4 Sep 2015) of all Northbound / Southbound holdings under SH-HK Stock Connect Programme

^{**}For China Connect Securities, the % represents number of CCASS shareholding under the Shanghai-Hong Kong Stock Connect against the total number of issued and tradeable A shares on SSE (excluding any B shares, H shares and other non-circulating shares). For other shares, the % represents number of CCASS shareholding against the total number of shares listed on the Stock Exchange of Hong Kong ("SEHK").

September & October 2015 Trading Calendar

September 2015													
Mon	Tue	Wed	Thu	Fri	Sat	Sun	Mon	Tue	Wed	Thu	Fri	Sat	Sun
	1	2	<u>\$</u> 3	4	5	6				<u>*</u> 1	2	3	4
<u> </u>	8	9	1 0	<u> </u>	12	13	5	* <u></u> 6	* 7	8	9	10	11
1 4	- 15	1 16	1 7	1 18	19	20	1 2	1 3	1 4	1 5	1 16	17	18
2 1	22	23	24	■ 25	26	27	1 19	■20	* 21	22	23	24	25
* 28	2 9	■30					2 6	2 7	2 8	2 9	30		
* China	☆ China / Hong Kong Public Holiday (Market Close for Northbound & Southbound Trading)					* China	Hong Kong Publi	c Holiday (Market Cl	ose for Northbound	I & Southbound Trad	ing)		
Two-way (No	rthbound & Southbo	ound) Trading	Northbound Trad	ing Only South	bound Trading Only	ı	Two-way (No	thbound & Southb	oound) Trading	Southbound Trad	ling Only		

Source: SSE click <u>here</u> (Chinese version only), HKEx click <u>here</u>

September 2015 Significant Economic News/Data

	September 2015								
•	21/9/2015 •	HK: CPI Composite YoY	•	28/9/2015	•	CN: Industrial Profits YoY			
•	24/9/2015 •	HK: Trade Balance HK: Exports YoY HK: Imports YoY	•			HK: Money Supply M1 / M2 / M3 YoY HK: Budget Balance			

Note: CN – China, HK – Hong Kong

For More Information on Shanghai – Hong Kong Stock Connect

Visit: www.hkex.com.hk/chinaconnect

Email: <u>info@hkex.com.hk</u> Newsletter: <u>Previous Issues</u> News Release: 8 Apr 2015

Disclaimer

This newsletter is for information only and does not constitute legal or tax advice. Investors should exercise caution when dealing in securities which are eligible for trading under Shanghai-Hong Kong Stock Connect. Hong Kong Exchanges and Clearing Limited and its subsidiaries shall not be liable for any loss or damage incurred or suffered by any person arising from the use of or reliance on this newsletter.

Appendix - Exchange Participants

Astrum Capital Management Limited

BNP Paribas Securities (Asia) Limited

BOCOM International Securities Limited

Bright Smart Securities International (H.K.)

Caitong International Securities Co., Limited

Changjiang Securities Brokerage (HK) Limited

China Everbright Securities (HK) Limited

China Industrial Securities International

China Galaxy International Securities (Hong

China International Capital Corporation Hong

China Merchants Securities (HK) Co., Limited

China Investment Securities International

China Securities (International) Brokerage

CCB International Securities Limited

Celestial Securities Limited

Chief Securities Limited

Kong) Co., Limited

Brokerage Limited

Brokerage Limited

Company Limited

CLSA Limited

Limited

Chong Hing Securities Limited

Christfund Securities Limited

Cinda International Securities Limited

Citigroup Global Markets Asia Limited

CMB International Securities Limited

Core Pacific-Yamaichi Securities (H.K.) Limited

Credit Suisse Securities (Hong Kong) Limited

Daewoo Securities (Hong Kong) Limited

CNI Securities Group Limited

CSC Securities (HK) Limited

Deutsche Securities Asia Limited

East Asia Securities Company Limited

Ever-Long Securities Company Limited

Essence International Securities (Hong Kong)

CITIC Securities Brokerage (HK) Limited

CIMB Securities Limited

Kong Securities Limited

Barclays Capital Asia Limited

BOCI Securities Limited

Limited

List of Cliffia Conflect Exchange Participants					
ABCI Securities Company Limited	First Shanghai Securities Limited	Mirae Asset Wealth Management (HK) Limited			

Fulbright Securities Limited

Get Nice Securities Limited

Guangdong Securities Limited

Hang Seng Securities Limited

Hani Securities (H.K.) Limited

Limited

Limited

First Shanghai Securities Limited

First Worldsec Securities Limited

Founder Securities (Hong Kong) Limited

GF Securities (Hong Kong) Brokerage Limited

Goldman Sachs (Asia) Securities Limited

Grand Cartel Securities Company Limited

Guodu Securities (Hong Kong) Limited

Guosen Securities (HK) Brokerage Company,

Guotai Junan Securities (Hong Kong) Limited

Guoyuan Securities Brokerage (Hong Kong)

HGNH International Securities Co., Limited

Hong Kong International Securities Limited

HSBC Securities Brokers (Asia) Limited

Hui's Brothers Financial Group Limited

ICBC International Securities Limited

Interactive Brokers Hong Kong Limited

KGI Securities (Hong Kong) Limited

Luk Fook Securities (HK) Limited

Macquarie Capital Securities Limited

Masterlink Securities (Hong Kong) Corporation

Mega Securities (Hong Kong) Company Limited

Kim Eng Securities (Hong Kong) Limited

J.P. Morgan Broking (Hong Kong) Limited

I-Access Investors Limited

Jefferies Hong Kong Limited

Instinet Pacific Limited

JTI Securities Limited

HSBC Broking Securities (Hong Kong) Limited

Huatai Financial Holdings (Hong Kong) Limited

Fubon Securities (Hong Kong) Limited

Morgan Stanley Hong Kong Securities Limited

OCBC Wing Hang Shares Brokerage Co. Limited

National Resources Securities Limited

Noble Securities Company Limited

Optiver Trading Hong Kong Limited

Orient Securities (Hong Kong) Limited

Phillip Securities (Hong Kong) Limited

President Securities (Hong Kong) Limited

Po Sang Futures Limited

Prudential Brokerage Limited

Quam Securities Company Limited

Realink Financial Trade Limited

Reorient Capital Markets Limited

SG Securities (HK) Limited

Shacom Securities Limited

Sino Grade Securities Limited

SinoPac Securities (Asia) Limited

Susquehanna Hong Kong Limited

Taiping Securities (HK) Co Limited

Tung Shing Securities (Brokers) Limited

Tung Tai Securities Company Limited

UBS Securities Hong Kong Limited

UOB Kay Hian (Hong Kong) Limited

Upbest Securities Company Limited

Victory Securities Company Limited

Yue Xiu Securities Company Limited

Zhongtai International Securities Limited Total: 119 China Connect Exchange Participants

Yuanta Securities (Hong Kong) Company Limited

Wocom Securities Limited

(as of 7 Sep 2015)

YGD Securities (HK) Limited

Taifair Securities Limited

Toyo Securities Asia Limited

South China Securities Limited

Shenwan Hongyuan Securities (H.K.) Limited

Southwest Securities (HK) Brokerage Limited

Sun Hung Kai Investment Services Limited

Haitong International Securities Company Limited RHB OSK Securities Hong Kong Limited

f China Connact Exchange

Finet Securities Limited Merrill Lynch Far East Limited

Limited

www.hkex.com.hk/chinaconnect Shanghai - Hong Kong Stock Connect

The list has been published: click here

Dah Sing Securities Limited Kingston Securities Limited DBS Vickers (Hong Kong) Limited Kuentai Securities (Kam Ngan) Company Limited Win Wind Securities Limited

Emperor Securities Limited Malahon Securities Limited

Appendix - Exchange Participants

List of Trade-through Exchange Participants							
Asia-Pac Securities Limited	Hantec Group International Finance Limited	Prominence Financials Limited					
Audrey Chow Securities Limited	Hantec Securities Co. Limited	Reorient Financial Markets Limited					
BMI Securities Limited	Head & Shoulders Securities Limited	Riche Bright Securities Limited					
Boom.com Limited	Hing Wai Allied Securities Limited	Sheng Yuan Securities Limited					
Brilliant Norton Securities Company Limited	Ho Fung Shares Investment Limited	South Ocean Securities Limited					
Business Securities Limited	iSTAR International Securities Co. Limited	SPS Securities Limited					
Capitec Securities Limited	Japan Asia Securities Limited	Stockwell Securities Limited					
CES Capital International (Hong Kong) Co., Limited	Jimei Securities Limited	Success Securities Limited					
China System Securities Limited	JS Cresvale Securities International Limited	Tai Tak Securities (Asia) Limited					
China Yinsheng Securities Limited	Jun Yang Securities Company Limited	Taiwan Concord Capital Securities (Hong Kong) Limited					
Delta Asia Securities Limited	Kaiser Securities Limited	Telecom Digital Securities Limited					
Delta Wealth Securities Limited	KCG Securities Asia Limited	Treasure Securities Limited					
Formax Securities Limited	Ko's Brother Securities Company Limited	Trinity Finance Investment Limited					
FP Sino-Rich Securities & Futures Limited	Lei Shing Hong Securities Limited	VC Brokerage Limited					
Geminis Securities Limited	Lippo Securities Limited	Win Fung Securities Limited					
Genting Securities Limited	Marigold International Securities Limited	Win Wong Securities Limited					
GLS Securities Limited	Oriental Patron Securities Limited	Wing Fung Securities Limited					
Golden Fountain Securities Limited	Pacific Foundation Securities Limited	Wing Lung Securities Limited					
Grand Investment (Securities) Limited	Partners Capital Securities Limited	Wintech Securities Limited					
GT Capital Limited		Wintone Securities Limited					
GuocoCapital Limited	Ping An of China Securities (Hong Kong) Company Limited	Wo Fung Securities Company Limited					
Halcyon Securities Limited	Po Kay Securities & Shares Company Limited	Yicko Securities Limited					

Total: 66 Trade-through Exchange Participants (as of 11 Aug 2015)

The list has been published: click here