

# Bi-Weekly Investor Newsletter -Shanghai-Hong Kong Stock Connect For Northbound Investors



# 15 January Issue 30

Welcome to the bi-weekly newsletter for the Shanghai-Hong Kong Stock Connect programme. Here you can find regular updates on trading statistics of the programme, trading calendars and economic data calendars.

#### **INSIDE THIS ISSUE:**

- Market Overview
- Shanghai-Hong Kong Stock Connect Suspension of SSE Circuit Breaker New
- Northbound & Southbound Daily Trade Value
- Northbound & Southbound Aggregate Quota Usage
- Northbound Trade Value Breakdown
- Top 10 Holdings by % of Issued Shares

- Top 10 SH-HK Stock Connect Holdings by Market Value
- Northbound & Southbound Top 10 Stocks by Trade Value
- Total Market Average Daily Turnover & Velocity
- January & February 2016 Trading Calendar
- January 2016 Significant Economic News / Data
- Appendix List of China Connect / Trade-through Exchange Participants

#### Market Overview:

- From 28 Dec to 8 Jan 2016, the Northbound Average Daily Buy and Sell Trade Value was RMB2,621 million while the Southbound Average Daily Buy and Sell Trade Value was HK\$2,408 million
- As of 8 Jan 2016, the Northbound Aggregate Quota Usage was RMB120.5 billion while Southbound was RMB111.4 billion
- Circuit breaker of Shanghai Stock Exchange was triggered on 4 Jan and 7 Jan respectively

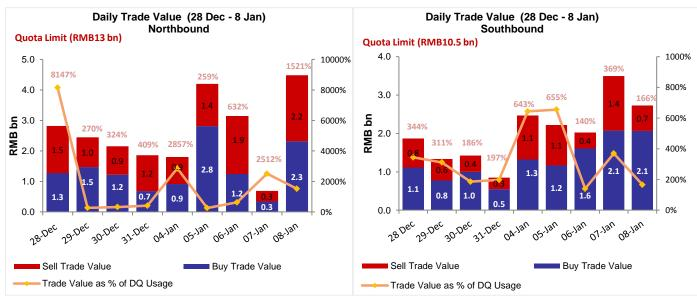
#### Shanghai-Hong Kong Stock Connect – Suspension of SSE Circuit Breaker

Reference is made to the Exchange circular (Ref: <u>CT/070/15</u>) dated 4 December 2015 regarding the introduction of circuit breaker mechanism by Shanghai Stock Exchange ("Circuit Breaker") which became effective on 1 January 2016.

Pursuant to the SSE's <u>announcement</u> (Chinese only) published on 7 January 2016, China Connect Exchange Participants are requested to note the suspension of Circuit Breaker mechanism will become effective today (8 January 2016).

To read the details, please click link

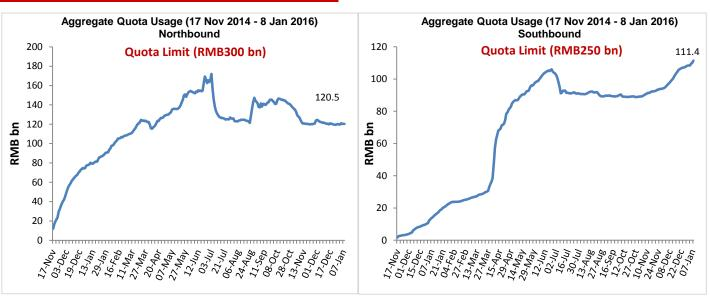
## Northbound & Southbound Daily Trade Value



Source: HKEx, as of 8 Jan 2016

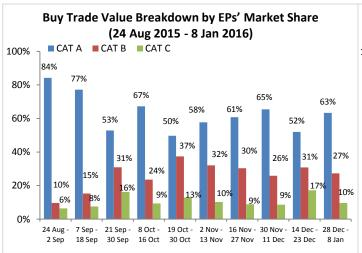
1

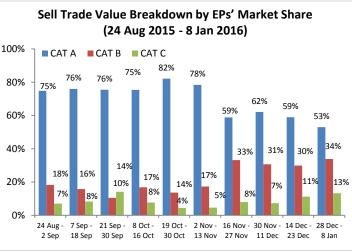
## Northbound & Southbound Aggregate Quota Usage



Source: HKEx, as of 8 Jan 2016

#### Northbound Trade Value Breakdown





Note: CAT A EPs (Position 1 to 14), CAT B EPs (Position 15 to 65) and CAT C EPs (Position >65). For details, please click <u>here</u> Source: HKEx as of 8 Jan 2016, Trade Value for 28 Dec – 8 Jan

# Top 10 Holdings by % of Issued Shares

	Top 10 SSE Holdings Through Northbound								
	Stock Code	Company Name	% of **Issued and/or Tradeable Shares	% of Total Buy & Sell Trade Value	Market Cap (US\$bn)	*PE Ratio	Dividend Yield (%)	H to A Premium / Discount	
1	600009	Shanghai International Airport	20.89	3.41	8.2	22x	1.25	N/A	
2	603288	Foshan Haitian Flavouring and Food	20.73	0.07	12.9	35x	1.51	N/A	
3	600066	Zhengzhou Yutong Bus	12.04	2.11	6.7	13x	3.33	N/A	
4	600660	FuYao Glass Industry Group	7.36	0.45	4.5	13x	5.13	0.47%	
5	600690	Qingdao Haier	6.19	N/A	9.2	14x	2.48	N/A	
6	600315	Shanghai Jahwa United	6.15	0.37	3.7	25x	1.71	N/A	
7	600519	Kweichow Moutai	5.58	5.20	39.1	16x	1.94	N/A	
8	600276	Jiangsu Hengrui Medicine	4.91	2.09	14.2	47x	0.16	N/A	
9	600900	China Yangtze Power	4.81	0.91	32.5	18x	2.93	N/A	
10	600887	Inner Mongolia Yili Industrial	4.49	2.24	13.9	22x	2.68	N/A	

	Top 10 HKEx Holdings Through Southbound									
	Stock Code	Company Name	% of **Issued and/or Tradeable Shares	% of Total Buy & Sell Trade Value	Market Cap (US\$bn)	*PE Ratio	Dividend Yield (%)	H to A Premium / Discount		
1	2880	Dalian Port (PDA)	35.75	2.89	0.5	26	1.31	-32.67%		
2	564	Zhengzhou Coal Mining Machinery	20.05	N/A	0.1	23	1.34	-65.07%		
3	1072	Dongfang Electric Corporation	19.84	0.23	0.3	9	1.63	-51.84%		
4	553	Nanjing Panda Electronics	19.50	0.07	0.2	33	1.22	-57.50%		
5	187	BJ Jingcheng Machinery Electric	19.10	0.11	0.1	68	N/A	-67.00%		
6	874	Guangzhou Baiyunshan Pharm.	16.87	0.27	0.6	17	1.78	-33.04%		
7	2899	Zijin Mining Group	16.72	1.42	1.5	15	5.02	-49.42%		
8	107	Sichuan Expressway	14.96	0.25	0.3	6	3.93	-52.93%		
9	1108	Luoyang Glass	14.30	0.09	0.1	112	N/A	-84.02%		
10	588	Beijing North Star	13.82	0.17	0.2	9	3.06	-55.24%		

\*\*For China Connect Securities, the % represents number of CCASS shareholding under the Shanghai-Hong Kong Stock Connect against the total number of issued and tradeable A shares on SSE (excluding any B shares, H shares and other non-circulating shares). For other shares, the % represents number of CCASS shareholding against the total number of shares listed on the Stock Exchange of Hong Kong ("SEHK").

Source: SSE & HKEx as of 8 Jan 2016, Trade Value for 28 Dec – 8 Jan. \*Historical P/E Ratio

# Top 10 SH-HK Stock Connect Holdings by Market Value

	Northbound (NB) Top 10 SH-HK Stock Connect Holdings								
	Stock Code	Company Name	Market Value (US\$ m)	% of *Total Market Value	Shareholding Held in NB (mil)	% of **Issued and/or Tradeable Shares	H to A Premium / Discount		
1	600519	Kweichow Moutai	2,150	12.42	70	5.58	N/A		
2	600009	Shanghai International Airport	960	5.55	228	20.89	N/A		
3	600900	China Yangtze Power	910	5.26	469	4.81	N/A		
4	601318	Ping An Insurance	897	5.18	176	1.63	-3.05%		
5	600066	Zhenzhou Yutong Bus	689	3.98	229	12.04	N/A		
6	600276	Jiangsu Hengrui Medicine	684	3.95	96	4.91	N/A		
7	600887	Inner Mongolia Yili Industrial	604	3.49	270	4.49	N/A		
8	600690	Qingdao Haier	507	2.93	341	6.19	N/A		
9	600036	China Merchants Bank	467	2.70	185	0.90	-16.55%		
10	600104	SAIC Motor Corporation	382	2.21	130	1.18	N/A		

Southbound (SB) Top 10 SH-HK Stock Connect Holdings

	-						
	Stock Code	Company Name	Market Value (US\$ m)	% of *Total Market Value	Shareholding Held in SB (mil)	% of **Issued and/or Tradeable Shares	H to A Premium / Discount
1	5	HSBC Holdings	570	4.05	77	0.39	N/A
2	1398	ICBC	400	2.84	714	0.82	-18.19%
3	566	Hanergy Thin Film Power	332	2.36	659	1.58	N/A
4	998	CITIC Bank	321	2.28	532	3.58	-37.55%
5	1988	China Minsheng Banking	294	2.09	319	4.60	-31.03%
6	700	Tencent Holdings	279	1.98	15	0.16	N/A
7	3988	Bank of China	269	1.91	648	0.77	-25.38%
8	2899	Zijin Mining	251	1.78	965	16.72	-49.42%
9	1378	China Hongqiao	233	1.65	419	6.58	N/A
10	656	Fosun International	228	1.62	164	1.91	N/A

Source: SSE & HKEx as of 8 Jan 2016, Trade Value for 28 Dec – 8 Jan

\*Total Market Value is the mark-to-market value of all Northbound / Southbound holdings under SH-HK Stock Connect Programme

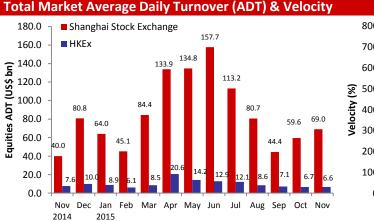
\*\*For China Connect Securities, the % represents number of CCASS shareholding under the Shanghai-Hong Kong Stock Connect against the total number of issued and tradeable A shares on SSE (excluding any B shares, H shares and other non-circulating shares). For other shares, the % represents number of CCASS shareholding against the total number of shares listed on the Stock Exchange of Hong Kong ("SEHK").

# Northbound & Southbound Top 10 Stocks by Trade Value

Top 10 A shares by Total Buy & Sell Trade Value in Northbound								
Stock Name / Stock Code	Average Trade Size (US\$)	Buy Trade Value (US\$ m)	Sell Trade Value (US\$ m)	Total Trade Value (US\$ m)	% of Total Trade Value	Market Cap (US\$ bn)	*P/E Ratio	Dividend Yield (%)
1. Ping An Insurance (SH. 601318)	8,412	76	135	210	5.86	56	11x	1.27
2. Kweichow Moutai (SH. 600519)	10,206	90	97	186	5.20	39	16x	1.94
3. Shanghai Int'l Airport (SH. 600009)	4,196	48	75	122	3.41	8	22x	1.25
4. CITIC Securities (SH. 600030)	5,050	43	50	93	2.58	25	9x	1.67
5. Yonghhui Superstores (SH. 601933)	5,846	21	64	85	2.37	6	35x	1.32
6. Inner Mongolia Yili (SH. 600887)	4,916	61	20	80	2.24	14	22x	2.68
7. Zhengzhou Yutong Bus (SH. 600066)	2,952	38	38	76	2.11	7	13x	3.33
8. Jiangsu Hengrui Medic. (SH. 600276)	5,436	59	16	75	2.09	14	47x	0.16
9. Industrial Bank (SH. 601166)	8,009	25	26	51	1.41	48	6x	3.47
10. China Minsheng Bank (SH. 600016)	5,252	27	22	49	1.36	39	6x	2.13

Top 10 HK Stocks by Total Buy & Sell Trade Value in Southbound								
Stock Name / Stock Code	Average Trade Size (US\$)	Buy Trade Value (US\$ m)	Sell Trade Value (US\$ m)		% of Total Trade Value	Market Cap (US\$ bn)	*P/E Ratio	Dividend Yield (%)
1. Bank of China (HK. 3988)	24,592	67	14	81	2.89	35	4x	7.37
2. Dalian Port (PDA) (HK. 2880)	10,451	66	15	81	2.89	1	26x	1.31
3. HKEx (HK. 388)	18,996	6	73	79	2.83	29	42x	2.80
4. Tencent Holdings (HK. 700)	20,962	46	24	70	2.51	173	45x	0.25
5. China CITIC Bank (HK. 998)	9,047	49	20	69	2.48	9	4x	N/A
6. Ping An Insurance (HK. 2318)	37,227	43	19	63	2.24	36	12x	1.41
7. HSBC holdings (HK. 5)	32,665	58	4	62	2.23	146	11x	6.75
8. Evergrande Real Estate (HK. 3333)	9,535	23	35	59	2.10	11	6x	8.93
9. China Cinda Asset Mgt (HK. 1359)	10,815	32	26	57	2.06	4	6x	4.79
10. China Hongqiao (HK. 1378)	7,733	35	21	56	2.01	4	4x	6.50

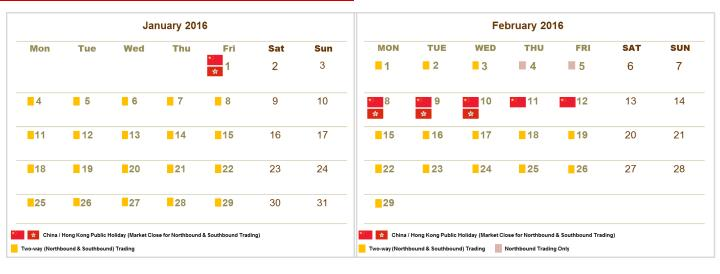
Source: SSE & HKEx as of 8 Jan 2016, Trade Value for 28 Dec – 8 Jan \*Historical P/E Ratio





Source: WFE & HKEx as of 30 November 2015, ADT and Velocity figures of HKEx include ETF products but excludes warrants

## January & February 2016 Trading Calendar



Source: SSE click <u>here</u> (Chinese version only), HKEx click <u>here</u>

# January 2016 Significant Economic News/Data

January 2016							
• 19/01/2016 • CN: GDP YTD YoY	27/01/2016      CN: Industrial Profits YoY						
21/01/2016 • HK: CPI Composite YoY	<ul> <li>29/01/2016</li> <li>HK: Money Supply M1/M2/M3 YoY</li> <li>HK: Budget Balance HKD</li> </ul>						
<ul> <li>26/01/2016</li> <li>HK: Exports YoY</li> <li>HK: Imports YoY</li> <li>HK: Trade Balance</li> </ul>							

Note: CN – China, HK – Hong Kong

For More Information on Shanghai – Hong Kong Stock Connect Visit: www.hkex.com.hk/chinaconnect Email: info@hkex.com.hk Newsletter: Previous Issues News Release: 17 Nov 2015

## Disclaimer

This newsletter is for information only and does not constitute legal or tax advice. Investors should exercise caution when dealing in securities which are eligible for trading under Shanghai-Hong Kong Stock Connect. Hong Kong Exchanges and Clearing Limited and its subsidiaries shall not be liable for any loss or damage incurred or suffered by any person arising from the use of or reliance on this newsletter.

# **Appendix - Exchange Participants**

	List of China Connect Exchange Participan	ts
ABCI Securities Company Limited	Emperor Securities Limited	Merrill Lynch Far East Limited
Astrum Capital Management Limited	Essence International Securities (Hong Kong) Limited	Mirae Asset Wealth Management (HK) Limited
Barclays Capital Asia Limited	Ever-Long Securities Company Limited	Morgan Stanley Hong Kong Securities Limited
BNP Paribas Securities (Asia) Limited	Finet Securities Limited	National Resources Securities Limited
BOCI Securities Limited	First Shanghai Securities Limited	Noble Securities Company Limited
BOCOM International Securities Limited	First Worldsec Securities Limited	OCBC Wing Hang Shares Brokerage Co. Limited
Bright Smart Securities International (H.K.) Limited	Founder Securities (Hong Kong) Limited	Orient Securities (Hong Kong) Limited
Caitong International Securities Co., Limited	Fubon Securities (Hong Kong) Limited	Phillip Securities (Hong Kong) Limited
Cathay Securities (Hong Kong) Limited	Fulbright Securities Limited	Po Sang Futures Limited
CCB International Securities Limited	Get Nice Securities Limited	President Securities (Hong Kong) Limited
Celestial Securities Limited	GF Securities (Hong Kong) Brokerage Limited	Prudential Brokerage Limited
Changjiang Securities Brokerage (HK) Limited	Goldman Sachs (Asia) Securities Limited	Quam Securities Company Limited
Chief Securities Limited	Grand Cartel Securities Company Limited	Realink Financial Trade Limited
China Everbright Securities (HK) Limited	Guodu Securities (Hong Kong) Limited	Reorient Capital Markets Limited
China Galaxy International Securities (Hong Kong) Co., Limited	Guosen Securities (HK) Brokerage Company, Limited	RHB Securities Hong Kong Limited
China Industrial Securities International Brokerage Limited	Guotai Junan Securities (Hong Kong) Limited	Sanford C. Bernstein (Hong Kong) Limited
China International Capital Corporation Hong Kong Securities Limited	Guoyuan Securities Brokerage (Hong Kong) Limited	SG Securities (HK) Limited
China Investment Securities International Brokerage Limited	Haitong International Securities Company Limited	Shacom Securities Limited
China Merchants Securities (HK) Co., Limited	Hang Seng Securities Limited	Shenwan Hongyuan Securities (H.K.) Limited
China Securities (International) Brokerage Company Limited	Hani Securities (H.K.) Limited	Sino Grade Securities Limited
Chong Hing Securities Limited	HGNH International Securities Co., Limited	Sinolink Securities (Hong Kong) Company Limited
Chow Sang Sang Securities Limited	Hong Kong International Securities Limited	SinoPac Securities (Asia) Limited
Christfund Securities Limited	HSBC Broking Securities (Hong Kong) Limited	South China Securities Limited
CIMB Securities Limited	HSBC Securities Brokers (Asia) Limited	Southwest Securities (HK) Brokerage Limited
Cinda International Securities Limited	Huatai Financial Holdings (Hong Kong) Limited	Sun Hung Kai Investment Services Limited
Citadel Securities (Hong Kong) Limited	I-Access Investors Limited	Susquehanna Hong Kong Limited
CITIC Securities Brokerage (HK) Limited	ICBC International Securities Limited	Taifair Securities Limited
Citigroup Global Markets Asia Limited	Instinet Pacific Limited	Taiping Securities (HK) Co Limited
CLSA Limited	Interactive Brokers Hong Kong Limited	Toyo Securities Asia Limited
CM Securities (Hongkong) Company Limited	J.P. Morgan Broking (Hong Kong) Limited	Tung Shing Securities (Brokers) Limited
CMB International Securities Limited	Jefferies Hong Kong Limited	Tung Tai Securities Company Limited
CNI Securities Group Limited	JTI Securities Limited	UBS Securities Hong Kong Limited
Core Pacific-Yamaichi Securities (H.K.) Limited	KGI Securities (Hong Kong) Limited	UOB Kay Hian (Hong Kong) Limited
Credit Suisse Securities (Hong Kong) Limited	Kim Eng Securities (Hong Kong) Limited	Upbest Securities Company Limited
Crosby Securities Limited	Kingston Securities Limited	Victory Securities Company Limited
CSC Securities (HK) Limited	Kuentai Securities (Kam Ngan) Company Limited	Well Link Securities Limited
Daewoo Securities (Hong Kong) Limited	Luk Fook Securities (HK) Limited	Win Wind Securities Limited
Dah Sing Securities Limited	Macquarie Capital Limited	Wocom Securities Limited
DBS Vickers (Hong Kong) Limited	Malahon Securities Limited	Yuanta Securities (Hong Kong) Company Limited
Deutsche Securities Asia Limited	Masterlink Securities (Hong Kong) Corporation Limited	Yue Xiu Securities Company Limited
East Asia Securities Company Limited	Mega Securities (Hong Kong) Company Limited	Zhongtai International Securities Limited
Total: 123 China Connect Exchange Participants (as of 8 Jan 2016) The list has been published: click <u>here</u>		

# **Appendix - Exchange Participants**

List of Trade-through Exchange Particina								
List of Trade-through Exchange Participants								
Hantec Group International Finance Limited	Reorient Financial Markets Limited							
Hantec Securities Co. Limited	Riche Bright Securities Limited							
Head & Shoulders Securities Limited	Sheng Yuan Securities Limited							
Hing Wai Allied Securities Limited	South Ocean Securities Limited							
Ho Fung Shares Investment Limited	SPS Securities Limited							
iSTAR International Securities Co. Limited	Stockwell Securities Limited							
Japan Asia Securities Limited	Success Securities Limited							
Jimei Securities Limited	Sun International Securities Limited							
JS Cresvale Securities International Limited	Tai Tak Securities (Asia) Limited							
Jun Yang Securities Company Limited	Taiwan Concord Capital Securities (Hong Kong) Limited							
Kaiser Securities Limited	Telecom Digital Securities Limited							
KCG Securities Asia Limited	Treasure Securities Limited							
Ko's Brother Securities Company Limited	Trinity Finance Investment Limited							
Lei Shing Hong Securities Limited	VC Brokerage Limited							
Lippo Securities Limited	Win Fung Securities Limited							
Marigold International Securities Limited	Win Wong Securities Limited							
Oriental Patron Securities Limited	Wing Fung Securities Limited							
Pacific Foundation Securities Limited	Wing Lung Securities Limited							
Partners Capital Securities Limited	Wintech Securities Limited							
PC Securities Limited	Wintone Securities Limited							
Ping An of China Securities (Hong Kong) Company Limited	Wo Fung Securities Company Limited							
Po Kay Securities & Shares Company Limited	Yicko Securities Limited							
Prominence Financials Limited	Total: 68 Trade-through Exchange Participants (as of 17 Dec 2015)							
	Hantec Group International Finance Limited         Hantec Securities Co. Limited         Head & Shoulders Securities Limited         Hing Wai Allied Securities Limited         Ho Fung Shares Investment Limited         iSTAR International Securities Co. Limited         Japan Asia Securities Limited         Jimei Securities Limited         Jun Yang Securities International Limited         KcG Securities Limited         Ko's Brother Securities Company Limited         Lei Shing Hong Securities Limited         Marigold International Securities Limited         Pacific Foundation Securities Limited         Pacific Foundation Securities Limited         Partners Capital Securities Limited         Ping An of China Securities (Hong Kong) Company Limited         Ping An of China Securities (Hong Kong) Limited							

The list has been published: click here