

# **Bi-Weekly Investor Newsletter -Shanghai-Hong Kong Stock Connect**



For Northbound Investors

**27 February 2015** Issue 7

Welcome to the bi-weekly newsletter for the Shanghai-Hong Kong Stock Connect programme. Here you can find regular updates on trading statistics of the programme, trading calendars and economic data calendars.

#### INSIDE THIS ISSUE:

- Market Overview
- SH-HK Stock Connect Short Selling Programme New
- Northbound & Southbound Daily Trade Value
- Northbound & Southbound Aggregate Quota Usage
- Northbound Trade Value Breakdown New
- Northbound & Southbound Top 10 Stocks by Trade Value New
- Top 10 A+H Shares by A+H Market Capitalisation

- Top 10 Holdings by % of Issued Shares New
- Top 10 SH-HK Stock Connect Holdings by Market Value New
- Total Market Average Daily Turnover & Velocity
- March & April 2015 Trading Calendar
- March 2015 Significant Economic News/Data
- Appendix List of China Connect / Trade-through Exchange **Participants**

#### **Market Overview:**

- SH-HK Stock Connect Short Selling Program to be launched on 2 March 2015
- From 9 to 17 February, the Northbound Average Daily Buy and Sell Trade Value was RMB3,900 million. From 9 to 13 February, Southbound was HK\$643 million
- As of 17 February 2015, the Northbound Aggregate Quota Usage was RMB105.7 billion. As of 13 February 2015, Southbound was RMB24.4 billion

#### **SH-HK Stock Connect Short Selling Programme**

#### New

# **Covered Short Selling**

- Circular Short Selling of China Connect Securities Through SH-HK Stock Connect was posted on 26 Feb 2015
- Eligible list of stocks for short selling (The List)
- Short Selling orders in (1) board lot size of 100 shares or its multiples and (2) flagging when inputting orders
- Price restrictions apply
- Restrictions on quantity to be short sold: 1% on a daily basis; 5% for a rolling period of 10 trading days ( see Note 1 below)
- Suspension threshold: Suspend once stock lending balance in SSE reaches 25% of an A share's listed and tradable shares, and resume when it drops below 20%
- Pre-trade checking still applies on all short selling orders securities must be available in either's EP's a/c
- Reporting requirement

#### **Up Tick Rule will Apply**

Short selling order price cannot be lower than the most recent execution price for the China Connect Security and in the absence of the most recent execution price, the previous closing price

#### **Trading Session Allowable for Short Selling**

- Call Auction Session and
- **Continuous Auction Sessions**

# **CCEP Reporting Requirements**

- Outstanding short position weekly report
- Large Open Short Position (client level)

#### Short Selling related Information to be published on HKEx's website (Link)

	Information Display	Proposed update time/frequency
a)	Maximum number of shares available for short selling	Before market open
b)	Remaining balance available for short selling	Every 15 mins
c)	Short selling turnover (in shares and in value) for each stock	After the close of morning session and market close
d)	Respective daily and 10-day cumulative short selling %	After market close

Note 1: The 1% daily limit is based on the total number of shares held in CCASS by all investors through the China Connect as at the commencement of the CSC trading day.

#### FAQ for SH-HK Stock Connect Short Selling Programme

1. What should an investor be aware of when engaging in Short Selling of A shares?

("FAQ for Investors" Q. 26.6, page 18)

2. If brokers do not intend to participate in short selling of China Connect Securities, will the launch of short selling regime affect them?

("FAQ for Market Participants" Q.1.21.6, page 16)

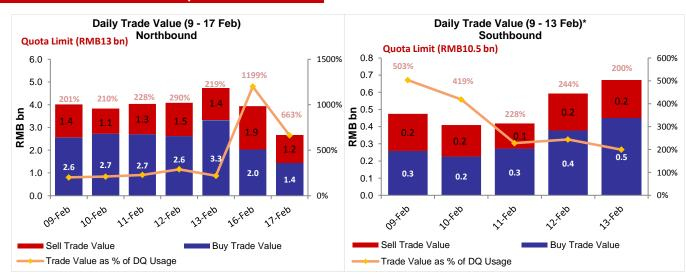
After borrowing the shares for Short Selling, the investor should inform his broker that the sale is a short sale. In addition, investor should be mindful that if he has borrowed shares for Short Selling and has not yet returned the borrowed shares to the Stock Lender, even when he wants to place a long sale order, the long sale order may be subject to the tick rule and he may need to comply with this requirement when placing the long sale order to his broker. Please see also the <u>circular</u> issued to broker for information.

Brokers who do not intend to participate in Short Selling of China Connect Securities need to be mindful of the following:

Details, please refer to "FAQ for Market Participants" page 16

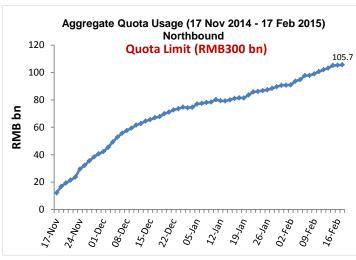
For more details, please refer to "<u>FAQ for Investors</u>" and "<u>FAQ for Market Participants</u>"

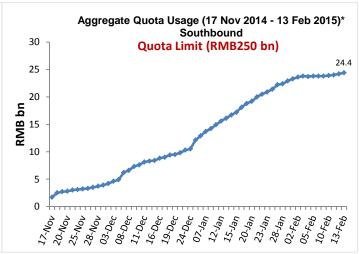
#### Northbound & Southbound Daily Trade Value



\*No Southbound trading on 16 – 17 Feb 2015 Source: HKEx, as of 17 Feb 2015

#### **Northbound & Southbound Aggregate Quota Usage**



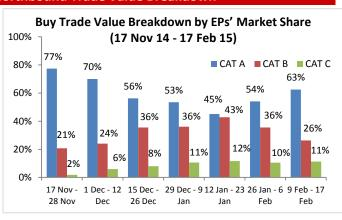


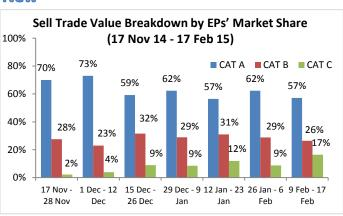
\*No Southbound trading on 16 – 17 Feb 2015

Source: HKEx, as of 17 Feb 2015

#### **Northbound Trade Value Breakdown**

### New





Note: CAT A EPs (Position 1 to 14), CAT B EPs (Position 15 to 65) and CAT C EPs (Position >65). For details, please click here Source: HKEx as of 17 Feb 2015, Trade Value for 9 - 17 Feb

### Northbound & Southbound Top 10 S



Stocks by Trade value	IAGAA	Ĺ
10 A shares by Total Buy & Sell Trade Valu	e in Northbo	und

	Top 10 A shares by Total Buy & Sell Trade Value in Northbound										
Stock Name / Stock Code	Average Trade Size (US\$)	Buy Trade Value (US\$ m)	Sell Trade Value (US\$ m)		% of Total Trade Value	Market Cap (US\$ bn)	*P/E Ratio	Dividend Yield (%)			
1. Ping An Insurance (SH. 601318)	13,198	158	95	253	5.81	61	15x	0.99			
2. Daqin Railway (SH. 601006)	5,018	176	73	249	5.70	25	11x	4.08			
3. Yili Industrial Group (SH. 600887)	6,447	206	15	222	5.08	14	21x	1.89			
4. Kweichow Moutai (SH. 600519)	8,526	111	80	192	4.40	33	14x	2.18			
5. CITIC Securities (SH. 600030)	7,559	87	80	167	3.83	46	40x	0.51			
6. Haitong Securities (SH. 600837)	8,044	96	53	149	3.41	28	39x	0.55			
7. ICBC (SH. 601398)	8,781	96	41	136	3.12	194	6x	5.83			
8. SAIC Motor Corp (SH. 600104)	3,448	102	20	121	2.78	42	10x	5.09			
9. Sanan Optoelectronics (SH. 600703)	76,557	72	47	120	2.74	7	30x	0.78			
10. China Merchants Bank (SH. 600036)	6,414	64	33	97	2.23	48	6x	4.27			

(SH. 600036)								
	Тор	10 HK Stocks by To	otal Buy & Sell Tra	ide Value in Sout	hbound			
Stock Name / Stock Code	Average Trade Size (US\$)	Buy Trade Value (US\$ m)	Sell Trade Value (US\$ m)	Total Trade Value (US\$ m)		Market Cap (US\$ bn)	*P/E Ratio	Dividend Yield (%)
1. Hanergy Thin Film (HK. 566)	12,961	41	9	51	12.27	23	47x	0.35
2. Great Wall Motor (HK. 2333)	20,625	23	0	24	5.69	7	15x	2.09
3. Kaisa Group (HK. 1638)	6,668	10	7	17	4.20	1	2x	9.26
4. Evergrande (HK. 3333)	8,414	2	12	14	3.44	6	3x	16.66
5. COGOG (HK. 81)	8,286	7	2	9	2.11	1	3x	2.56
6. China Hongqiao (HK. 1378)	3,849	8	0	8	1.97	4	4x	5.16
7. Haitong Securities (HK. 6837)	8,125	4	4	8	1.90	4	35x	0.83
8. China Oilfield (HK. 2883)	9,431	5	3	8	1.89	3	7x	4.38
9. PetroChina	21,733	1	7	8	1.88	24	10x	4.55

Source: SSE & HKEx as of 17 Feb 2015, Trade Value for 9 Feb – 17 Feb. \*Historical P/E Ratio

5,439

10. China Molybdenum

(HK. 857)

(HK. 3993)

7

1.75

1

16x

3.67

38

3308

3

4

First Tractor Co Ltd.

Golden Eagle Retail Group Ltd.

Top 10 A+H Shares by A+H Market Capitalisation												
Top 10 A+H Shares by A+H Market Capitalisation												
Stock Name	A + H Market	Northbou Val		Southbou Val	ınd Trade lue	A Share Market Cap	SSE Market	H to A				
(A+H Share)	Cap (US\$ bn)	Buy (US\$ m)	Sell (US\$ m)	Buy (US\$ m)	Sell (US\$ m)	(US\$ bn)	Cap Rank	Premium / Discount				
1. PetroChina	311	5.61	4.83	1.14	6.66	287	1	-34.65%				
2. ICBC	257	95.60	40.68	0.06	0.81	194	2	2.00%				
3. China Construction Bank	208	16.01	7.28	0.90	3.21	9	74	-7.28%				
4. Bank of China	182	75.94	15.48	3.35	1.73	134	4	-13.28%				
5. Agricultural Bank of China	171	39.40	11.89	0.85	1.07	156	3	-6.71%				
6. China Life Insurance	159	47.08	40.26	0.84	0.64	128	5	-31.90%				
7. China Petroleum & Chemical Crop	111	51.30	6.42	3.75	2.51	90	6	-10.75%				
8. Ping An Insurance	102	158.29	95.19	1.52	1.14	61	7	-1.87%				
9. Bank of Communications	68	13.10	9.33	1.79	0.67	38	15	-12.76%				
10. China Merchants Bank	58	64.48	32.97	0.27	0.61	48	9	-0.72%				
Source: SSE & HKEx as of 17 Feb 2015, Trade Valu	ue for 9 Feb – 17	<sup>7</sup> Feb										

10.	China Mer	chants Bank	64.48	32.97	0.27	0.61	48	9	-0.72%	
Sour	Source: SSE & HKEx as of 17 Feb 2015, Trade Value for 9 Feb – 17 Feb									
Top 10 Holdings by % of Issued Shares										
	Top 10 SSE Holdings Through Northbound									
						% of Total Bu Sell Trade Va		et Cap *PE \$bn) Ratio	Dividend Yield (%)	H to A Premium / Discount
1	600009	Shanghai International A	irport	16.	02	1.56	6	.7 21x	1.38	N/A
_					_					

	4			1				
1	600009	Shanghai International Airport	16.02	1.56	6.7	21x	1.38	N/A
2	603288	Foshan Haitian Flavouring and Food	14.81	0.59	11.6	43x	0.52	N/A
3	600066	Zhengzhou Yutong Bus	7.98	1.12	6.7	18x	1.77	N/A
4	600690	Qingdao Haier	7.37	1.65	10.0	12x	2.24	N/A
5	600887	Inner Mongolia Yili Industrial Group	5.03	5.08	13.9	21x	1.89	N/A
6	600660	FuYao Glass Industry Group Co	4.96	1.04	4.7	9x	3.42	N/A
7	601006	Daqin Railway	4.71	5.70	25.0	11x	4.08	N/A
8	601888	China Internationnal Travel Service	4.60	1.53	7.8	36x	0.80	N/A
9	600312	Henan Pinggao Electric Co.,Ltd.	3.80	0.09	3.3	30x	0.27	N/A
10	600315	Shanghai Jahwa United	3.58	0.09	4.1	29x	1.33	N/A

3	600066	Zhengzhou Yutong Bus	7.98	1.12	6.7	18x	1.77	N/A			
4	600690	Qingdao Haier	7.37	1.65	10.0	12x	2.24	N/A			
5	600887	Inner Mongolia Yili Industrial Group	5.03	5.08	13.9	21x	1.89	N/A			
6	600660	FuYao Glass Industry Group Co	4.96	1.04	4.7	9x	3.42	N/A			
7	601006	Daqin Railway	4.71	5.70	25.0	11x	4.08	N/A			
8	601888	China Internationnal Travel Service	4.60	1.53	7.8	36x	0.80	N/A			
9	600312	Henan Pinggao Electric Co.,Ltd.	3.80	0.09	3.3	30x	0.27	N/A			
10	600315	Shanghai Jahwa United	3.58	0.09	4.1	29x	1.33	N/A			
	Top 10 HKEx Holdings Through Southbound										
	Stock Code	Company Name	% of **Issued and/or Tradeable Shares	% of Total Buy & Sell Trade Value	Market Cap (US\$bn)	*PE Ratio	Dividend Yield (%)	H to A Premium / Discount			

6	600660	FuYao Glass Industry Group Co	4.96	1.04	4.7	9x	3.42	N/A
7	601006	Daqin Railway	4.71	5.70	25.0	11x	4.08	N/A
8	601888	China Internationnal Travel Service	4.60	1.53	7.8	36x	0.80	N/A
9	600312	Henan Pinggao Electric Co.,Ltd.	3.80	0.09	3.3	30x	0.27	N/A
10	600315	Shanghai Jahwa United	3.58	0.09	4.1	29x	1.33	N/A
			Гор 10 HKEx Holdings Th	rough Southbound	d .			
	Stock							
	Code	Company Name	% of **Issued and/or Tradeable Shares	% of Total Buy & Sell Trade Value	Market Cap (US\$bn)	*PE Ratio	Dividend Yield (%)	H to A Premium / Discount
1		Company Name  Shenji Group Kunming Machine						
1 2	Code		Tradeable Shares	Sell Trade Value	(US\$bn)	Ratio	Yield (%)	/ Discount

0.36

0.72

0.3

2.2

19x

11x

1.40

3.93

6.66

6.52

-66.03%

N/A

-76.65% 1108 Luoyang Glass Co. Ltd. 6.20 0.50 0.1 5 1072 Dongfang Electric Corporation Ltd. 5.85 0.44 0.7 11x 1.43 -33.37% 6 7 2880 Dalian Port (PDA) Co. Ltd. 5.44 0.33 0.4 13x 2.91 -59.22% 8 2899 Zijin Mining Group Co., Ltd. 5.37 0.46 1.7 19x 4.43 -47.56% **Zhengzhou Coal Mining Machinery** -50.59% 9 564 5.17 0.09 0.1 7x 4.43 3993 China Molybdenum Co., Ltd. 8.0 16x 3.67 -65.93% 10 5.02 1.75 Source: SSE & HKEx, as of 17 Feb 2015, Trade Value for 9 – 17 Feb. \*Historical P/E Ratio \*\*For China Connect Securities, the % represents number of CCASS shareholding under the Shanghai-Hong Kong Stock Connect against the total number of issued and tradeable A shares on SSE (excluding any B shares, H shares and other non-circulating shares). For other shares, the % represents number of CCASS shareholding against the total number of shares listed on

the Stock Exchange of Hong Kong ("SEHK"). Shanghai - Hong Kong Stock Connect hkex.com.hk/chinaconnect



118

1.20

-24.84%

#### Northbound (NB) Top 10 SH-HK Stock Connect Holdings Market Value (US\$ m) % of \*Total Market Value % of \*\*Issued and/or Tradeable Shares Shareholding Held in NB (mil) Stock **H to A Premium Company Name Discount** Code 10.28 3.03 -1.87% 1 601318 Ping An Insurance 1,833 164 2 601006 Daqin Railway 1,169 6.55 700 4.71 N/A 3.38 3 600519 Kweichow moutai Co.,Ltd. 1,113 6.24 39 N/A 600104 **SAIC Motor Corporation Limited** 1,074 6.02 287 2.61 N/A 5.03 N/A 5 600887 Inner Mongolia Yili Industrial Group 678 3.80 151 6 600690 Qingdao Haier 657 3.68 202 7.37 N/A -0.72% 7 600036 China Merchants Bank 643 3.60 280 1.36 N/A 8 600009 Shanghai International Airport 603 3.38 175 16.02 9 601398 **ICBC** 570 3.20 802 0.30 2.00%

3.06

546

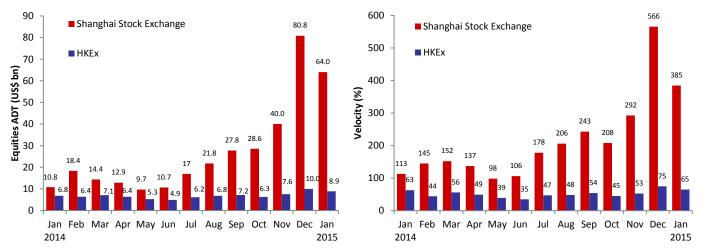
	Southbound (SB) Top 10 SH-HK Stock Connect Holdings													
	Stock Code	Company Name	Market Value (US\$ m)	% of *Total Market Value	Shareholding Held in SB (mil)	% of **Issued and/or Tradeable Shares	H to A Premium / Discount							
1	566	Hanergy Thin Film Power Group Ltd.	270	6.79	483	1.16	N/A							
2	1988	China Minsheng Banking Corp., Ltd.	186	4.69	160	2.30	-20.94%							
3	6837	Haitong Securities Co., Ltd.	141	3.54	60	4.01	-32.14%							
4	3308	Golden Eagle Retail Group Ltd.	140	3.52	116	6.52	N/A							
5	998	China CITIC Bank Corporation Ltd.	106	2.65	141	0.95	-30.60%							
6	2883	China Oilfield Services Ltd.	101	2.53	63	3.49	-46.82%							
7	2899	Zijin Mining Group Co., Ltd.	92	2.31	313	5.37	-47.56%							
8	3323	China National Building Material Co.	91	2.28	94	3.25	N/A							
9	3333	Evergrande Real Estate Group Ltd.	79	1.98	188	1.29	N/A							
10	2727	Shanghai Electric Group Co. Ltd.	78	1.95	136	4.57	-63.18%							

Source: SSE & HKEx as of 17 Feb 2015

600030

**CITIC Securities** 

#### Total Market Average Daily Turnover (ADT) & Velocity



Source: WFE & HKEx as of 31 Jan 2015, ADT and Velocity figures of HKEx include ETF products but excludes warrants

<sup>\*</sup>Total Market Value is the mark-to-market value (as of 17 Feb 2015) of all Northbound holdings under SH-HK Stock Connect Programme

<sup>\*</sup>Total Market Value is the mark-to-market value (as of 18 Feb 2015) of all Southbound holdings under SH-HK Stock Connect Programme.

<sup>\*\*</sup> For China Connect Securities, the % represents number of CCASS shareholding under the Shanghai-Hong Kong Stock Connect against the total number of issued and tradeable A shares on SSE (excluding any B shares, H shares and other non-circulating shares). For other shares, the % represents number of CCASS shareholding against the total number of shares listed on the Stock Exchange of Hong Kong ("SEHK").

### March & April 2015 Trading Calendar

		IV	larch 2015						Į.	April 2015			
Mon	Tue	Wed	Thu	Fri	Sat	Sun	Mon	Tue	Wed	Thu	Fri	Sat	Sun
						1			<u> </u>	<b>2</b>	<b>*</b> 3	4	5
2	<b>3</b>	<u>     4                               </u>	_ 5	<u>    6                                </u>	7	8	* 6	<b>*</b> 7	8	<u> </u>	<b>1</b> 0	11	12
9	<u> </u>	<u> </u>	<u>1</u> 12	<u> </u>	14	15	13	<u>1</u> 14	<b>1</b> 15	<u> </u>	<b>1</b> 7	18	19
<u> </u> 16	<u> </u>	<u> </u> 18	<u> </u>	<b>2</b> 0	21	22		21	22	23	24	25	26
23	24	25	26	27	28	29							
							27	28	29	30			
30	<mark>=</mark> 31												
							* China	Hong Kong Public	Holiday (Market Clo	se for Northboun	d & Southbound Trad	ing)	

Source: SSE click <u>here</u> (Chinese version only), HKEx click <u>here</u>

# March 2015 Significant Economic News/Data

Marci	n 2015
2/3/2015	<ul><li>10/3/2015</li><li>CN: Money Supply M0/M1/M2 YoY</li><li>CN: New Yuan Loans CNY</li></ul>
3/3/2015	<ul> <li>11/3/2015</li> <li>CN: Retail Sales YTD YoY</li> <li>CN: Industrial Production YTD YoY</li> </ul>
6/3/2015	13/3/2015
<ul><li>8/3/2015</li><li>CN: Trade Balance</li><li>CN: Exports YoY</li><li>CN: Imports YoY</li></ul>	• 14/3/2015 • CN: Foreign Direct Investment YoY

Note: CN – China, HK – Hong Kong

For More Information on Shanghai – Hong Kong Stock Connect

Visit: www.hkex.com.hk/chinaconnect

Email: info@hkex.com.hk
Newsletter: Previous Issues
News Release: 6 Jan 2015

#### Disclaimer

This newsletter is for information only and does not constitute legal or tax advice. Investors should exercise caution when dealing in securities which are eligible for trading under Shanghai-Hong Kong Stock Connect. Hong Kong Exchanges and Clearing Limited and its subsidiaries shall not be liable for any loss or damage incurred or suffered by any person arising from the use of or reliance on this newsletter.

#### **Appendix - Exchange Participants**

**ABCI Securities Company Limited** 

BNP Paribas Securities (Asia) Limited

**BOCOM International Securities Limited** 

**CCB International Securities Limited** 

Celestial Securities Limited

Chief Securities Limited

Securities Limited

Chong Hing Securities Limited

**Christfund Securities Limited** 

CITIC Securities Brokerage (HK) Limited

Citigroup Global Markets Asia Limited

CMB International Securities Limited

Credit Suisse Securities (Hong Kong) Limited

Essence International Securities (Hong Kong) Limited

Total: 108 China Connect Exchange Participants (as of 26 February 2015)

**CNI Securities Group Limited** 

CSC Securities (HK) Limited

Dah Sing Securities Limited

**Emperor Securities Limited** 

DBS Vickers (Hong Kong) Limited

**Deutsche Securities Asia Limited** 

**Ever-Long Securities Company Limited** 

Fubon Securities (Hong Kong) Limited

The list has been published: click here
Shanghai - Hong Kong Stock Connect

First Shanghai Securities Limited

First Worldsec Securities Limited

CIMB Securities Limited

**CLSA Limited** 

Limited

Bright Smart Securities International (H.K.) Limited

Changjiang Securities Brokerage (HK) Limited

China Galaxy International Securities (Hong Kong) Co.,

China International Capital Corporation Hong Kong

China Securities (International) Brokerage Company

China Merchants Securities (HK) Co., Limited

China Everbright Securities (HK) Limited

**BOCI Securities Limited** 

# List of China Connect Exchange Participants

**Fulbright Securities Limited** 

Limited

Astrum Capital Management Limited	GF Securities (Hong Kong) Brokerage Limited	OCBC Wing Hang Shares Brokerage Co. Limited
Bali Securities Co. Limited	Goldman Sachs (Asia) Securities Limited	Optiver Trading Hong Kong Limited
Barclays Capital Asia Limited	Guangdong Securities Limited	Orient Securities (Hong Kong) Limited

Guodu Securities (Hong Kong) Limited

Hang Seng Securities Limited

Hani Securities (HK) Limited

I-Access Investors Limited

**Instinet Pacific Limited** 

JTI Securities Limited

Guosen Securities (HK) Brokerage Company,

Guotai Junan Securities (Hong Kong) Limited

Hong Kong International Securities Limited

HSBC Broking Securities (Hong Kong) Limited

Huatai Financial Holdings (Hong Kong) Limited

HSBC Securities Brokers (Asia) Limited

**ICBC International Securities Limited** 

Interactive Brokers Hong Kong Limited

KGI Securities (Hong Kong) Limited

Kingston Securities Limited

Malahon Securities Limited

Merrill Lynch Far East Limited

Limited

Luk Fook Securities (HK) Limited

Macquarie Capital Securities Limited

Kim Eng Securities (Hong Kong) Limited

Kuentai Securities (Kam Ngan) Company Limited

Masterlink Securities (Hong Kong) Corporation

Mega Securities (Hong Kong) Company Limited

Mirae Asset Wealth Management (HK) Limited

Morgan Stanley Hong Kong Securities Limited

National Resources Securities Limited

Nanhua Securities (Hong Kong) Company Limited

www hkex com hk/chinaconnect

J.P. Morgan Broking (Hong Kong) Limited

Haitong International Securities Company Limited

Guoyuan Securities Brokerage (Hong Kong) Limited Prudential Brokerage Limited

Industrial Securities (Hong Kong) Brokerage Limited SinoPac Securities (Asia) Limited

Noble Securities Company Limited

Phillip Securities (Hong Kong) Limited

President Securities (Hong Kong) Limited

Qilu International Securities Limited

Quam Securities Company Limited

Realink Financial Trade Limited

Reorient Capital Markets Limited

SG Securities (HK) Limited

Shacom Securities Limited

Sino Grade Securities Limited

South China Securities Limited

Susquehanna Hong Kong Limited

Taiping Securities (HK) Co Limited

Tanrich Securities Company Limited

Tung Shing Securities (Brokers) Limited

Tung Tai Securities Company Limited

**UBS Securities Hong Kong Limited** 

UOB Kay Hian (Hong Kong) Limited

**Upbest Securities Company Limited** 

Victory Securities Company Limited

Yue Xiu Securities Company Limited

Yuanta Securities (Hong Kong) Company Limited

**Wocom Securities Limited** 

YGD Securities (HK) Limited

Taifair Securities Limited

Toyo Securities Asia Limited

RHB OSK Securities Hong Kong Limited

Shenyin Wanguo Securities (H.K.) Limited

Standard Chartered Securities (Hong Kong) Limited

Sun Hung Kai Investment Services Limited

Po Sang Futures Limited

# **Appendix - Exchange Participants**

List of Trade-through Exchange Participants			
Asia-Pac Securities Limited	GuocoCapital Limited	Ping An of China Securities (Hong Kong) Company Limited	
Audrey Chow Securities Limited	Halcyon Securities Limited	Po Kay Securities & Shares Company Limited	
BMI Securities Limited	Hantec Group International Finance Limited	Prominence Financials Limited	
Boom.com Limited	Hantec Securities Co. Limited	Sheng Yuan Securities Limited	
Brilliant Norton Securities Company Limited	Head & Shoulders Securities Limited	South Ocean Securities Limited	
Business Securities Limited	Hing Wai Allied Securities Limited	SPS Securities Limited	
Caitong International Securities Co., Limited	Ho Fung Shares Investment Limited	Stockwell Securities Limited	
Capitec Securities Limited	iSTAR International Securities Co. Limited	Success Securities Limited	
China System Securities Limited	Japan Asia Securities Limited	Tai Tak Securities (Asia) Limited	
China Yinsheng Securities Limited	Jimei Securities Limited	Taiwan Concord Capital Securities (Hong Kong) Limited	
Core Pacific-Yamaichi Securities (H.K.) Limited	JS Cresvale Securities International Limited	Treasure Securities Limited	
Delta Asia Securities Limited	Kaiser Securities Limited	Trinity Finance Investment Limited	
Delta Wealth Securities Limited	KCG Securities Asia Limited	VC Brokerage Limited	
East Asia Securities Company Limited	Ko's Brother Securities Company Limited	Win Wong Securities Limited	
FP Sino-Rich Securities & Futures Limited	Lei Shing Hong Securities Limited	Wing Fung Securities Limited	
Geminis Securities Limited	Lippo Securities Limited	Wing Lung Securities Limited	
Genting Securities Limited	M Y Securities Limited	Wintech Securities Limited	
GLS Securities Limited	Marigold International Securities Limited	Wintone Securities Limited	
Golden Fountain Securities Limited	Oriental Patron Securities Limited	Wo Fung Securities Company Limited	
Grand Investment (Securities) Limited	Pacific Foundation Securities Limited	Yicko Securities Limited	

Partners Capital Securities Limited

The list has been published: click here

GT Capital Limited

**Total: 62 Trade-through Exchange Participants** 

(as of 16 February 2015)