



# **Overview of ETF Market in Hong Kong**

**Calvin Tai** Head of Trading Division HKEx

19 June 2012



# Agenda

- Overview of HKEx's ETF Market
- Participants of HKEx's ETF Market
- ETF Listing Process





# HKEx is one of leading ETF markets in Asia

### No. 10<sup>th</sup> globally and No. 2<sup>nd</sup> regionally in turnover

#### Global (Jan-Apr 2012)

	Exchange	Turnover (US\$M)
1	NASDAQ OMX	1,110,871
2	NYSE Euronext (US)	1,063,381
3	London SE Group	88,295
4	Deutsche Börse	67,458
5	Mexican Exchange	39,587
6	Korea Exchange	34,682
7	NYSE Euronext (Europe)	34,523
8	TMX Group	33,152
9	SIX Swiss Exchange	28,637
10	Hong Kong Exchanges	18,748

#### Asia (Jan-Apr 2012)

	Exchange	<b>Turnover</b> (US\$M)
1	Korea Exchange	34,682
2	Hong Kong Exchanges	18,748
3	Shanghai SE	13,526
4	Osaka SE	9,834
5	Shenzhen SE	9,726
6	Tokyo SE Group	8,556
7	Taiwan SE Corp.	3,264
8	Australian SE	1,380
9	Singapore Exchange	1,371
10	National Stock Exchange India	845

Source: World Federation of Exchanges





# HKEx is one of leading ETF markets in Asia

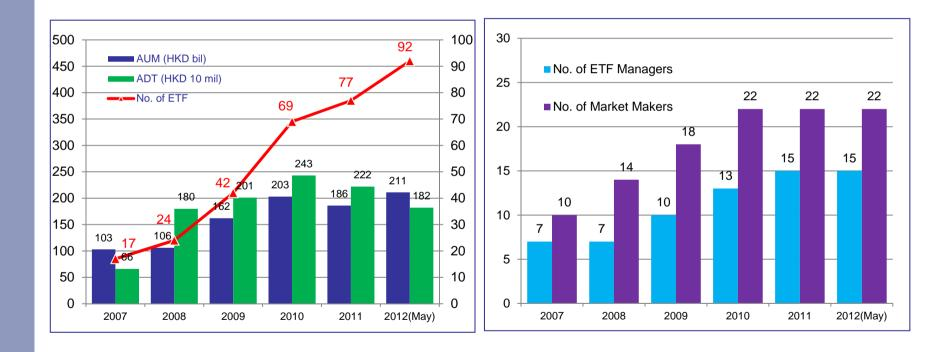
### Ranking by AUM

	Market	No. of Listings	AUM (US\$M)	Market Share
1	Japan	129	40,775	38.1%
2	Hong Kong	92	23,545	22.0%
3	Shanghai	25	13,372	11.9%
4	Korea	121	9,500	8.9%
5	Shenzhen	17	8,255	7.3%
6	Australia	68	4,140	3.9%
7	Taiwan	19	4,039	3.8%
8	India	34	1,985	1.9%
9	Singapore	93	1,677	1.6%
10	New Zealand	6	339	0.3%





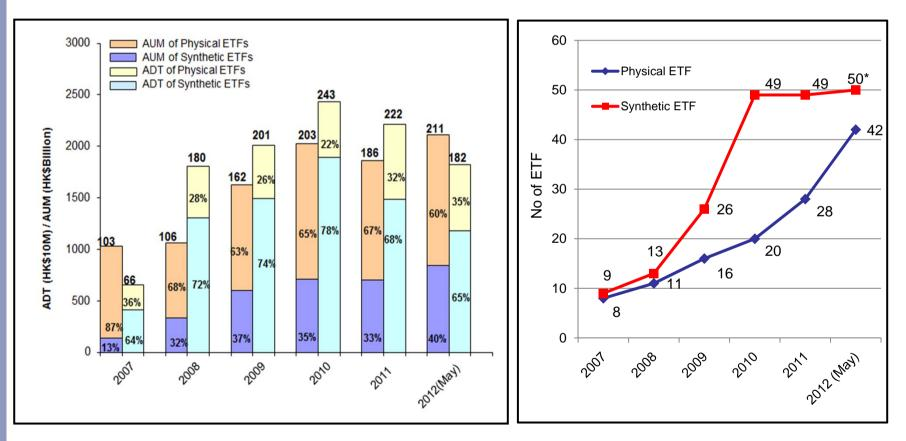
### HKEx's ETF market has grown substantially in recent years







### **Turnover of Physical ETF has increased in recent years**

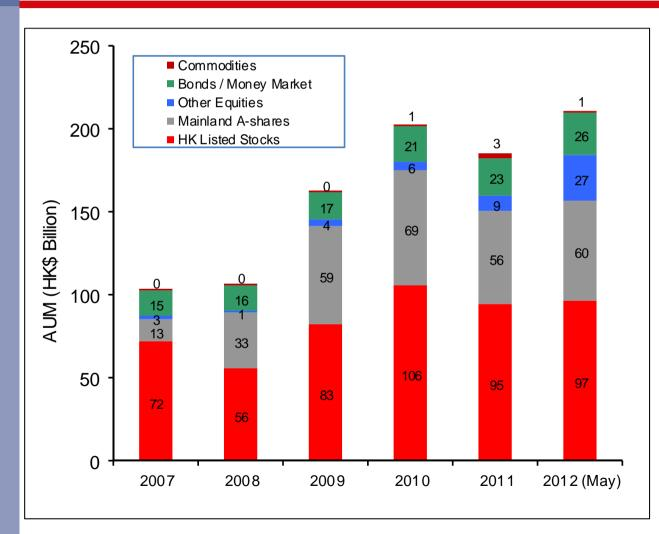


\*12 synthetic ETFs were delisted in March 2012





# HKEx's ETF market consists of diverse underlying assets



Underlying Asset	No. of ETFs (May 2012)
HK Listed Stocks	18
Mainland A Shares	24
Other Equities	43
Bonds / Money Market	4
Commodities	3
Total	92





# **Global, Regional and Local Managers issue ETFs in Hong Kong**

5

#### North America Origin (3)

ETF Manager	No of ETFs
BlackRock Asset Management North Asia Ltd	14
State Street Global Advisors Asia Ltd	3
State Street Global Advisors Singapore Ltd	1, 1
	4-
Europe Origin (2)	
ETF Manager	No of ETFs
DB Platinum Advisors	30

HSBC Investment Funds (HK) Ltd

#### Asia Origin (10)

ETF Manager	No of ETFs
Mirae Asset Global Investments (HK) Ltd	8
Enhanced Investment Products Ltd	7
BOCI-Prudential Asset Management Ltd	5
Hang Seng Investment Management Ltd	4
Ping An of China Asset Management (Hong Kong) Company Ltd	4
Da Cheng International Asset Management Co Ltd	3
Sensible Asset Management Hong Kong Ltd	5
China International Capital Corporation Hong Kong Asset Management Ltd	1
CMS Asset Management (HK) Co., Ltd	1
Polaris Securities (Hong Kong) Ltd	1

As of 31 May 2012



Š



# Market makers provide liquidity in ETF market

#### North American Origin (6)

Securities Market Maker	No of ETFs
Citigroup Global Markets Asia Ltd	43
Bluefin HK Ltd	16
Morgan Stanley Hong Kong Securities	6
Timber Hill Securities Hong Kong Ltd	3
Merrill Lynch Far East Ltd	2
J.P. Morgan Broking (Hong Kong) Ltd	1

#### Asian Origin (6)

Securities Market Maker	No of ETFs
Phillip Securities (HK) Ltd	6
China Merchants Securities (HK) Co., Ltd	5
Nomura Securities (Hong Kong) Ltd	5
Polaris Securities (Hong Kong) Ltd	3
BOCI Securities Ltd	1
Hang Seng Securities Ltd	1

#### European Origin (10)

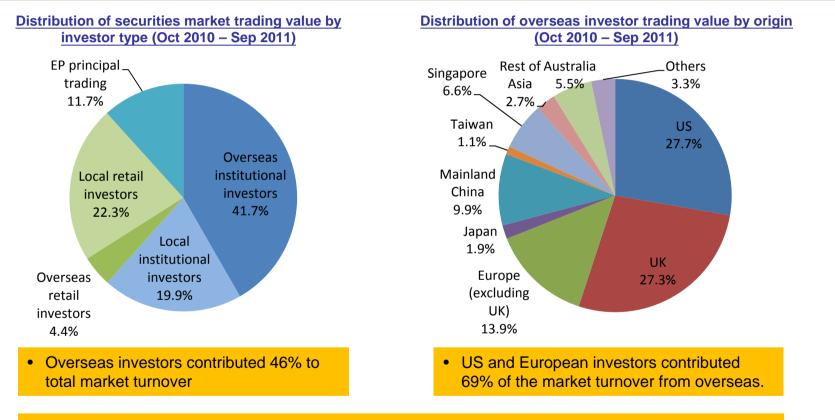
Securities Market Maker	No of ETFs
Deutsche Securities Asia Ltd	37
UBS Securities Hong Kong Ltd	22
IMC Asia Pacific Ltd	12
Optiver Trading Hong Kong Ltd	12
Credit Suisse Securities (Hong Kong) Ltd	9
SG Securities (HK) Ltd	6
HSBC Securities Brokers (Asia) Ltd	7
BNP Paribas Securities (Asia) Ltd	3
HSBC Broking Securities (Hong Kong) Ltd	2
Tibra Trading Hong Kong Ltd	2







### HKEx cash market has a diverse mix of investors



#### Retail Participation in ETFs\*

• 35.7% of Hong Kong adults are cash market retail investors, among which 21% have invested in ETFs

Source: HKEx statistics





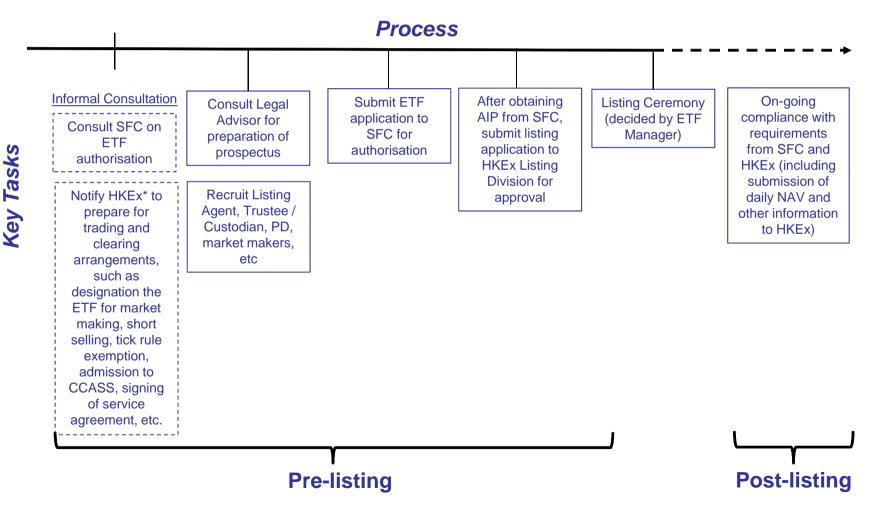
### **HKEx is ready for RMB products**

- HKEx has completed 4 market rehearsals for Exchange Participants in the past two years to ensure their front-end and back-end systems as well as operation procedures are capable of handling RMB transactions
- Over 80% Exchange Participants in terms of market share have already traded RMB products
- RMB products currently listed on HKEx include 1 ETF, 1 REIT and 23 Bonds. Average daily turnover of RMB products reaches HKD 13.5 million
- To facilitate the market to get ready for trading under the dual counter model, HKEx has also completed a practice session for its Exchange and Clearing Participants





### **ETF Listing Process**



\* HKEx Trading Division is the main point of contact for ETF Managers.







		Pre-listing	Post-listing
SFC		<ul> <li>Authorise ETF managers</li> <li>Authorise ETFs under Code on Unit Trusts and Mutual Funds (UT Code)</li> </ul>	<ul> <li>Administer continuous obligations for ETF managers</li> <li>Administer continuous obligations for ETFs under UT Code</li> </ul>
HKEx -	Listing	Approve under Chapter 20 of Listing Rules	Administer continuous obligations under Listing Rules
	Trading	<ul> <li>Key contact point for ETF managers, SMMs &amp; other ETF participants</li> <li>Designate for market making &amp; short selling with tick rule exemption</li> <li>Prescribe market making obligations &amp; approve SMM permits</li> <li>Assist SMM to conduct readiness test</li> </ul>	<ul> <li>Provide &amp; administer trading rules &amp; platform</li> <li>Monitor SMMs' performance</li> <li>Provide information on individual ETFs including through HKEx's ETF website</li> <li>Provide ETF product education and marketing</li> </ul>
	Clearing & Settlement	Admit ETF units as CCASS eligible securities	<ul><li>Provide custody, clearing &amp; settlement services</li><li>Handle book entry for creation &amp; redemption process</li></ul>

HKE<sub>X</sub> 香港交易所

HKE





# **Thank You**