


# Fast Interface for New Issuance (FINI)

# **FINI Registration Guide**



## **Table of Contents**

Α.	Introduction	3
В.	Who should read this Guide?	1
C.	Eligibility and document requirements	3
D.	Registration process workflow	7
Е.	Frequently Asked Questions ("FAQs")1*	1

### Versions

Publication Date	Version
8 November 2022	First version published

#### DISCLAIMER

HKEX and/or its subsidiaries have endeavoured to ensure the accuracy and reliability of the information provided in this document, but do not guarantee its accuracy and reliability and accept no liability (whether in tort or contract or otherwise) for any loss or damage arising from any inaccuracy or omission or from any decision, action or non-action based on or in reliance upon information contained in this document.

# A. Introduction

# A1. What is FINI?

FINI is an online platform that is being developed by HKSCC that will be used for subscription, settlement and admission to trading of New Listings on SEHK, covering:

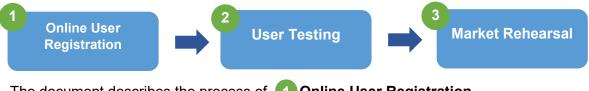
- Primary listings;
- Dual-primary listings;
- Secondary listings;
- Reverse Takeovers;
- Listings by way of introduction; and
- Transfers from GEM to the Main Board

for equity securities, depository receipts, stapled securities and REITs.

FINI fully replaces the existing CCASS EIPO service among market participants and HKEX, as set out in Section B.

## A2. Onboarding process

In order to be onboarded to FINI, your firm will go through three steps as follows:



The document describes the process of **1** Online User Registration.

The User Testing and Market Rehearsal arrangement will be provided in separate documents.

# B. Who should read this Guide?

This FINI User Registration Guide is for firms who wish to either:

- i. register to become FINI Users for the first time in one or more of the user type(s) set out in the table below. Registration deadline: **17 February 2023**\*, or
- ii. modify their existing FINI user type(s) registration at any time.

\* The deadline for firms to register or amend their existing registration is 17 February 2023. Any registration form submitted after this date may be subjected to a longer processing time, as other market readiness activities such as market rehearsals will be prioritised. So you are strongly recommended to submit your registration before 17 February 2023 in order to ensure your firm's readiness before FINI service launch.

NOTE: HKSCC Participants ("CPs") who are existing Client Connect users do not need to register, as HKSCC will directly grant the CPs' existing administrators the rights to create individual FINI users. Please send an email to <u>projectfini@hkex.com.hk</u> if you are a CP and wish to opt out of using FINI.

The FINI user types are listed below:

FINI user type	Possible role on FINI…	Will primarily use FINI for	
Sponsor	Designated Sponsor	<ul> <li>Manage offering initiation and reference data</li> <li>Manage deal access control for syndicate members / advisers</li> <li>Provide certain regulatory submissions</li> </ul>	
	Other Sponsor	Provide certain regulatory submissions	
Legal Counsel	Sponsor Counsel	• Where invited, to input the reference data into FINI but the data can only be submitted by the Designated Sponsor	
	Issuer Counsel	• Provide certain regulatory submissions required from the Issuer	
Intermediary	Designated Overall Coordinator ("DOC")	<ul> <li>Confirm deal size, tranche allocations and final pricing</li> <li>Manage the control list of distributors' share allocations</li> <li>Provide certain regulatory submissions</li> <li>Provide own placee information and supporting documents</li> </ul>	
	Other Overall Coordinator	<ul> <li>Manage the control list of distributors' share allocations</li> <li>Provide certain regulatory submissions</li> <li>Provide own placee information and supporting documents</li> </ul>	
	Distributor	<ul><li>Provide own placee information and supporting documents</li><li>Provide certain regulatory submissions</li></ul>	
HKSCC Participant	CCASS Participant of HKSCC ("CP")	Input or amend public offer application lists ("EIPO")	
FINI Bank	Designated EIPO Bank of CPs ("DB")	<ul> <li>Monitor CPs' EIPO pre-funding requirements</li> <li>Confirm that CPs have met their pre-funding requirements</li> <li>Enact money settlement in respect of CPs' EIPO share allotments</li> </ul>	
	Receiving Bank of IPO Issuers ("RB")	<ul> <li>Monitor EIPO money settlement in respect of IPO issuer's proceeds</li> </ul>	

#### FINI User Registration Guide

FINI user type	Possible role on FINI	Will primarily use FINI for…
		<ul> <li>If the IPO is cancelled after money settlement, enact refund settlement in respect of CP's EIPO share allotments</li> </ul>
Share Registrar	Approved Share Registrar	Confirm public, preferential and employee offering subscription levels
		Provide public offer allotment information

# C. Eligibility and document requirements

Please check and ensure your compliance with the eligibility requirements for the User types you wish to apply.

FINI user	Eligibility requirements for:		
type	Firm	Authorised signatory(ies)	Supporting documents required
Sponsor	Holds a valid SFC Type 6 license	Registered as a     Responsible Officer on     the <u>SFC Public Register     of Licensed Persons and     Registered Institutions </u>	A copy of the applicant's Business Registration Certificate
Legal Counsel	<ul> <li>Registered as a Hong Kong Law Firm under the <u>Hong Kong Law</u> <u>Society's Law List</u></li> </ul>	<ul> <li>Registered as a member with practicing certificate under the <u>Hong Kong</u> <u>Law Society's Law List</u>; or</li> <li>Registered as a partner of the firm under the <u>Hong Kong Law Society's</u> <u>Law List</u></li> </ul>	A copy of the applicant's Business Registration Certificate
Intermediary	Holds a valid SFC Type     1 license or a securities     license issued by a     Recognised Securities     Regulator*	Registered as a Responsible Officer on the <u>SFC Public Register</u> of Licensed Persons and <u>Registered Institutions</u> or relevant register of the <u>Recognised Securities</u> <u>Regulator</u>	A copy of the applicant's Business Registration Certificate
HKSCC Participant	Admitted by HKSCC as a Participant of CCASS (link)	<ul> <li>Registered as a designated officer of the HKSCC Participant</li> </ul>	<ul> <li>No supporting document is required.</li> <li>A HKSCC Participant's use of FINI will be bound by HKSCC Rules</li> </ul>
Bank	<ul> <li>Registered as a designated bank with HKSCC on on the following HKEX website (link)</li> </ul>	<ul> <li>Registered as a designated bank officer of the Bank</li> </ul>	A copy of the nominee bank account information on all supported currencies (HKD/RMB/USD)
Share Registrar	<ul> <li>Registered as a Member of the Federation of Share Registrars ("FSR") on the <u>FSR's Members List</u></li> </ul>	<ul> <li>Any authorised signatory of the company</li> </ul>	A copy of the applicant's     Business Registration     Certificate

\* Recognized Securities Regulator is a signatory to the International Organization of Securities Commissions' (IOSCO) Multilateral Memorandum of Understanding Concerning Consultation and Cooperation and the Exchange of Information (MMoU): <u>https://www.iosco.org/about/?subSection=mmou&subSection1=signatories</u>

▲ HKSCC will take steps to verify applicants' eligibility and reserves the right to reject an application. If there are any questions on your firm's eligibility, please reach out to HKSCC (projectfini@hkex.com.hk) for further information.

# D. Registration process workflow

The Registration process includes (i) submitting the registration form; (ii) signing the registration form.

Before starting the registration:

- read carefully the Explanatory Notes on our FINI webpage;

- ensure that supporting documents (as stated in <u>Section C</u>) are prepared ahead of registration.

## D1. Submitting the registration form

To start your registration, go the registration form link:

https://surveys.hkex.com.hk/jfe/form/SV 7anIG2LRi0V3giy

or scan the QR Code below:



You will need to provide the following details in the registration form. All the displayed input fields are mandatory unless specified as 'optional' on the form.

Step	Description	Remarks				
Applic	Applicants Details					
1	Provide your company details, contact person details	Ensure input for "place of incorporation" field is accurate. Here is <u>why</u> .				
2	Select the FINI User Type(s) you wish to apply and ensure the eligibility requirements ( <u>Section C</u> ) are met.					
3	Provide the unique firm identifier based on the user type(s) selected for HKSCC to verify and authenticate.	Further details on identifier <u>here</u> .				
Delega	ted Administrators ("DAs")					
4	Provide the details of DAs that your firm wishes to appoint, where DAs will be responsible for managing business user accounts (i.e. to add / delete users) and setting API access for your firms (if applicable).	You may appoint your existing Client Connect DAs as newly selected FINI user type(s). Further details available <u>here</u> .				
Nomin	ee Bank Account [for Bank Users only]					
5	<ul> <li>Provide details information of:</li> <li>(i) Nominee Bank accounts</li> <li>(ii) Debit Authorisation form signatory(ies), including the Nominee Bank Accountholder and the Bank countersign.</li> </ul>	You may assign up to three signatory(ies) for Nominee Bank Accountholder to sign and the Bank. Further details available <u>here</u> .				
Upload	l supporting documents					
6	Upload supporting document(s) for your selected user type(s). Please refer to <u>Section C</u> for the supporting document requirements.	Upload feature is limited to one PDF file and must not exceed 10MB per file.				
FINI Re	egistration Form Signatory(ies)					
7	Provide name and email address of the authorised signatory(ies). You are required to provide the signatory(ies) information for each FINI user type selected.	You may assign up to three signatory(ies) for each FINI user type selected to sign the registration form. Further details available <u>here</u> .				

Upon the submission of the registration form, you will receive an acknowledgement email from us, and submission reference ID will be provided. You may quote your submission reference ID when you need to enquire the application status.

## D2. Signing the registration form

We will process your registration form as soon as we receive it. We will contact you via the 'Contact person' specified in the registration form if we have any queries on the form. If there is a need to update the registration form (either initiated by us or your firm), we will send you a hyperlink which you can access the registration form, update the information, and then resubmit the form.

When the registration form is ready for signing, your firm's authorised signatory(ies) are required to sign the it to complete the registration process. There are two ways to sign, depending on your firm's place of incorporation.

Signature method	If your firm's	Then you should
Electronic	Place of incorporation <u>is</u> a recognised jurisdiction*	Receive an email from DocuSign requesting for electronic signature action based on the email address(es) of each authorised signor(s) provided under <u>Section D1</u> (Step 7)
Physical	Place of incorporation is <u>not</u> listed as a recognised jurisdiction*	Receive an email from HKSCC requesting for physical signature action based on the email address(es) of each contact person(s) provided under <u>Section D1</u> (Step 1)

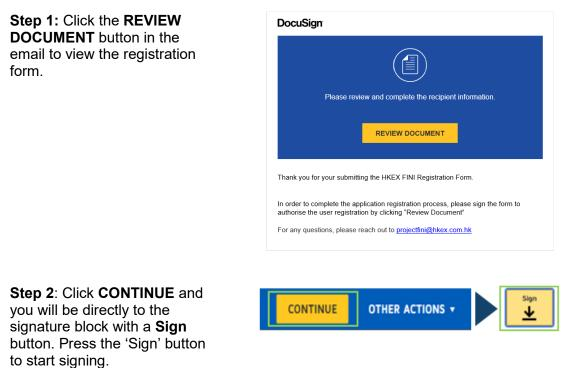
\*Recognised jurisdictions include Hong Kong, Australia, Bermuda, British Virgin Islands, Cayman Islands, England and Wales, New Zealand, Singapore, and the USA.

#### Reminder for Bank Users:

Apart from a Bank's place of incorporation, the registration form and Debit Authorisation Form signing method will also depend on the place of incorporation of the Nominee Bank Accountholder. In short, electronic signing will be provided only if the place of incorporation of both the Bank and the Nominee Bank Accountholder are listed as a recognised jurisdiction.

#### 1) Electronic signing via DocuSign

The registration form signatory(ies) will receive email which contains a link to the registration form. Follow the steps below to sign the form:



<b>Step 3:</b> Either choose <b>USE</b> <b>SAVED</b> to pick a used signature (if you have used	My Signatures and Initials Choose a saved signature and initials or adopt new ones to use when signing the documents in this envelope.		
DocuSign before), or click ADOPT NEW to create a new	Chan Tai Man	Edit	×
one.		Clear	

**Step 4:** Click **FINISH** to complete your signing.



The registration form signing is completed when all the signatory(ies) sign the registration form.

HKSCC will create your firm's profile in FINI based on the completed registration form.

#### 2) Physical signing

In case of physical signing of the registration form is required, we will email the filled registration form (in pdf format) to the 'Contact person(s)' who will need to arrange physical signing with the signatory(ies) provided in the registration form.

Please return the physically signed copy of the FINI registration form by email to <u>projectfini@hkex.com.hk</u> followed by post to the HKEX Operations Support & Security Administration ("OSSA") department (30th floor, One Exchange Square, 8 Connaught Place, Hong Kong) within one month of the email.

HKSCC will create your firm's profile after receiving and processing the emailed copy of the completed registration form. If the physical copy is not provided within a month after the email, then your firm's profile and other user access rights may be temporarily suspended at HKSCC's discretion.

# E. Frequently Asked Questions ("FAQs")

# E1. Why is the "place of incorporation" field important?

Applicant Details	
Company Information	
Company Name (English) Company ABC	
Company Name (Chinese) (optional)	
Place of Incorporation	
Hong Kong	C England and Wales
🔿 Australia	O New Zealand
O Bermuda	○ Singapore
O British Virgin Islands	() USA
Cayman Islands	O Others (please specify):
← 0% •	100%

Only one place of incorporation can be selected for your firm. Should your firm's place of incorporation is not among the available selections, select "Others (please specify)" and input the name of place of incorporation (e.g. Indonesia).

The place of incorporation information provided is important, as it will determine your firm's eligibility for using an electronic signature when submitting the registration form (see <u>Section</u>  $\underline{D2}$ ).

# E2. How do I find my firm's identifier?

An identifier is the unique code that is assigned to your firm, detailed below for your reference. The identifier will be used by HKSCC to authenticate whether your firm indeed meets the eligibility requirements.

FINI user type	Requirements	Sources and relevant field	ldentifier example
Sponsor	Valid SFC Type 6 license	CE Reference on <u>SFC Public Register</u> of Licensed Persons and Registered Institutions	AAB123
Legal Counsel	Registered on the Hong Kong Law Society's Law List (as HK Law Firm)	Firm Name (English) on <u>Hong Kong</u> Law Society's Law List	Firm ABC
Intermediary	Valid SFC Type 1 license	CE Reference on <u>SFC Public Register</u> of Licensed Persons and Registered Institutions	AAD123
	Overseas accreditation	May vary depending on member agencie	es ( <u>link)</u>
HKSCC Participant	CCASS Participant ID	HKSCC Participant's "Participant ID" on the HKEX Website	C00123
Bank	Designated Bank code	Designated Bank's "Code" on the HKEX Website	123/456
Share Registrar	Share Registrar code	Share Registrar "Code" on the HKEX Website	R01

## E3. How do I appoint my existing Client Connect DAs to FINI?

If your firm would like to appoint the existing HKEX Client Connect DAs to newly selected FINI user type(s), you may select the below option and you will not be required to provide details under the DA section.

) We wa	ant to appoint existing HKEX Client Connect DAs to be the DAs of the newly selected FINI user types.
O We wa	ant to appoint new DAs.

If you have selected existing DAs (from HKEX Client Connect) option, your current Client Connect DAs would be granted with the newly selected FINI user type(s), and your firm's administrator users would be responsible to assign FINI functions to your firm's relevant business users (same as today's workflow).

Please note that if you wish to make any changes to the DAs (i.e. adding new DAs, changing DAs details, removing DAs) after the signing of the registration form, you may submit a DA Maintenance Form (which is available on HKEX FINI website (<u>https://www.hkex.com.hk/fini</u>).

# E4. Why do I need to select the number of authorised signatory(ies)?


We will require the registration form to be signed by the authorised signatory(ies) of your firm.

Depending on the policy of the firms, it is possible that a firm will require more than one authorised signatory in order to sign any legal documents on behalf of the firm.

You may assign up to three authorised signatory(ies) for each FINI user type selected to sign the registration form.

Please indicate the number	of authorised signatory requi	ired (for the user type HKSCC Particip	ant):
1 ~			
2 3	0%	———————————————————————————————————————	-

The same also applies to the Bank User, which, apart from signing registration form, the Nominee Bank Accountholder is required to sign, and the Bank is required to countersign the Debit Authorisation Form. You may assign up to three authorised signatory(ies).



If your firm requires more than three authorised signatory(ies) to sign registration form (and for Bank User, the registration form and Debit Authorisation form), please contact us via <u>projectfini@hkex.com.hk</u> for special arrangement.

## E5. As Bank User, what are my additional required actions?

Firstly, you are required to provide nominee bank account details per applicable currency(ies) of HKD, RMB and / or USD.

NOTE: Bank Users are reminded that your firm is required to have a nominee bank account in the trading currency of the IPO to be eligible to participate in the IPO. For example, if the IPO is in USD, your firm needs to have a USD nominee bank account.

#### FINI User Registration Guide

Nominee Bank Account detai	ls			
As you have selected the user	type 'Bank', please provide the Nominee Bank Account details as follows:			
Please select applicable bank account currency(ies).				
нкр				
USD				
RMB				
<b>+</b>	0% 100%	*		
Please fill in the HKD account	t details below:			
Effective Date (YYYY/MM/DD)	2023/01/03			
SWIFT BIC Code	ХҮZHHКHНКHН			
HKAB Bank Code	999			
Bank Branch Code	111			
Bank Branch Name (optional)	Hong Kong Branch			
Bank Account Number	234567891			
Bank Account Name (must be acceptable SWIFT character)	Bank XYZ (HK)			
Bank Account Address (must be <u>acceptable SWIFT</u> <u>character</u> )	2 Exchange Square, Central			
Debtor's Reference Number (must be <u>acceptable SWIFT</u> <u>character</u> )	IPOxyz99881122			
F	0%	→		

Field name	Length	Consideration
Effective Date	-	Ensure format always in "YYYY/MM/DD".
SWIFT BIC Code	11	Ensure SWIFT BIC code provided is unique to your firm.
HKAB Bank Code	3	Ensure Bank Code provided is unique to your firm, and same as the identifier provided under <u>Section D1</u> (Step 5).
Bank Branch Code	3	Ensure Bank Branch code provided is unique to your firm.
Branch Name	-	Optional field for Bank Branch name
Bank Account Number	9	Ensure Bank Account Number is provided and consistent with the supporting document provided under <u>Section D1</u> (Step 6).
Bank Account Name	80	Ensure characters provided are acceptable by SWIFT (for money settlement purposes), available <u>here.</u>
Bank Account Address	120	
Debtor's Reference Number	40	

In addition, applicants are reminded that the setup period for SWIFT Relationship Management Application ("RMA") and Closed User Groups ("CUG") (refer to *FAQ E28* of the

*FINI Information Pack* for details) will commence from 1 March 2023. HKSCC may contact your firm accordingly on the RMA and CUG setup progress.

You are also required to provide the following Debit Authorisation information: (i) name and / or email address(es) of nominee bank account information(s); and (ii) name and / or email address(es) of countersign signor(s). This step for Debit Authorisation is mandatory for the public offer money settlement purpose (refer to *Step 7*, *FAQ B1* of the *FINI Information Pack* for details), in which it provides authorisation for payment instruction(s) transmission to Banks by HKSCC via FINI.

Please indicate the number of authorised signatory(ies) of the Accountholder.	Please indicate the number of authorised signatory(ies) of the Bank.
Please provide details of the authorised signatory(les) of the Accountholder below. If the authorised signatory(les) of the Accountholder have been assigned with different signing amount limits, this form must be signed by the signatory(les) assigned with the maximum amount limit.	Please provide details of the authorised signatory(ies) of the Bank below.
Name (signatory 1)	Name (signatory 1)
Email (signatory 1)	Email (signatory 1)

Field name for Debit Authorisation	What does it refer to?
Nominee Bank Accountholder	Nominee Bank Accountholder to signify authorisation and agreement of the Debit Authorisation, based on nominee bank account details.
Bank's Authorised signatory(ies) to countersign	Authorised signatory(ies) of the Bank who are required to sign in duplicate of the Debit Authorisation form, based on nominee bank account details.

### E6. What can I do if the registration form is not accessible?

If the registration form is not accessible, a paper registration form will be published on the HKEX FINI Website for contingency handling. You may contact <u>projectfini@hkex.com.hk</u> for any enquiries.

### E7. What are the operating hours to access the registration form?

The registration form will be available 24 hours daily but HKSCC's processing time is from 09:00 to 18:00, Monday to Friday (except Hong Kong public holidays).

# E8. Can my firm apply for more than 4 DAs permitted per registration form?

If your firm wishes to apply for more than 4 FINI DAs, you would be required to submit an additional registration form. HKSCC may, at its discretion, approve this application. For example, if you apply for 8 DAs, you will need to submit 2 registration forms for HKSCC's approval.

Alternatively, you may complete the registration process and then submit a DA Maintenance Form (which is available on the HKEX FINI website (<u>https://www.hkex.comhk/fini)</u> to apply for additional Das when the need arises.

# E9. What is the procedure for applying to be a FINI User at a group and subsidiary level?

If your firm is applying to be a FINI user at a group level entity and at the subsidiary level, two separate registration form submissions are required. For example, if firm B is the subsidiary to firm A, separate submissions by firm A and firm B will be required.

# E10. What can I do if I need to amend a submitted registration form?

If you need to update a submitted registration form, please contact HKSCC via email (projectfini@hkex.com.hk) and quote the reference ID found in the acknowledgement email (which you will receive upon the online registration submission). Then we will provide you with an URL that is specific to your firm's registration form request for amendment.

### E11. How long will it take for my application to be processed?

HKSCC will approve a duly completed registration within 5 working days.

## Hong Kong Exchanges and Clearing Limited

8/F, Two Exchange Square, 8 Connaught Place, Central, Hong Kong

hkexgroup.com | hkex.com.hk

info@hkex.com.hk T +852 2522 1122 F +852 2295 3106

\_