

INTERFACE SPECIFICATIONS

HKEX Orion Market Data Platform Securities Market & Index Datafeed Products (OMD-C) Binary Protocol

Version: 1.43 7 March 2025

© Copyright 2025 HKEX All Rights Reserved

DOCUMENT HISTORY

Version	Date of Issue	Comments
v1.0	20 April 2012	First Distribution Issue
v1.1	31 July 2012	 Revised Edition with the following updates; Add additional notes on Sections 3.4.2, 3.9.7 Section 3.7.2 – refine encoded method used in SecurityNameGB & SecurityNameGCCS to be Unicode UTF-16LE & the values for Style & NoUnderlyingSecurities Sections 3.9.1 – 3.9.6 – align to industry practice to use " 0 for bid, 1 for offer" instead of "1 for buy & 2 for sell" Section 3.9.6 – add new UpdateAction "74 for Orderbook Clear" for the clients to clear their aggregate order books Section 3.12.1 – provision for Chinese Exchange news Section 4.1 – refine the diagram for gap detection mechanism Section 5 – elaborate more on aggregate order book management with more typical examples for different book operations Addition of 3 new indices in Appendix A
v1.2	31 October 2012	 Revised Edition with the following updates: Section 3.2 – packet sizing notes expanded for better clarity Section 3.9.3 – Add a filler field to Delete Order (33) Section 3.10.3 – add notes to state that "TradeTime" and "TrdType" are not applicable when TrdCancelFlag = Y Section 3.10.3 – remove "104 Overseas Trade" from Trade Ticker (52) message Section 4.4 – Remove Trade and Trade Ticker rows in RFS Section 4.4 – Refine the wording for IEP in refresh Section 5 – update example 5 for the correct message sent
v1.2.1	6 December 2012	 Revised Edition with the following updates: Section 3.1 – clarify string to be padded with spaces. Section 3.5.2 – clarify that SessionStatus 5 covers both invalid username or invalid IP address Section 3.9.7 – add indicator to extend the optional Broker Queue to SF client Section 3.11.1 – elaborate more on the update logic of Short sell fields Appendix A – add index codes information and 1 new index to the list of indexes table
v1.3	9 May 2013	Revised Edition with the following updates: Section 1.3 – Message Formats column added Section 3.1 – ASCII clarification added Section 3.5 – Add opening phrase for retransmission Section 3.7.2 – Values column of field 'UnderlyingSecurityWeight' added with a note Section 3.7.2 – Note (1) clarification added Section 3.9.1-3.9.5 – Revise wordings for description of OrderID Section 3.11.1 – Clarification added in the first paragraph Section 3.11.2 – Clarification added in the first paragraph Section 3.11.2 – Values column of field "Currency Code" added with a note Section 3.12.1 – Clarification added in the second paragraph Section 4.4 – Revise snapshot description for Security Status Appendix A – Index table added with 2 new indices and more content
V1.4	24 July 2013	Revised Edition with the following updates: Section 4.4 – Revised snapshot description for Aggregated Order Book and Broker Queue Appendix A – Index code for CES China HK Mainland Index rectified
V1.5	7 Oct 2013	Revised Edition with the following updates: Section 3.10.5 – Add notes on Nominal Price Section 3.11.1 – Add notes on trading statistics during auction session Section 2.2.1 – Updated system startup time Section 4.4 – Updated snapshot notes for market turnover
V1.5A	Jun 30, 2014	Revised Edition with the following updates: Appendix A – adding one new indices CES China 280 Index
V1.6	04 Jul 2014	Revised Edition with the following updates:

		 Sections 1.1 and 1.4 – Add description and section for Scope of Information Section 2.2 – Add notes on the possible test data transmission during non-production hours. Section 2.2.2 – Clarify the heartbeat interval being "about every 2 seconds" Sections 3.13, 3.13.1, 3.13.2 & Appendix A – Add information on the new market information (Northbound Daily Quota Balance) via IndexSource "C" 		
V1.7	25 Jul 2014	Revised Edition with the following updates: • Sections 3.13.2 –Update the Note for Northbound Daily Quota Balance and add note to the value of IndexVolume field		
V1.8	21 Nov 2014	Revised Edition with the following updates: • Appendix A – adding two new indices CES Stock Connect Hong Kong Select 100 Index and CES Shanghai-Hong Kong Stock Connect 300 Index		
V1.9	3 Feb 2015	Revised Edition with the following updates: Section 3.13.1 – Add description for index definition dissemination Section 3.13.2 – Add note to IndexVolume field for Northbound Daily Quota Balance value		
V1.10	19 May 2015	Revised Edition with the following updates: Section 3.11.1 – Update description for Statistics (60) message		
V1.10A	12 Aug 2015	Revised Edition with the following updates: Section 3.8.2 – Typo Correction Appendix A – Update the index name "CSI HK Mainland Enterprises 50 Index" and add six new HSI indices and add six new HSI indices		
V1.11	5 Aug 2015	Revised Edition with the following updates: Effective Date		
V1.11B	14 Dec 2015	Revised Edition with the following updates: Effective Date		

V1.12	19 Feb 2016	Revised Edition with th	e following undates
V 1.12	13 1 65 20 10	Effective Date	Changes
		Immediate	Clarifications
		IIIIIIeulale	
			Section 3.4.2 – Revise description for Sequence Reset message
			Section 3.8.2 – Rename the data field "SecurityTradingStatus" (at
			Offset#8) to "SuspensionIndicator" and revise its description
		6 Mar 2017	Introduction of a new Disaster Recovery (DR) mechanism
			Section 2.2.4.2 – Add paragraphs to describe the new DR
			mechanisms
			Section 3.2 – Add message type 105 for Disaster Recovery Signal
			Section 3.4.3 – Add Disaster Recovery Signal (105) message
		Phrase 1 of	Clarifications
		CAS on 25 Jul	Section 3.9 – Revise description for Order Book Data
		2016	Section 3.10.7 – Revise description for Reference Price message
		2010	Section 5.10.7 – Revise description for Reference Price message
V1.13	01 Mar 2016	Revised Edition with th	
		Effective Date	Changes
		18 Apr 2016	Launch of new Index
			Appendix A – Add new index "CES Gaming Top 10 Index"
V1.14	13 May 2016	Revised Edition with th	e following updates
	.,	Effective Date	Changes
		Immediate	Clarifications
		minodiato	Sections 3.8.1 and 3.10.8 – Revise descriptions for Time fields to
			align across the document
		23 May 2016	Renaming of CES Shanghai-Hong Kong Stock Connect 300 Ind
		23 IVIAY 2010	
			Appendix A – Rename "CES Shanghai-Hong Kong Stock Connect Appendix A – Rename
			300 Index" to "CES Stock Connect 300 Index"
V1.15	21 Jun 2016	Revised Edition with th	e following updates
		Effective Date	Changes
		Immediate	Clarifications
			Section 3.3 and 3.8.1 – Enhance descriptions to clarify Time fields
		5 Dec 2016	Launch of Shenzhen – Hong Kong Stock Connect
		0 200 2010	Section 3.13.2 – Include Northbound Daily Quota Balances of
			Shenzhen Hong Kong Stock Connect
			Appendix A – Add new market information for Northbound Daily
			Quota Balance of Shenzhen-Hong Kong Stock Connect
1/4.40	04.4 0040	B : 15	
V1.16	04 Aug 2016	Revised Edition with th	
		Effective Date	Changes
		Immediate	Clarifications
			Sections 3.13.1 and 3.13.2 – Revise to clarify IndexCode,
			NetChgPrevDay and NetChgPrevDayPct
		29 Aug 2016	Launch of new Indices
			Sections 2.2.2 and 2.2.3 – Enhance to clarify descriptions
			Section 3.1.2 – Add CNH
			Section 3.13.1 – Add new IndexSource
			Section 3.13.2 – Add TR under descriptions of NetChgPrevDay ,
			PreviousSesClose and NetChgPrevDayPct
			Appendix A – Add 4 new HKEX and Thomson Reuters co-branded
			**
			indices
1/4/47	04.40040	Deviced Edition 1979	a fallandar un data
V1.17	24 Aug 2016	Revised Edition with th	
		Effective Date	Changes
		29 Aug 2016	Launch of new Indices
			Appendix A – HKEX and Thomson Reuters co-branded indices are
			listed as Third Party Content under the Licence Agreement

V1.18	4 Jan 2017	Revised Edition with th	e following updates
		Effective Date	Changes
		6 Mar 2017	Updates on the DR mechanism Section 2.2.4.2 – Remove DR mechanism based on Sequence Reset message Section 3.4.2 – Enhance descriptions to clarify Sequence Reset message
V1.19	03 Feb 2017	Revised Edition with th	e following updates
V 1.10	001002017	Effective Date	Changes
		Immediate	Clarifications
			Section 3.11.2 – Revise description for Market Turnover message
		24 Jul 2017	Launch of Stock Connect Market Feed Section 1.3 – Include Stock Connect Data in Summary Table Section 1.4 – Include Stock Connect Data in Scope of Information Section 3.2 – Include Stock Connect Daily Quota Balance (80) and Stock Connect Market Turnover (81) in MsgType list Section 3.14 – Introduce new messages on Stock Connect Data including Stock Connect Daily Quota Balance (80) and Stock Connect Market Turnover (81) Section 4.4 – Include Stock Connect Data in Refresh Service
\// OO	07.5 1 00.17	D : 1512 24 4	
V1.20	27 Feb 2017	Revised Edition with th	
		Effective Date 1 Apr 2017	Changes Removal of Index
		1 Apr 2017	Appendix A – Remove "H11124 – CSI Overseas Mainland Enterprises
			Index (HKD)"
V1.21	27 Mar 2017	Revised Edition with th	
		Effective Date Immediate	Changes Clarifications
		immediate	Section 2.2.1 – Revise description to clarify Start of Day
			Section 2.2.1 – Nevise description to dainy Start of Day
V1.22	20 Oct 2017	Revised Edition with th	
		30 Oct 2017	Remove Daily Quota Balance (DQB) from Index Section 3.13.2 – Remove all description related to "CSCSHQ Northbound Daily Quota Balance of Shanghai-Hong Kong Stock Connect" and "CSCSZQ Northbound Daily Quota Balance of Shenzhen-Hong Kong Stock Connect" Appendix A – Remove "CSCSHQ Northbound Daily Quota Balance of Shanghai-Hong Kong Stock Connect" and "CSCSZQ Northbound Daily Quota Balance of Shenzhen-Hong Kong Stock Connect"
V1.23	9 Mar 2018	Revised Edition with th	e following updates
		Effective Date	Changes
		30 Apr 2018	OMD-C Reference Data Enrichment: More product attributes are added to Security Definition (11) Section 3.7.2 – Redefine Securities Definition (11) message with the following changes: a) Replace reserved fillers with new reference data: a)Product Type; b)Upper Strike Price; c) Warrant Type; d)Call Price; e)Entitlement; and f) Number of Warrants per Entitlement b) Revise description of existing attributes to reflect the enlarged coverage after the enrichment g)Conversion Ratio h)Style c) Replace obsolete data fields with fillers i) Test Security Flag j) Underlying Security Weight d) Remove reference to basket warrants

		_	
			 Include more indices in the Index Feed Appendix A – Add Index Code for the following new index: a) CES Stock Connect Hong Kong Premier 50 Index Other housekeeping changes: Section 1.1 – Include Market Data Application Service Provider Licence Agreement Section 2.4 – Revise the example of race conditions Section 3.1.1 – Present Null Values in table format Section 3.1.2 – Present Currency Codes in table format Section 3.7.1, 3.7.2, 3.11.2, 3.12.1 – Change all references to "market" to "market segment" Section 3.8.1 – Replace obsolete Trading Session ID with filler Section 3.10.1, 3.10.3 – Update reference to Public trade type
244.04	10.0 0010	5	
V1.24	12 Sep 2018	Revised Edition with the	
		Effective Date	Changes
		Immediate	Clarifications
			Section 3.1.2 – Revise description for Currency Value
			Appendix A – Update the note for CSI and CES index data
		27 Oct 2018	Include more indices in the Index Feed
			Appendix A – Add Index Code for the following new indices: T (I B)
			a) Hang Seng Index (Gross Total Return Index)
			b) Hang Seng Finance Sub-Index (Gross Total Return Index) c) Hang Seng Utilities Sub-Index (Gross Total Return Index)
			d) Hang Seng Properties Sub-Index (Gross Total Return Index)
			e) Hang Seng Index Commerce & Industry Sub-Index (Gross Total
			Return Index)
			f) Hang Seng China Enterprises Index (Gross Total Return Index)
			g) Hang Seng Index (Net Total Return Index)
			h) Hang Seng Finance Sub-Index (Net Total Return Index)
			i) Hang Seng Utilities Sub-Index (Net Total Return Index)
			j) Hang Seng Properties Sub-Index (Net Total Return Index)
			k) Hang Seng Index Commerce & Industry Sub-Index (Net Total
			Return Index)
			Hang Seng China Enterprises Index (Net Total Return Index)
V1.25	7 Nov 2018	Revised Edition with th	ne following undates
V 1.20	7 1107 2010	Effective Date	Changes
		1 Dec 2018	Change of indices in the Index Feed
		1 500 2010	Appendix A
			Add Index Code for the following new index:
			a) CES HK Biotechnology Index
			Remove Index Code for the following index:
			b) CSI Cross-Straits 500 Index
V1.26	21 May 2019	Revised Edition with the	ne following updates
		Effective Date	Changes
		Immediate	Clarification
			Section 3.9.1 – Remove description of Market Order for AddOrder (31)
			message
			Section 3.11.1 – Update description for Statistics (60) message
		24 Jun 2019	Include more indices in the Index Feed
			Appendix A – Add Index Code for the following new indices:
			a) CES China Semiconductor Index
			b) HKEX CNH Gold Futures – Excess Return Index
			c) HKEX CNH Gold Futures – Total Return Index
			d) HKEX CNH Gold Futures – Spot Price Index
			e) HKEX USD Gold Futures – Excess Return Index
			f) HKEX USD Gold Futures – Total Return Index
			g) HKEX USD Gold Futures – Spot Price Index
			Appendix A – Additional Note for Dissemination time of Indices with
			index source = T
			Change of System Operation Window
			Change of System Operation Window

			Section 2.2.2 – Provide further details on the stop sending time for the
			real-time and refresh channels.
			Section 2.2.3 – Adjust OMD shutdown time
			Section 4.4 – Clarify on the refresh service available time for various
			channels.
V1.27	19 Jun 2019	Revised Edition with the	ne following undates
V 1.2.	10 0411 20 10	Effective Date	Changes
		Immediate	Introduction of Inline Warrant
			Section 1.4 – Remove instrument list from this section
			Section 3.7.2 – Additional Product Type – 15 Warrant – Inline Warrant
V1.28	31 Oct 2019	Revised Edition with th	
		Effective Date	Changes Change C
		10 Feb 2020	Introduction of New Spread Table Code
			Section 3.7.2 – Add Spread Table Code
V1.29	26 Nov 2019	Revised Edition with the	ne following updates
		Effective Date	Changes
		Immediate	Removal of Indexes
			Appendix A – Remove "0200900 Hang Seng Mainland
			Healthcare Index", "0201100 Hang Seng IT Hardware
			Index" and "0201200 Hang Seng Software & Services Index"
V1.30	4 Dec 2019	Revised Edition with the	ne following updates
		Effective Date	Changes
		1 Jun 2020	Introduction of New Spread Table Code
			Section 3.7.2 – Add Spread Table Code "05"
1/4 04	0.14 0000	D : 1500 300	
V1.31	9 Mar 2020	Revised Edition with the Effective Date	Changes
		10 Mar 2020	Change of index code in the Index Feed
		10 IVIAI 2020	Appendix A – Index code change for following index:
			a) CES China Semiconductor Index
			,
V1.32	6 Apr 2020	Revised Edition with the	
		Effective Date	Changes
		19 Oct 2020	Introduction of POS enhancement
			Section 3.7.2 – Add new fields POSFlag, POSUpperLimit, POSUs and instance of the section of the secti
			POSLowerLimit and extra fillers
			Section 3.8.1 – Update TradingSessoinSubID value a) Modifiy description of TradingSessionSubID 101
			b) Add TradingSessionSubID 108
			c) Modify field value for all TradingSecStatus values
			Section 3.9.8 – Modifiy description of Order Imbalance for Pre- opening session
			Section 3.9.8 – Modifiy description of Order Imbalance for Preopening session Section 3.10.7 – Modify description to add information related to POS random matching
			 Section 3.9.8 – Modifiy description of Order Imbalance for Preopening session Section 3.10.7 – Modify description to add information related to POS random matching Appendix B – Add session for Reference price, Price band for order
			 Section 3.9.8 – Modifiy description of Order Imbalance for Preopening session Section 3.10.7 – Modify description to add information related to POS random matching Appendix B – Add session for Reference price, Price band for order input, IEP and Order Imbalance information during Pre-Opening
			 Section 3.9.8 – Modifiy description of Order Imbalance for Preopening session Section 3.10.7 – Modify description to add information related to POS random matching Appendix B – Add session for Reference price, Price band for order
V1.33	20 May 2020	Revised Edition with the	Section 3.9.8 – Modifiy description of Order Imbalance for Preopening session Section 3.10.7 – Modify description to add information related to POS random matching Appendix B – Add session for Reference price, Price band for order input, IEP and Order Imbalance information during Pre-Opening Session (POS)
V1.33	20 May 2020	Effective Date	Section 3.9.8 – Modifiy description of Order Imbalance for Preopening session Section 3.10.7 – Modify description to add information related to POS random matching Appendix B – Add session for Reference price, Price band for order input, IEP and Order Imbalance information during Pre-Opening Session (POS) me following updates Changes
V1.33	20 May 2020		Section 3.9.8 – Modifiy description of Order Imbalance for Preopening session Section 3.10.7 – Modify description to add information related to POS random matching Appendix B – Add session for Reference price, Price band for order input, IEP and Order Imbalance information during Pre-Opening Session (POS) me following updates
V1.33	20 May 2020	Effective Date	Section 3.9.8 – Modifiy description of Order Imbalance for Preopening session Section 3.10.7 – Modify description to add information related to POS random matching Appendix B – Add session for Reference price, Price band for order input, IEP and Order Imbalance information during Pre-Opening Session (POS) re following updates Changes Introduction of Resilience Model enhancement
V1.33	20 May 2020	Effective Date	Section 3.9.8 – Modifiy description of Order Imbalance for Preopening session Section 3.10.7 – Modify description to add information related to POS random matching Appendix B – Add session for Reference price, Price band for order input, IEP and Order Imbalance information during Pre-Opening Session (POS) refollowing updates Changes Introduction of Resilience Model enhancement
V1.33	20 May 2020	Effective Date	Section 3.9.8 – Modifiy description of Order Imbalance for Preopening session Section 3.10.7 – Modify description to add information related to POS random matching Appendix B – Add session for Reference price, Price band for order input, IEP and Order Imbalance information during Pre-Opening Session (POS) re following updates Changes Introduction of Resilience Model enhancement Section 2.2.4.1 – Modify description to provide more details on
V1.33	20 May 2020	Effective Date	Section 3.9.8 – Modifiy description of Order Imbalance for Preopening session Section 3.10.7 – Modify description to add information related to POS random matching Appendix B – Add session for Reference price, Price band for order input, IEP and Order Imbalance information during Pre-Opening Session (POS) refollowing updates Changes Introduction of Resilience Model enhancement Section 2.2.4.1 – Modify description to provide more details on System Component Failure

V1.33a	1 Jun 2020	Revised Edition with the	
		Effective Date	Changes
		15 Jun 2020	Change of index name in the Index Feed
			Appendix A – Index name change for following index:
			a) CES China Semiconductor Index is renamed as CES China
			Semiconductor Chips Index
V1.33b	3 Aug 2020	Revised Edition with the	ne following updates
		Effective Date	Changes
		17 Aug 2020	Include more indices in the Index Feed
			Appendix A – Add Index Code for the following new indices:
			a) 0205000 - HSI ESG Index
			b) 0205100 - HSCEI ESG Index
			c) 0208300 - Hang Seng TECH Index
V1.33c	24 Sep 2020	Revised Edition with th	ne following undates
V 1.55C	24 Oep 2020	Effective Date	Changes
		12 Apr 2021	Update on Resilience Model enhancement
		12 Apr 2021	·
			Section 6 – Add hyperlink for sample file of missing index report
V1.33d	5 Oct 2020	Revised Edition with th	ne following undates
v 1.55u	0 001 2020	Effective Date	Changes
		19 Oct 2020	Updates on Introduction of POS enhancement
		19 001 2020	Section 3.7.2 – Additional description of message field
			"PreviousClosingPrice" in Security Definition (11) message to
			support Net asset value per unit (NAV) for ETFs and L&I Products
			on the first day of listing
			on the mot day of houng
V1.33e	17 Dec 2020	Revised Edition with the	ne following updates
		Effective Date	Changes
		12 Apr 2021	Update on Resilience Model enhancement
			Section 3.4.3 – Further elaboration of the DR Signal (105)
			message
1/1 2/	26 Apr 2021	Davised Edition with th	o fallowing undated
V1.34	26 Apr 2021	Revised Edition with th	
V1.34	26 Apr 2021	Effective Date	Changes
V1.34	26 Apr 2021		Changes Update on Introduction of new fields for Bonds Reference Data and
V1.34	26 Apr 2021	Effective Date	Changes Update on Introduction of new fields for Bonds Reference Data and change of ETF Product Type in Security Definition (11)
V1.34	26 Apr 2021	Effective Date	Changes Update on Introduction of new fields for Bonds Reference Data and change of ETF Product Type in Security Definition (11) • Section 3.7.2 – Add new Bonds specific fields: FaceValue,
V1.34	26 Apr 2021	Effective Date	Update on Introduction of new fields for Bonds Reference Data and change of ETF Product Type in Security Definition (11) Section 3.7.2 – Add new Bonds specific fields: FaceValue, DecimalsInFaceValue, FaceValueCurrency, MaturityDate and
V1.34	26 Apr 2021	Effective Date	Update on Introduction of new fields for Bonds Reference Data and change of ETF Product Type in Security Definition (11) Section 3.7.2 – Add new Bonds specific fields: FaceValue, DecimalsInFaceValue, FaceValueCurrency, MaturityDate and InvestorType
V1.34	26 Apr 2021	Effective Date	Update on Introduction of new fields for Bonds Reference Data and change of ETF Product Type in Security Definition (11) Section 3.7.2 – Add new Bonds specific fields: FaceValue, DecimalsInFaceValue, FaceValueCurrency, MaturityDate and InvestorType Section 3.7.2 – Add new ETF Product Types:
V1.34	26 Apr 2021	Effective Date	Update on Introduction of new fields for Bonds Reference Data and change of ETF Product Type in Security Definition (11) Section 3.7.2 – Add new Bonds specific fields: FaceValue, DecimalsInFaceValue, FaceValueCurrency, MaturityDate and InvestorType Section 3.7.2 – Add new ETF Product Types: 16 – Trust – Equity ETF;
V1.34	26 Apr 2021	Effective Date	Update on Introduction of new fields for Bonds Reference Data and change of ETF Product Type in Security Definition (11) Section 3.7.2 – Add new Bonds specific fields: FaceValue, DecimalsInFaceValue, FaceValueCurrency, MaturityDate and InvestorType Section 3.7.2 – Add new ETF Product Types:
V1.34	26 Apr 2021	Effective Date	Update on Introduction of new fields for Bonds Reference Data and change of ETF Product Type in Security Definition (11) Section 3.7.2 – Add new Bonds specific fields: FaceValue, DecimalsInFaceValue, FaceValueCurrency, MaturityDate and InvestorType Section 3.7.2 – Add new ETF Product Types: 16 – Trust – Equity ETF; 17 – Trust – Fixed Income and Money Market ETF; and 18 – Trust – Commodities ETF
		31 May 2021	Update on Introduction of new fields for Bonds Reference Data and change of ETF Product Type in Security Definition (11) ■ Section 3.7.2 – Add new Bonds specific fields: FaceValue, DecimalsInFaceValue, FaceValueCurrency, MaturityDate and InvestorType ■ Section 3.7.2 – Add new ETF Product Types: 16 – Trust – Equity ETF; 17 – Trust – Fixed Income and Money Market ETF; and 18 – Trust – Commodities ETF Remove ETF Product Type: 5 – Trust – Other ETF
V1.34 V1.35	26 Apr 2021 19 Nov 2021	Effective Date 31 May 2021 Revised Edition with the	Changes Update on Introduction of new fields for Bonds Reference Data and change of ETF Product Type in Security Definition (11) Section 3.7.2 – Add new Bonds specific fields: FaceValue, DecimalsInFaceValue, FaceValueCurrency, MaturityDate and InvestorType Section 3.7.2 – Add new ETF Product Types: 16 – Trust – Equity ETF; 17 – Trust – Fixed Income and Money Market ETF; and 18 – Trust – Commodities ETF Remove ETF Product Type: 5 – Trust – Other ETF
		Revised Edition with the Effective Date	Changes Update on Introduction of new fields for Bonds Reference Data and change of ETF Product Type in Security Definition (11) Section 3.7.2 – Add new Bonds specific fields: FaceValue, DecimalsInFaceValue, FaceValueCurrency, MaturityDate and InvestorType Section 3.7.2 – Add new ETF Product Types: 16 – Trust – Equity ETF; 17 – Trust – Fixed Income and Money Market ETF; and 18 – Trust – Commodities ETF Remove ETF Product Type: 5 – Trust – Other ETF The following updates Changes
		Effective Date 31 May 2021 Revised Edition with the	Changes Update on Introduction of new fields for Bonds Reference Data and change of ETF Product Type in Security Definition (11) Section 3.7.2 – Add new Bonds specific fields: FaceValue, DecimalsInFaceValue, FaceValueCurrency, MaturityDate and InvestorType Section 3.7.2 – Add new ETF Product Types: 16 – Trust – Equity ETF; 17 – Trust – Fixed Income and Money Market ETF; and 18 – Trust – Commodities ETF Remove ETF Product Type: 5 – Trust – Other ETF The following updates Changes Clarification
		Revised Edition with the Effective Date Immediate	Changes Update on Introduction of new fields for Bonds Reference Data and change of ETF Product Type in Security Definition (11) Section 3.7.2 – Add new Bonds specific fields: FaceValue, DecimalsInFaceValue, FaceValueCurrency, MaturityDate and InvestorType Section 3.7.2 – Add new ETF Product Types: 16 – Trust – Equity ETF; 17 – Trust – Fixed Income and Money Market ETF; and 18 – Trust – Commodities ETF Remove ETF Product Type: 5 – Trust – Other ETF re following updates Changes Clarification Section 3.7.2 – Clarification on "0" value for ConversionRatio
		Revised Edition with the Effective Date	Update on Introduction of new fields for Bonds Reference Data and change of ETF Product Type in Security Definition (11) Section 3.7.2 - Add new Bonds specific fields: FaceValue, DecimalsInFaceValue, FaceValueCurrency, MaturityDate and InvestorType Section 3.7.2 - Add new ETF Product Types: 16 - Trust - Equity ETF; 17 - Trust - Fixed Income and Money Market ETF; and 18 - Trust - Commodities ETF Remove ETF Product Type: 5 - Trust - Other ETF
		Revised Edition with the Effective Date Immediate	Changes
		Revised Edition with the Effective Date Immediate	Update on Introduction of new fields for Bonds Reference Data and change of ETF Product Type in Security Definition (11) Section 3.7.2 − Add new Bonds specific fields: FaceValue, DecimalsInFaceValue, FaceValueCurrency, MaturityDate and InvestorType Section 3.7.2 − Add new ETF Product Types: 16 − Trust − Equity ETF; 17 − Trust − Fixed Income and Money Market ETF; and 18 − Trust − Commodities ETF Remove ETF Product Type: 5 − Trust − Other ETF Remove ETF Product Type: 5 − Trust − Other ETF Clarification Section 3.7.2 − Clarification on "0" value for ConversionRatio Update on Increase the Transaction Time Precision Section 3.10.1 − Update trade time precision from second to microsecond for "TradeTime" data field in Trade (50) message
		Revised Edition with the Effective Date Immediate	Update on Introduction of new fields for Bonds Reference Data and change of ETF Product Type in Security Definition (11) ■ Section 3.7.2 − Add new Bonds specific fields: FaceValue, DecimalsInFaceValue, FaceValueCurrency, MaturityDate and InvestorType ■ Section 3.7.2 − Add new ETF Product Types: 16 − Trust − Equity ETF; 17 − Trust − Fixed Income and Money Market ETF; and 18 − Trust − Commodities ETF Remove ETF Product Type: 5 − Trust − Other ETF Te following updates Changes Clarification Section 3.7.2 − Clarification on "0" value for ConversionRatio Update on Increase the Transaction Time Precision ■ Section 3.10.1 − Update trade time precision from second to microsecond for "TradeTime" data field in Trade (50) message ■ Section 3.10.3 − Update trade time precision from second to
		Revised Edition with the Effective Date Immediate	Update on Introduction of new fields for Bonds Reference Data and change of ETF Product Type in Security Definition (11) Section 3.7.2 − Add new Bonds specific fields: FaceValue, DecimalsInFaceValue, FaceValueCurrency, MaturityDate and InvestorType Section 3.7.2 − Add new ETF Product Types: 16 − Trust − Equity ETF; 17 − Trust − Fixed Income and Money Market ETF; and 18 − Trust − Commodities ETF Remove ETF Product Type: 5 − Trust − Other ETF Remove ETF Product Type: 5 − Trust − Other ETF Clarification Section 3.7.2 − Clarification on "0" value for ConversionRatio Update on Increase the Transaction Time Precision Section 3.10.1 − Update trade time precision from second to microsecond for "TradeTime" data field in Trade (50) message
		Revised Edition with the Effective Date Immediate	Update on Introduction of new fields for Bonds Reference Data and change of ETF Product Type in Security Definition (11) ■ Section 3.7.2 − Add new Bonds specific fields: FaceValue, DecimalsInFaceValue, FaceValueCurrency, MaturityDate and InvestorType ■ Section 3.7.2 − Add new ETF Product Types: 16 − Trust − Equity ETF; 17 − Trust − Fixed Income and Money Market ETF; and 18 − Trust − Commodities ETF Remove ETF Product Type: 5 − Trust − Other ETF Te following updates Changes Clarification Section 3.7.2 − Clarification on "0" value for ConversionRatio Update on Increase the Transaction Time Precision ■ Section 3.10.1 − Update trade time precision from second to microsecond for "TradeTime" data field in Trade (50) message ■ Section 3.10.3 − Update trade time precision from second to
V1.35	19 Nov 2021	Revised Edition with the Effective Date Immediate 20 Mar 2023	Changes Update on Introduction of new fields for Bonds Reference Data and change of ETF Product Type in Security Definition (11) Section 3.7.2 – Add new Bonds specific fields: FaceValue, DecimalsInFaceValue, FaceValueCurrency, MaturityDate and InvestorType Section 3.7.2 – Add new ETF Product Types: 16 – Trust – Equity ETF; 17 – Trust – Fixed Income and Money Market ETF; and 18 – Trust – Commodities ETF Remove ETF Product Type: 5 – Trust – Other ETF refollowing updates Clarification Section 3.7.2 – Clarification on "0" value for ConversionRatio Update on Increase the Transaction Time Precision Section 3.10.1 – Update trade time precision from second to microsecond for "TradeTime" data field in Trade (50) message Section 3.10.3 – Update trade time precision from second to microsecond for "TradeTime" data field in Trade Ticker (52) message
		Revised Edition with the Immediate 20 Mar 2023 Revised Edition with the Immediate	Update on Introduction of new fields for Bonds Reference Data and change of ETF Product Type in Security Definition (11) Section 3.7.2 – Add new Bonds specific fields: FaceValue, DecimalsInFaceValue, FaceValueCurrency, MaturityDate and InvestorType Section 3.7.2 – Add new ETF Product Types: 16 – Trust – Equity ETF; 17 – Trust – Fixed Income and Money Market ETF; and 18 – Trust – Commodities ETF Remove ETF Product Type: 5 – Trust – Other ETF Refollowing updates Clarification Section 3.7.2 – Clarification on "0" value for ConversionRatio Update on Increase the Transaction Time Precision Section 3.10.1 – Update trade time precision from second to microsecond for "TradeTime" data field in Trade (50) message Section 3.10.3 – Update trade time precision from second to microsecond for "TradeTime" data field in Trade Ticker (52) message
V1.35	19 Nov 2021	Revised Edition with the Effective Date 20 Mar 2023 Revised Edition with the Effective Date	Update on Introduction of new fields for Bonds Reference Data and change of ETF Product Type in Security Definition (11) Section 3.7.2 – Add new Bonds specific fields: FaceValue, DecimalsInFaceValue, FaceValueCurrency, MaturityDate and InvestorType Section 3.7.2 – Add new ETF Product Types: 16 – Trust – Equity ETF; 17 – Trust – Fixed Income and Money Market ETF; and 18 – Trust – Commodities ETF Remove ETF Product Type: 5 – Trust – Other ETF Refollowing updates Changes Clarification Section 3.7.2 – Clarification on "0" value for ConversionRatio Update on Increase the Transaction Time Precision Section 3.10.1 – Update trade time precision from second to microsecond for "TradeTime" data field in Trade (50) message Section 3.10.3 – Update trade time precision from second to microsecond for "TradeTime" data field in Trade Ticker (52) message Refollowing updates Changes
V1.35	19 Nov 2021	Revised Edition with the Immediate 20 Mar 2023 Revised Edition with the Immediate	Update on Introduction of new fields for Bonds Reference Data and change of ETF Product Type in Security Definition (11) Section 3.7.2 – Add new Bonds specific fields: FaceValue, DecimalsInFaceValue, FaceValueCurrency, MaturityDate and InvestorType Section 3.7.2 – Add new ETF Product Types: 16 – Trust – Equity ETF; 17 – Trust – Fixed Income and Money Market ETF; and 18 – Trust – Commodities ETF Remove ETF Product Type: 5 – Trust – Other ETF Refollowing updates Clarification Section 3.7.2 – Clarification on "0" value for ConversionRatio Update on Increase the Transaction Time Precision Section 3.10.1 – Update trade time precision from second to microsecond for "TradeTime" data field in Trade (50) message Section 3.10.3 – Update trade time precision from second to microsecond for "TradeTime" data field in Trade Ticker (52) message refollowing updates Changes Update on Introduction of SPAC Shares and SPAC Warrants
V1.35	19 Nov 2021	Revised Edition with the Effective Date 20 Mar 2023 Revised Edition with the Effective Date	Update on Introduction of new fields for Bonds Reference Data and change of ETF Product Type in Security Definition (11) Section 3.7.2 – Add new Bonds specific fields: FaceValue, DecimalsInFaceValue, FaceValueCurrency, MaturityDate and InvestorType Section 3.7.2 – Add new ETF Product Types: 16 – Trust – Equity ETF; 17 – Trust – Fixed Income and Money Market ETF; and 18 – Trust – Commodities ETF Remove ETF Product Type: 5 – Trust – Other ETF Refollowing updates Changes Clarification Section 3.7.2 – Clarification on "0" value for ConversionRatio Update on Increase the Transaction Time Precision Section 3.10.1 – Update trade time precision from second to microsecond for "TradeTime" data field in Trade (50) message Section 3.10.3 – Update trade time precision from second to microsecond for "TradeTime" data field in Trade Ticker (52) message Refollowing updates Changes
V1.35	19 Nov 2021	Revised Edition with the Effective Date 20 Mar 2023 Revised Edition with the Effective Date	Update on Introduction of new fields for Bonds Reference Data and change of ETF Product Type in Security Definition (11) Section 3.7.2 - Add new Bonds specific fields: FaceValue, DecimalsInFaceValue, FaceValueCurrency, MaturityDate and InvestorType Section 3.7.2 - Add new ETF Product Types: 16 - Trust - Equity ETF; 17 - Trust - Fixed Income and Money Market ETF; and 18 - Trust - Commodities ETF Remove ETF Product Type: 5 - Trust - Other ETF Period
V1.35	19 Nov 2021	Revised Edition with the Effective Date 20 Mar 2023 Revised Edition with the Effective Date	Changes
V1.35	19 Nov 2021	Revised Edition with the Effective Date 20 Mar 2023 Revised Edition with the Effective Date	Update on Introduction of new fields for Bonds Reference Data and change of ETF Product Type in Security Definition (11) Section 3.7.2 - Add new Bonds specific fields: FaceValue, DecimalsInFaceValue, FaceValueCurrency, MaturityDate and InvestorType Section 3.7.2 - Add new ETF Product Types: 16 - Trust - Equity ETF; 17 - Trust - Fixed Income and Money Market ETF; and 18 - Trust - Commodities ETF Remove ETF Product Type: 5 - Trust - Other ETF Period

V1.35b	28 Jan 2022	Revised Edition with the following updates
		Effective Date Changes
		21 Mar 2022 Include more index in the Index Feed Appendix A – Add Index Code for the following new index: a) 0215000 - HSI ESG Enhanced Index
V1.35c	30 May 2022	Revised Edition with the following updates Effective Date Changes
		13 Jun 2022 Remove indices in the Index Feed Appendix A – Remove Index Codes for the following indices: a) RXYH - TR/HKEX RXY Global CNH b) RXYY - TR/HKEX RXY Global CNY c) RXYRH - TR/HKEX RXY Reference CNH d) RXYRY - TR/HKEX RXY Reference CNY
V1.36	24 Apr 2023	Revised Edition with the following updates
		Effective Date Changes
		Immediate Housekeeping Sections 1.1, Appendix A – Remove the wording "HKEX-IS" and added description for target readers Section 1 - Add description for target readers
V1.37	15 Aug 2023	Revised Edition with the following updates
V 1.37	15 Aug 2023	Effective Date Changes
		Immediate Housekeeping Sections 3.10.1 and 3.10.3 – Remove Note 1 as trade time precision in microsecond is already effective
		25 Sep 2023 Remove HKEX Gold Futures Indices Sections 2.2.2 and 2.2.3 – Update the shutdown time Section 3.13.1 & Appendix A – Remove HKEX Gold Futures Indices HKGDUER - HKEX USD Gold Futures – Excess Return Index HKGDUTR - HKEX USD Gold Futures – Total Return Index HKGDUSP - HKEX USD Gold Futures – Spot Price Index HKGDRER - HKEX CNH Gold Futures – Excess Return Index HKGDRTR - HKEX CNH Gold Futures – Total Return Index HKGDRSP - HKEX CNH Gold Futures – Spot Price Index
V/4 20	10 Amril 2024	Deviced Edition with the fellowing undates
V1.38	12 April 2024	Revised Edition with the following updates Effective Date Changes
		Upon the implementation of Adjustment to Stock Connect Data Section 3.1.1 – Indicate possible NULL value in Stock Connect Data Section 3.14.1 – Further elaboration of the Stock Connect Daily Quota Balance (80) message Connect Data Dissemination Changes Update on the Adjustment to Stock Connect Data Dissemination Section 3.14.1 – Further elaboration of the Stock Connect Daily Quota Balance (80) message Section 3.14.2 – Further elaboration and remove Northbound Buy Turnover and Northbound Sell Turnover in Stock Connect Market Turnover (81) message
V1.39	21 June 2024	Revised Edition with the following updates
		Effective Date Changes
		22 Jul 2024 Include more index in the Index Feed Appendix A − Add Index Code for the following new index: CESCPD - CES CRIC Leading Mainland Property Developer Index CESFHY - CES Forecast High Dividend Yield Index
V1.40	18 October 2024	Revised Edition with the following updates
		Effective Date By June 2025 (Upon the launch of single tranche multiple counter arrangement) Changes Introduction of Single Tranche Multiple Counter Arrangement Section 3.7.2 – Add a new field "DomainStmtSecurityCode" in Security Definition (11) message

V1.41	15 Nov 2024	Revised Edition with the	e following update
		Effective Date	Change
		Immediate	Sections 3.4.2 – Update the wordings for the arrangement of clearing cached data to align with Developer's Guide
		16 Dec 2024	Include more index in the Index Feed Appendix A – Add Index Code for the following new index: 0216200 – Hang Seng HKEX Stock Connect China Enterprises Index
V1.42	19 Dec 2024	Revised Edition with the	e following undates
V 1.1.2	10 200 202 1	Effective Date	Changes
		Immediate	Changes of index name in the Index Feed ■ Appendix A – Index name change for the following indexes: a) CES CRIC Leading Mainland Property Developer Index is renamed as CES China Mainland Property Developer Index b) CSI HK Mainland Enterprises 50 Index is renamed as CSI Hong Kong Mainland Enterprises 50 Index c) CSI Hong Kong Listed Tradable Mainland Real Estate Index is renamed as CSI Hong Kong Connect Mainland Real Estate Index
V1.43	7 Mar 2025	Revised Edition with the Effective Date Mid 2025 (Upon the launch of reduction of minimum spreads)	c following updates Changes Updates for Reduction of Minimum Spreads Section 3.7.2 - Add new spread table code in Security Definition (11) message: 06 - Part E

CONTENTS

Contents

DOCUMEN	NT HISTORY	
CONTENTS	S	1
1. INTE	RODUCTION	1
1.1	Purpose	13
1.2	READING GUIDE	13
1.3	SUMMARY TABLE	
1.4	Scope of Information	
2. SYS1	TEM OVERVIEW	1
2.1	Scope	11
2.1.1	Multicast	
2.1.2	Dual Multicast Channels	
2.1.3	Recovery Mechanisms	
2.2	Session Management	1
2.2.1	Start of Day	
2.2.2	Normal Transmission	
2.2.3	End of Day	
2.2.4	Error Recovery	
2.3	Trading Sessions	1
2.4	RACE CONDITIONS	17
3. MES	SSAGE FORMATS	1
3.1	Data Types	18
3.1.1	Null Values	
3.1.2	Currency Values	
3.2	PACKET STRUCTURE	19
3.3	Packet Header	20
3.4	CONTROL MESSAGES	20
3.4.1	Heartbeat	
3.4.2	Sequence Reset (100)	20
3.4.3	Disaster Recovery Signal (105)	
3.5	RETRANSMISSION	
3.5.1	Logon (101)	
3.5.2	Logon Response (102)	
3.5.3	Retransmission Request (201)	
3.5.4	Retransmission Response (202)	
3.6	Refresh	
3.6.1	Refresh Complete (203)	24
3.7	REFERENCE DATA	24
3.7.1	Market Definition (10)	
3.7.2	Security Definition (11)	
3.7.3	Liquidity Provider (13)	

	DURING PRE-OPENING SESSION	70
	- REFERENCE PRICE, PRICE BAND FOR ORDER INPUT, INDICATIVE EQUILIBRIUM PRICE AND ORDER	00
	NG INDEX REPORT	
	REGATE ORDER BOOK MANAGEMENT	
4.4	Refresh service	57
4.3	RETRANSMISSION SERVICE	
4.2	LINE ARBITRATION	
4.1	GAP DETECTION	
4. RECO	VERY	
	Stock Connect Market Turnover (81)	
3.14.1	Stock Connect Daily Quota Balance (80)	50
3.13.2 3.14	Index Data (71) STOCK CONNECT DATA	
3.13.1	Index Definition (70)	
3.13	INDEX DATA	
3.12.1	News (22)	
3.12	News	46
3.11.2 3.11.3	Yield (44)	
3.11.1 3.11.2	Statistics (60)	
3.11	VALUE ADDED DATA	
3.10.8	VCM Trigger (23)	4
3.10.7	Reference Price (43)	
3.10.5 3.10.6	Nominal Price (40) Indicative Equilibrium Price (41)	
3.10.4	Closing Price (62)	
3.10.3	Trade Ticker (52)	40
3.10.1 3.10.2	Trade (50)	
3.10 <i>3.10.1</i>	Trade (50)	
3.9.8	Order Imbalance (56)	
3.9.7	Broker Queue (54)	
3.9.6	Aggregate Order Book Update (53)	35
3.9.5	Delete Odd Lot Order (34)	
3.9.3 3.9.4	Add Odd Lot Order (33)	
3.9.2	Modify Order (31) Delete Order (32)	
3.9.1	Add Order (30)	32
3.9	Order Book Data	32
3.8.2	Security Status (21)	
3.8 <i>3.8.1</i>	STATUS DATA	
3.7.4	Currency Rate (14)	
271	Company Data (14)	2/

1. INTRODUCTION

1.1 PURPOSE

The target readers of this document are the technical personnel of Market Data Vendors, End-Users, Application Service Providers ("ASPs") and Independent Software Vendors ("ISVs") of HKEX Orion Market Data Platform – Securities Market & Index Datafeeds ("OMD-C").

This document specifies the Binary interface of the OMD-C.

This document is the Transmission Specification(s) of the relevant Datafeed(s) under your Market Data Vendor Licence Agreement, Market Data End-User Licence Agreement or Market Data Application Service Provider Licence Agreement ("Licence Agreement"). Please refer to Section 1.2, Section 1.3 and Section 1.4 for the information applicable to the Datafeed(s) under your Licence Agreement.

HKEX endeavors to ensure the accuracy and reliability of the information provided in this interface specification, but takes no responsibility for any errors or omissions or for any losses arising from decisions, action, or inaction based on this information. The Licensee shall not use such interface specifications for any purpose other than as expressly permitted under the Licence Agreement. No part of this document may be copied, distributed, transmitted, transcribed, stored in a retrieval system, translated into any human or computer language, or disclosed to third parties without written permission.

1.2 READING GUIDE

The chapters following this introduction are:

Chapter 2: System Overview

Chapter 3: Message Formats

Chapter 4: Recovery

Chapter 5: Aggregated Order Book Management

Appendix A: List of Indices under OMD Index

All chapters and appendices except Chapter 3 and Appendix A are applicable to all Datafeeds unless otherwise specified. In Chapter 3, there are indications* in individual sections/sub-sections for their applicability to individual Datafeeds, and Appendix A is applicable to OMD Index only. The information is also summarised in Section 1.3 Summary Table.

* Example

Section	OMD Securities Standard (SS)	OMD Securities Premium (SP)	OMD Securities FullTick (SF)	OMD Index (Index)
3.3				

1.3 SUMMARY TABLE

Section	Message Format	OMD Securities Standard (SS)	OMD Securities Premium (SP)	OMD Securities FullTick (SF)	OMD Index (Index)
3.1	Data Types	•	•	•	•
3.2	Packet Structure	•	•	•	•
3.3	Packet Header	•	•		•
3.4	Control Messages	•	•	•	•
3.5	Retransmission	•	•	•	•
3.6	Refresh	•	•	•	•

3.7	Reference Data		•	•	
3.8	Status Data		•	•	
3.9.1	Add Order (30)			•	
3.9.2	Modify Order (31)			•	
3.9.3	Delete Order (32)				
3.9.4	Add Odd Lot Order (33)	A	A	A	
3.9.5	Delete Odd Lot Order (34)	A	A	A	
3.9.6	Aggregate Order Book Update (53)		•		
3.9.7	Broker Queue (54)		A	A	
3.9.8	Order Imbalance (56)		•	•	
3.10.1	Trade (50)				
3.10.2	Trade Cancel (51)		•		
3.10.3	Trade Ticker (52)				
3.10.4	Closing Price (62)		•		
3.10.5	Nominal Price (40)		•		
3.10.6	Indicative Equilibrium Price (41)		•	•	
3.10.7	Reference Price (43)				
3.10.8	VCM Trigger (23)				
3.11.1	Statistics (60)				
3.11.2	Market Turnover (61)	•	•		
3.11.3	Yield (44)	•			
3.12	News				
3.13	Index Data				•
3.14	Stock Connect Data	<u> </u>	A	A	
<u> </u>			1	I .	1

The information supplied in the corresponding sub-section applies to the Datafeed(s)

1.4 SCOPE OF INFORMATION

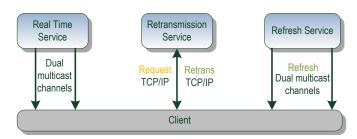
HKEX Orion Market Data Platform – Securities Market & Index Datafeed Products ("OMD-C") provides real time trading information of all instruments listed and traded on the securities market, indices and market information to the Licensees.

[▲] Complimentary service to the Datafeed(s).

2. SYSTEM OVERVIEW

2.1 SCOPE

Figure 1: Access to Market Data



OMD provides market data represented in an efficient binary message format for all instruments listed on the Securities Market. It has been designed for high throughput and low latency.

2.1.1 Multicast

Messages are published in a one-to-many fashion using the IP multicast and UDP transport protocols. Multicast is not a connection-oriented protocol. Data is sent strictly in one direction from server to clients.

2.1.2 **Dual Multicast Channels**

Due to the inherently unreliable nature of the UDP transport, packets may be lost or delivered out-of-order. To mitigate the risk of packet loss, the messages are duplicated and sent over two separate multicast channels (dual channels). Technically, a multicast channel corresponds to a multicast group.

Each pair of dual multicast channels has a unique identifier, which is referred to as the ChannellD.

More details regarding the configuration parameters (including IP addresses, port numbers corresponding to the multicast channels) will be found in a Connectivity Guide which will be provided at a later stage.

2.1.3 Recovery Mechanisms

OMD provides two recovery mechanisms:

- A retransmission server provides on request gap-fill retransmission of lost messages. The retransmission requests and gap-fill replies are point-to-point (TCP/IP connection).
- A refresh server provides snapshots of the market state at regular intervals throughout the business day. Snapshots are sent using multicast on separate channels for the real time messages.

2.2 Session Management

Each multicast channel maintains its own session. A session is limited to one business day. During this day the message sequence number is strictly increasing and therefore unique within the channel.

OMD-C does not operate on non-trading days of the Hong Kong Securities Market except those days when there are real-time index data calculated and disseminated by the index compiler. HKEX may perform system testing on Saturdays, Sundays or days when OMD-C is not in operation. Clients should treat data transmitted via OMD-C on those days as non production data and disregard them.

2.2.1 Start of Day

Housekeeping and system maintenance work may take place overnight until 6:00am. In this regard, Clients are advised to make connection to OMD Securities Market ("OMD-C") at or after 6:00am every business day to ensure that the data received from OMD-C are good for the start of the day. Please also refer to the OMD-C Developer's Guide for more information.

On each channel the first message at the start of the business day is the Sequence Reset message. The Sequence Reset message carries sequence number 1. On receipt of this message, the client must clear all cached data for all instruments.

The reference data for all markets, securities, liquidity providers and currency rates is published each day shortly after the start of day.

If a client starts listening after the start of business day and misses the Sequence Reset message and reference data, it must use the refresh service to recover and synchronize with the real time channels.

2.2.2 Normal Transmission

Normal order and trade message transmission in Securities Market Datafeed Products channels (i.e. SS, SP & SF) is expected between when the market opens for trading and when the market is closed. OMD will normally stop sending messages (including heartbeats) on all real-time and refresh channels around 6:30pm.

Heartbeats are sent around every 2 seconds on each channel whenever there is no activity.

2.2.3 End of Day

OMD will normally be shutdown after 9:00 p.m. The shutdown time and the message stop sending time, however, are not rigid and the Exchange has the right to adjust this time according to the different trading situations.

2.2.4 Error Recovery

2.2.4.1 System Component Failure

In OMD, below contents are supplied by the component in an active-standby configuration. Both Line A and B are supplied by the same system component. If the system component fails and requires a failover, there will be a short interruption in multicast dissemination from **both** Line A and Line B.

Applicable datafeed(s) is marked with []

Content	OMD Securities	OMD Securities	OMD Securities	OMD Index
	Standard (SS)	Premium (SP)	FullTick (SF)	(Index)
Reference Data				
Trading Session Status		•		
Security Status				
Order Book Data				
Trade and Price Data				
Yield				
Statistics				
Market Turnover		•		
News				
Index Data ¹				
Stock Connect Data ²	A	A	A	
Conflated Broker Queue ³		A	A	
Odd Lot Order Book Data ⁴				

▲ Note 1, 2, 3, 4: Complimentary service to the Datafeed(s).

Below contents are supplied by the component in an active-active configuration. Line A and Line B are supplied by different system component independently and so line arbitration will allow the client to continue receiving messages – see section 4

for more information about recovery. If a system component fails and requires a failover, there will be a short interruption in multicast dissemination in **either** Line A or Line B.

Applicable datafeed(s) is marked with []

Content	OMD Securities	OMD Securities	OMD Securities	OMD Index
	Standard (SS)	Premium (SP)	FullTick (SF)	(Index)
Reference Data				
Trading Session Status				
Security Status Data		•		
Order Book Data		•		
Trade and Price Data		•		
Yield		•		
Statistics		•		
Market Turnover				
News		•		
Index Data ¹				
Stock Connect Data ²				
Conflated Broker Queue ³				
Odd Lot Order Book Data ⁴	A	A	A	

▲ Note 1, 2, 3, 4: Complimentary service to the Datafeed(s).

2.2.4.2 Disaster Recovery

In the unlikely event of a disaster recovery situation at the primary site, OMD at the disaster recovery (DR) site will take up servicing.

During the interruption, there might only be heartbeat available or no data will be sent including heartbeats.

A Disaster Recovery (DR) Signal message indicating the DR status will also be sent on its dedicated channel when OMD is ready – see section 3 for more information about the DR Signal message.

IP addresses and ports that have been provided for the disaster site's retransmission service should be used. See Connectivity Guide for more details.

2.3 TRADING SESSIONS

Normally, trading is conducted in auction trading session(s) and continuous trading session(s) every trading day. However, there are situations where there is only half day trading with fewer trading session(s) (Christmas eve, New Year eve and Chinese New Year eve), or a trading session is suspended due to a typhoon etc. OMD is not affected by the number of trading sessions and will continue to provide real time data as long as the Exchange's trading system is available.

2.4 RACE CONDITIONS

The information supplied in this section does not apply to OMD Index.

Due to the nature of the exchange matching system the real time order/trade data and reference data are disseminated via separate channels so users need to be aware that there is a race condition.

As an example the Trading Session Status (20) messages and market activity are decoupled; e.g. for a short time after a TradingSesStatus of "Halted" is reported realtime data for that same market may continue to arrive.

3. MESSAGE FORMATS

3.1 DATA TYPES

The information supplied in this section and its sub-sections applies to the Datafeed(s) marked with []

Section	OMD Securities Standard (SS)	OMD Securities Premium (SP)	OMD Securities FullTick (SF)	OMD Index (Index)
3.1				•

The following table lists all the data types used by OMD.

Format	Description
String	ASCII characters which are left aligned and padded with spaces, unless otherwise specified
Uint8	8 bit unsigned integer
Uint16	Little-Endian encoded 16 bit unsigned integer
Uint32	Little-Endian encoded 32 bit unsigned integer
Uint64	Little-Endian encoded 64 bit unsigned integer
Int16	Little-Endian encoded 16 bit signed integer
Int32	Little-Endian encoded 32 bit signed integer
Int64	Little-Endian encoded 64 bit signed integer
Binary	Unicode encoding used for Chinese characters

3.1.1 Null Values

From time to time certain fields cannot be populated and specific values are used to represent null. This is currently used within Int64 fields of the Index Data (71) message, Stock Connect Daily Quota Balance (80) and Stock Connect Market Turnover (81). It could be used at all Int64 fields.

Data Type	Null Representation	Example of Usage
Int64	0x8000000000000000 (Hex 2's complement) or -9223372036854775808 (Decimal)	HighValue, LowValue of Index Data (71) DailyQuotaBalance of Stock Connect Daily Quota Balance (80) Buy Turnover and Sell Turnover of Stock Connect Market Turnover (81)

3.1.2 Currency Values

Please refer to the Third Schedule of Rules of the Exchange in HKEX website for possible ISO-4217 Currency Codes used in OMD-C. Apart from the Currency Codes listed in the aforesaid Schedule, OMD-C will also use the Currency Code listed below:

Currency Code	Currency
CNH	Chinese Renminbi (Offshore)

HKEX may add or delete currency code(s), whenever applicable, in the future.

3.2 PACKET STRUCTURE

The information supplied in this section and its sub-sections applies to the Datafeed(s) marked with []

Section	OMD Securities	OMD Securities	OMD Securities	OMD Index
	Standard (SS)	Premium (SP)	FullTick (SF)	(Index)
3.2				

Multicast packets are structured into a common packet header followed by zero or more messages. Messages within a packet are laid out sequentially, one after another without any spaces between them.

Packet Header	Message 1	Message 2		Message n
---------------	-----------	-----------	--	-----------

The maximum length of a packet is 1500 bytes which includes the multicast headers, Packet Header and Messages.

The packet header provides information including the total packet length, the number of messages within the packet, the sequence number of the first message and a send timestamp.

A packet will only ever contain complete messages. A single message will never be fragmented across packets.

The format of each message within a packet will vary according to message type. However, regardless of the message type, each message will start with a two-byte message size (MsgSize) followed by a two-byte message type (MsgType). These are described in the following table.

Table 1: MsgSize and MsgType Fields

Field	Format	Len	Description
MsgSize	Uint16	2	Message length (including this field)
MsgType	Uint16	2	Type of message. The valid values for MsgType are below: Sequence Reset (100) Logon (101) Logon Response (102) Disaster Recovery Signal (105) Retransmission Request (201) Retransmission Response (202) Refresh Complete (203) Market Definition (10) Security Definition (11) Liquidity Provider (13) Currency Rate (14) Trading Session Status (20) Security Status (21) Add Order (30) Modify Order (31) Delete Order (31) Delete Order (32) Add Odd Lot Order (34) Aggregate Order Book Update (53) Broker Queue (54) Order Imbalance (56) Trade (50) Trade Cancel (51) Trade Ticker (52) Closing Price (62) Nominal Price (40) Indicative Equilibrium Price (41) Reference Price (43)

Field	Format	Len	Description
			VCM Trigger (23) Statistics (60) Market Turnover (61) Yield (44) News (22) Index Definition (70) Index Data (71) Stock Connect Daily Quota Balance (80) Stock Connect Market Turnover (81)

3.3 PACKET HEADER

The information supplied in this section and its sub-sections applies to the Datafeed(s) marked with []

			1 /	2 2
Section	OMD Securities Standard (SS)	OMD Securities Premium (SP)	OMD Securities FullTick (SF)	OMD Index (Index)
3.3	•	•	•	•

All packets will begin with a common packet header.

Offset	Field	Format	Len	Description
0	PktSize	Uint16	2	Size of the packet (including this field)
2	MsgCount	Uint8	1	Number of messages included in the packet
3	Filler	String	1	
4	SeqNum	Uint32	4	Sequence number of the first message in the packet
8	SendTime	Uint64	8	The number of nanoseconds since midnight Coordinated Universal Time (UTC) of January 1, 1970, precision is provided to the nearest millisecond
Packet length		16		

3.4 CONTROL MESSAGES

The information supplied in this section and its sub-sections applies to the Datafeed(s) marked with []

Section	OMD Securities Standard (SS)	OMD Securities Premium (SP)	OMD Securities FullTick (SF)	OMD Index (Index)
3.4	•	•	•	•

3.4.1 Heartbeat

Heartbeats consist of a packet header with MsgCount set to 0. They do not carry a sequence number and therefore do not increment the sequence number of the multicast channel. SeqNum is set to the sequence number of the previous message sent on the channel.

The Heartbeat message will be identical for all the services.

3.4.2 Sequence Reset (100)

The Sequence Reset message is sent on each multicast channel at start of day. It may also be sent when there is a need for the rectification of stock reference data before market open.

The client must ignore the sequence number of the Sequence Reset message itself, and set the next expected sequence number to NewSeqNo. The client may receive multiple sequence reset messages from all channels. Whenever the

Sequence Reset message is received, clients must clear all cached data for all instruments received from the channels and then subscribe to the refresh channels to receive the current state of the market.

Message Fields

Offset	Field	Format	Len	Description	Values
0	MsgSize	Uint16	2	Size of the message	
2	MsgType	Uint16	2	Type of message	100 Sequence Reset
4 NewSeqNo Uint32		Uint32	4	New sequence number	Always set to 1
Total Length			8		

3.4.3 Disaster Recovery Signal (105)

The Disaster Recovery (DR) Signal message is sent on a dedicated multicast channel (DR channel) whenever a site failover scenario is triggered: (1) HKEX Primary Data Center failure that requires to bring up OMD-C at the Secondary Data Center, or (2) Orion Trading Platform – Securities Market (OTP-C) failure that requires OTP-C to be bought up at the Secondary Data Center. In normal situation, including OMD-C node failover, the dedicated DR channel only carries Heartbeat till end of business day.

When site failover begins, DR Signal is sent with "DRStatus=1" indicating that the DR process has been activated. Clients should then clear all cached market data and prepare their own system for the site failover. When the site failover process finishes, DR Signal will be sent with "DRStatus=2" thereupon clients could start rebuild the latest market image from the refresh service. The same DR Signal will be sent periodically until end of business day.

Message Fields

Offset	Field	Format	Len	Description	Values
0	MsgSize	Uint16	2	Size of the message	
2	MsgType	Uint16	2	Type of message	105 DR Message
4	DRStatus	Uint32	4	Status during site failover	1 DR in progress 2 DR completed
Total Length			8		

3.5 RETRANSMISSION

The information supplied in this section and its sub-sections applies to the Datafeed(s) marked with []

	Section	OMD Securities	OMD Securities Premium (SP)	OMD Securities	OMD Index
		Standard (55)	Premium (SP)	FullTick (SF)	(index)
	3.5				

Refer to Retransmission service for details on the retransmission messages.

Note that when the Logon (101) or Retransmission Request (201) messages are sent to the OMD server, the client must also include a packet header as shown below:

Offset	Field	Format	Len	Values	Notes
0	PktSize	Uint16	2	32	16 bytes for this header plus 16 bytes for either the Logon (101) or Retransmission Request (201) message

Offset	Field	Format	Len	Values	Notes
2	MsgCount	Uint8	1	1	One message only
3	Filler	String	1		Empty Filler
4	SeqNum	Uint32	4	0	The field is not used
8	SendTime	Uint64	8	0	The field is not used

After this header, the fields for either Logon (101) or Retransmission Request (201) should follow.

Also note that the same header is used by the RTS server when sending either Logon Response (102) or Retransmission Response (202) messages to clients. Again in this case the SeqNum and SendTime fields are not relevant and can be discarded.

3.5.1 Logon (101)

The Logon message enables client authentication. This is not required for multicast channels and is only used to for retransmission requests.

Normal operation: Client sends a Logon message containing username to the OMD, which responds with a Logon Response message with the SessionStatus set to 0 (Session Active).

Message Fields

Offset	Field	Format	Len	Description	Values
0	MsgSize	Uint16	2	Size of the message	
2	MsgType	Uint16	2	Type of message	101 Logon
4	Username	String	12	Username to log on, padded with binary null characters	
Total Length			16		

3.5.2 Logon Response (102)

Offset	Field	Format	Len	Description	Values
0	MsgSize	Uint16	2	Size of the message	
2	MsgType	Uint16	2	Type of message	102 Logon Response
4	SessionStatus	Uint8	1	Status of the session	 Session Active Invalid username or IP Address User already connected
5	Filler	String	3		
Total Length			8		

3.5.3 Retransmission Request (201)

Message Fields

Offset	Field	Format	Len	Description	Values
0	MsgSize	Uint16	2	Size of the message	
2	MsgType	Uint16	2	Type of message.	201 Retransmission Request
4	ChannelID	Uint16	2	Multicast Channel ID with which the retransmission relates	
6	Filler	String	2		
8	BeginSeqNum	Uint32	4	Beginning of sequence	
12	EndSeqNum	Uint32	4	Message sequence number of last message in range to be resent	
Total Lei	Total Length				

3.5.4 Retransmission Response (202)

Message Fields

Offset	Field	Format	Len	Description	Values	
0	MsgSize	Uint16	2	Size of the message		
2	MsgType	Uint16	2	Type of message	202	Retransmission Response
4	ChannelID	Uint16	2	Multicast Channel ID with which the retransmission relates		
6	RetransStatus	Uint8	1	Status of the Retransmission response	0 1 2 100	Request accepted Unknown/Unauthorized channel ID Messages not available Exceeds maximum sequence range Exceeds maximum requests in a day
7	Filler	String	1			
8	BeginSeqNum	Uint32	4	Beginning of sequence		
12	EndSeqNum	Uint32	4	Message sequence number of last message in range to be resent		
Total Ler	ngth		16			

3.6 REFRESH

The information supplied in this section and its sub-sections applies to the Datafeed(s) marked with [•]

 The information supplied in this section and its sub-sections applies to the bataleed(s) marked with [•]								
Section	OMD Securities	OMD Securities	OMD Securities OMD Securities					
	Standard (SS)	Premium (SP)	FullTick (SF)	(Index)				
3.6								

Refer to Refresh service for details on the Refresh Complete message.

3.6.1 Refresh Complete (203)

This message is published to mark the end of a refresh.

Message Fields

Offset	Field	Format	Len	Description	Values
0	MsgSize	Uint16	2	Size of the message	
2	MsgType	Uint16	2	Type of message	203 Refresh Complete
4	LastSeqNum	Uint32	4	Sequence number with which the refresh is synchronized	Numerical
Total Length		8			

3.7 REFERENCE DATA

The information supplied in this section and its sub-sections applies to the Datafeed(s) marked with [•]

Section	OMD Securities	OMD Securities	OMD Securities	OMD Index
	Standard (SS)	Premium (SP)	FullTick (SF)	(Index)
3.7				

3.7.1 Market Definition (10)

The Market Definition message is generated at the start of the business day for each market segment.

Message Fields

Offset	Field	Format	Len	Description	Values
0	MsgSize	Uint16	2	Size of the message	
2	MsgType	Uint16	2	Type of message	10 Market Definition
4	MarketCode	String	4	Market segment identifier	MAIN GEM NASD ETS
8	MarketName	String	25	Market segment name	Alphanumerical
33	CurrencyCode	String	3	Base currency code of the market segment	See Currency Values in section 3.1.2 for full details.
36	NumberOfSecurities	Uint32	4	Number of securities within the market segment	
Total Length		40			

3.7.2 Security Definition (11)

This Security Definition message contains all the reference data for a security.

Security Definition messages may be received intraday – for example the 'FreeText' field may be updated during the day.

Offset	Field	Format	Len	Description	Values
0	MsgSize	Uint16	2	Size of the message	
2	MsgType	Uint16	2	Type of message.	11 Security Definition
4	SecurityCode	Uint32	4	Uniquely identifies a security available for trading	5 digit security codes with possible values 1 – 99999
8	MarketCode	String	4	Market segment identifier	MAIN GEM NASD ETS
12	ISINCode	String	12	ISIN code of the security.	
24	InstrumentType	String	4	Instrument type of the security	BOND Bonds EQTY Equities TRST Trusts WRNT Warrants & Structured products
28	ProductType	Uint8	1	Product type of the security	Equity 1 Equity - Ordinary Shares 2 Equity - Preference Shares 6 Equity - Rights 7 Equity - Depository Receipt (HDR) - Ordinary Shares 12 Equity - Depository Receipt (HDR) - Preference Shares 24 Equity - SPAC Shares Warrant 3 Warrant - Derivative Warrant (DW) 11 Warrant - Callable Bull/Bear Contract (CBBC) 13 Warrant - Equity Warrant 14 Warrant - Equity Linked Instrument (ELI) 15 Warrant - Inline Warrant 21 Warrant - SPAC Warrants Bond 4 Bond - Debt Security Trust 8 Trust - Real Estate Investment Trust (REIT) 9 Trust - Other Unit Trusts 10 Trust - Leveraged and Inverse Product (LIP) 16 Trust - Equity ETF 17 Trust - Fixed Income and Money Market ETF 18 Trust - Commodities ETF 99 Others - None of the above
29	Filler	String	1		
30	SpreadTableCode	String	2	Spread table code of the security.	01 Part A* 03 Part B*

Offset	Field	Format	Len	Description	Values
					 O4 For Inline Warrant (same as Part A up to and include HK\$ 1.00 as per SEHK) O5 Part D* O6 Part E* * Spread table as per Second Schedule of Rules of the Exchange
32	SecurityShortName	String	40	Security short name	
72	CurrencyCode	String	3	Currency code of the security	See Currency Values in section 3.1.2 for full details.
75	SecurityNameGCCS	Binary	60	Security name in Traditional Chinese using Unicode	Unicode UTF-16LE encoded
135	SecurityNameGB	Binary	60	Security name in Simplified Chinese using Unicode	Unicode UTF-16LE encoded
195	LotSize	Uint32	4	Board lot size for the security	
199	Filler	String	4		
203	PreviousClosingPrice	Int32	4	Previous closing price of the security; or Net asset value (NAV) published by issuer for ETF or L&I Product on the trading day before its first day listing	3 implied decimal places
207	VCMFlag	String	1	Indicates whether Volatility Control Mechanism (VCM) is applicable to the security	VCM applicableVCM not applicable
208	ShortSellFlag	String	1	Indicator for short-sell authorization.	Y Short-sell allowedN Short-sell not allowed
209	CASFlag	String	1	Indicates whether Closing Auction Session (CAS) is applicable to the security	Y CAS applicable N CAS not applicable
210	CCASSFlag	String	1	Indicates whether or not the security is a CCASS security	Y CCASS security Non CCASS security
211	DummySecurityFlag	String	1	Dummy Security Flag.	Dummy securityNormal security
212	Filler	String	1		
213	StampDutyFlag	String	1	Indicator for stamp duty requirement	Stamp duty requiredStamp duty not required
214	Filler	String	1		
215	ListingDate	Uint32	4	Date of security listing	The representation is YYYYMMDD Value is 19000101 for unknown listing date
219	DelistingDate	Uint32	4	Date of security delisting	The representation is YYYYMMDD Value is 0 if no date exists
223	FreeText	String	38	Free text associated to the security	Fixed length array of free text. When there is no free text, spaces will be present instead.
261	Filler	String	62		

Offset	Field	Format	Len	Description	Values
323	POSFlag	String	1	Indicates whether Pre- Opening Session (POS) is applicable to the security	Y POS applicableN POS not applicable
324	POSUpperLimit	Int32	4	Upper price limit of all orders in POS Order Input period, and At-auction Limit sell order in POS No Cancellation and Random Matching periods	3 implied decimal places o means Not available
328	POSLowerLimit	Int32	4	Lower price limit of all orders in POS Order Input period, and At-auction Limit buy order in POS No Cancellation and Random Matching periods	3 implied decimal places o means Not available
332	DomainStmtSecurityCode	Uint32	4	Security code of the corresponding Domain Settlement Counter	5 digit security codes with possible values 1 – 99999 Value is 0 if the security itself is already the domain settlement counter
336	Filler	String	37		
Bonds S	pecific Data				
373	EFNFlag	String	1	EFN Indicator	Y EFN N Non-EFN
374	AccruedInterest	Uint32	4	Accrued interest of the security	3 implied decimal places
378	CouponRate	Uint32	4	Coupon rate of a bond security	3 implied decimal places
382	Filler	String	1		
383	FaceValue	Uint64	8	Face value of a bond security	See DecimalsInFaceValue for the number of decimal places defined 0 Not available
391	DecimalsInFaceValue	Uint8	1	Number of decimal places in Face Value	Not applicable if FaceValue = 0
392	FaceValueCurrency	String	3	Currency code of Face Value	See Currency Values in section 3.1.2 for full details.
395	MaturityDate	Uint32	4	Date of maturity of a bond security	The representation is YYYYMMDD
399	InvestorType	String	1	Investor type of a bond security	R Retail Investor Professional Investor
400	Filler	String	44		
Warrants	and Structured Product specific data	ı			
444	ConversionRatio	Uint32	4	Conversion ratio for Structured Product	3 implied decimal places o means Not available
448	StrikePrice1	Int32	4	Strike price of the security if it has only one strike price, or Lower strike price of the security if it has lower and upper strike prices (i.e. upper strike price not = 0)	3 implied decimal places
452	StrikePrice2	Int32	4	Upper strike price of the security if it has lower and upper strike prices	3 implied decimal places Value is 0 if the securities has only one strike price

Offset	Field	Format	Len	Description	Values
456	MaturityDate	Uint32	4	Date of maturity of a warrant or structured security	The representation is YYYYMMDD
460	CallPutFlag	String	1	Indicator of whether the warrant or structured product is a call or put option	For Derivative Warrant / Inline Warrants: C Call P Put O Others For ELI & CBBC: C Bull P Bear / Rang
461	Style	String	1	Style of the warrant	A American style E European style <b< td=""></b<>
462	Filler	String	2		
464	WarrantType	String	1	Warrant type of the warrant	Normal instrument Exotic instrument Normal instrument Normal instrument
465	CallPrice	Int32	4	Call price for CBBC	See DecimalsInCallPrice for the number of decimal places defined Not available
469	DecimalsInCallPrice	Uint8	1	Number of decimal places in Call Price	Not applicable if CallPrice = 0
470	Entitlement	Int32	4	Entitlement of the warrant	See DecimalsInEntitlement for the number of decimal places defined O Not available
474	DecimalsInEntitlement	Uint8	1	Number of decimal places in Entitlement	Not applicable if Entitlement = 0
475	NoWarrantsPerEntitlement	Uint32	4	Number of warrants per entitlement	Not applicable if Entitlement = 0
479	Filler	String	63		
542	NoUnderlyingSecurities	Uint16	2	Number of underlying securities if the underlying security is defined in Security Definition (11) message	for structured product of which the underlying is not a security defined in Security Definition (11) message for structured product of which the underlying is defined in Security Definition (11) message
544	UnderlyingSecurityCode	Uint32	4	5-digit code identifying the underlying security	
548	Filler	String	4		
Total L	ength	544	+ 8nu		

(nu = value of NoUnderlyingSecurities)

Note

- (1) PreviousClosingPrice may be set to 0, for example on the first day of listing of non-Exchange Traded Products (ETPs) (no existing previous closing price)
- (2) Fields in Bonds Specific Data & Warrants and Structured Product Specific Data should be ignored if they are not applicable to the InstrumentType

3.7.3 Liquidity Provider (13)

The Liquidity Provider message is generated at the start of the business day for securities that have at least one liquidity provider.

Message Fields

Offset	Field	Format	Len	Description	Values
0	MsgSize	Uint16	2	Size of the message	
2	MsgType	Uint16	2	Type of message.	13 Liquidity Provider
4	SecurityCode	Uint32	4	Uniquely identifies a security available for trading	5 digit security codes with possible values 1 – 99999
8	NoLiquidityProviders	Uint16	2	Number of liquidity providers within this message	1 to 50
10	LPBrokerNumber	Uint16	2	Broker number of the liquidity provider	
Total Lei	ngth		10 + 2n _™		

 $(n_T = value of NoLiquidityProviders)$

3.7.4 **Currency Rate (14)**

The Currency Rate message provides the foreign exchange conversion rates between various foreign currencies and the Hong Kong dollar.

The Currency Factor and Currency Rate fields should be interpreted as below:

For example if 1 Euro is valued 10.22 HKD

- Currency Factor will be 0 (1 EUR)
- Currency Rate will be 102200 (4 decimals implied)

For example if 1000 Japanese Yen is worth 90.678 HKD

- Currency Factor will be 3 (1000 JPY)
- Currency Rate will be 906780 (4 decimals implied)

Message Fields

Offset	Field	Format	Len	Description	Values
0	MsgSize	Uint16	2	Size of the message	
2	MsgType	Uint16	2	Type of message	14 Currency Rate
4	CurrencyCode	String	3	Currency code	See Currency Values in section 3.1.2 for full details
7	Filler	String	1		
8	CurrencyFactor	Uint16	2	Currency factor conversion.	A non-zero value <i>n</i> means all price fields for this security should be interpreted as a value equal to the price multiplied by 10"
10	Filler	String	2		
12	CurrencyRate	Uint32	4	Currency rate	Rate, expressed in HKD for one foreign currency unit. 4 decimals implied.
Total Length			16		

3.8 STATUS DATA

The information supplied in this section and its sub-sections applies to the Datafeed(s) marked with []

Section	OMD Securities Standard (SS)	OMD Securities Premium (SP)	OMD Securities FullTick (SF)	OMD Index (Index)
3.8				

3.8.1 Trading Session Status (20)

The Trading Session Status provides information on the status of a market segment. It is sent whenever there is change of trading session.

This message may be sent on a separate multicast channel from order and trade data and therefore may not be synchronized.

Offset	Field	Format	Len	Description	Values
0	MsgSize	Uint16	2	Size of the message	

Offset	Field	Format	Len	Description	Values
2	MsgType	Uint16	2	Type of message	20 Trading Session Status
4	MarketCode	String	4	Market segment identifier	MAIN GEM NASD ETS
8	Filler	String	1		
9	TradingSessionSubID	Uint8	1	Trading session sub-identifier.	100 Not Yet Open (NO) Pre-opening Session: 1 [POS] Order Input (OI) 101 [POS] No Cancellation (NW) 108 [POS] Random Matching (RM) 2 [POS] Order Matching (MA) 7 Blocking (BL) Continuous Trading Session: 3 Continuous trading (CT) Closing Auction Sessions: 105 [CAS] Reference Price Fixing (RP) 5 [CAS] Order Input (OI) 106 [CAS] No Cancellation (NW) 107 [CAS] Random Close (RC) 4 [CAS] Order Matching (MA) Other Sessions: 102 Exchange Intervention (EI) 103 Close (CL) 104 Order Cancel (OC) 0 Day Close (DC)
10	TradingSesStatus	Uint8	1	Status of the current trading session	 Unknown (for NO) Halted (for EI) Pre-Open (for [POS] OI, NW, RM, MA, and BL) Open (for CT and OC) Pre-Close (for [CAS] RP, OI, NW, RC, MA) Closed (for CL) Day Closed (for DC)
11	TradingSesControlFlag	String	1	Indicates how control of trading session and sub-session transitions are performed	O Automatic (Default) 1 Manual (this invalidates the normal schedule for the day)
12	Filler	String	4		
16	StartDateTime	Uint64	8	Start time of the trading status	The number of nanoseconds elapsed since midnight Coordinated Universal Time (UTC) of January 1, 1970, precision is provided to the nearest second. Set to o if no time is available
24	EndDateTime	Uint64	8	End time of the trading status	The number of nanoseconds elapsed since midnight Coordinated Universal Time (UTC) of January 1, 1970, precision is provided to the nearest second

Offset	Field	Format	Len	Description	Values
					Set to o if no time is available
Total Length		32			

3.8.2 Security Status (21)

The Security Status message is generated

- At the start of the business day if the security is not available for trading.
- Whenever a security state changes.

Message Fields

Offset	Field	Format	Len	Description	Values
0	MsgSize	Uint16	2	Size of the message	
2	MsgType	Uint16	2	Type of message	21 Security Status
4	SecurityCode	Uint32	4	Uniquely identifies a security available for trading	5 digit security codes with possible values 1 – 99999
8	SuspensionIndicator	Uint8	1	Indicate whether the security is currently halted/ suspended for trading	2 Trading Halt or Suspend3 Resume
9	Filler	String	3		
Total Ler	Total Length		12		

Note: 'Resume' in Suspension Indicator means the security is now available for trading,

3.9 ORDER BOOK DATA

The full order book information is not available in Pre-Opening Auction Session and Closing Auction Session.

3.9.1 Add Order (30)

The information supplied in this section and its sub-sections applies to the Datafeed(s) marked with [•]

Section	OMD Securities Standard (SS)	OMD Securities Premium (SP)	OMD Securities FullTick (SF)	OMD Index (Index)
3.9.1			•	

The Add Order message is generated when a new order is inserted into the order book. The Orderld is unique per security but will not increment consecutively.

Note for Securities instruments the OrderBookPosition is always set to zero.

Offset	Field	Format	Len	Description	Values
0	MsgSize	Uint16	2	Size of the message	
2	MsgType	Uint16	2	Type of message	30 Add Order

Offset	Field	Format	Len	Description	Values
4	SecurityCode	Uint32	4	Uniquely identifies a security available for trading	5 digit security codes with possible values 1 – 99999
8	Orderld	Uint64	8	Unique identifier for each order performed within the trading day	Values may not be consecutive
16	Price	Int32	4	Price	3 implied decimal places
20	Quantity	Uint32	4	Number of shares	
24	Side	Uint16	2	Side of the order	0 Bid 1 Offer
26	OrderType	String	1	Order type	1 Market 2 Limit
27	Filler	String	1		
28	OrderBookPosition	Int32	4	Order rank information for the order position within the order book for each security	Integer
Total Ler	Total Length		32		

3.9.2 **Modify Order (31)**

The information supplied in this section and its sub-sections applies to the Datafeed(s) marked with [●]

Section	OMD Securities	OMD Securities	OMD Securities	OMD Index
	Standard (SS)	Premium (SP)	FullTick (SF)	(Index)
3.9.2				

The Modify Order message is generated when an existing order identified by the Orderld is modified. The only attribute that can be modified is the quantity.

Note for Securities instruments the OrderBookPosition is always set to zero.

Offset	Field	Format	Len	Description	Values
0	MsgSize	Uint16	2	Size of the message	
2	MsgType	Uint16	2	Type of message	31 Modify Order
4	SecurityCode	Uint32	4	Uniquely identifies a security available for trading	5 digit security codes with possible values 1 - 99999
8	Orderld	Uint64	8	Unique identifier for each order performed within the trading day	Values may not be consecutive
16	Quantity	Uint32	4	Number of shares	
20	Side	Uint16	2	Side of the order	0 Bid 1 Offer
22	Filler	String	2		
24	OrderBookPosition	Int32	4	Order rank information for the order position within the order book for each security	Integer
Total Le	Total Length		28		

3.9.3 **Delete Order (32)**

The information supplied in this section and its sub-sections applies to the Datafeed(s) marked with [●]

Section	OMD Securities	OMD Securities	OMD Securities	OMD Index
	Standard (SS)	Premium (SP)	FullTick (SF)	(Index)
3.9.3			•	, , , ,

The Delete Order message is generated when an existing order identified by the Orderld is deleted.

Message Fields

Offset	Field	Format	Len	Description	Values
0	MsgSize	Uint16	2	Size of the message	
2	MsgType	Uint16	2	Type of message	32 Delete Order
4	SecurityCode	Uint32	4	Uniquely identifies a security available for trading	5 digit security codes with possible values 1 – 99999
8	Orderld	Uint64	8	Unique identifier for each order performed within the trading day	Values may not be consecutive
16	Side	Uint16	2	Side of the order	O Bid 1 Offer
18	Filler	String	2		
Total Length		20			

3.9.4 Add Odd Lot Order (33)

The information supplied in this section and its sub-sections applies to the Datafeed(s) marked with [•]

Section	OMD Securities Standard (SS)	OMD Securities Premium (SP)	OMD Securities FullTick (SF)	OMD Index (Index)
3.9.4	A	A	A	
	(via complimentary odd lot order feed)			

▲ Complimentary service to the Datafeed(s)

The Add Odd Lot Order message is generated when a new odd lot order is inserted into the order book.

Offset	Field	Format	Len	Description	Values
0	MsgSize	Uint16	2	Size of the message	
2	MsgType	Uint16	2	Type of message	33 Add Odd Lot Order
4	SecurityCode	Uint32	4	Uniquely identifies a security available for trading	5 digit security codes with possible values 1 – 99999
8	Orderld	Uint64	8	Unique identifier for each order performed within the trading day	Values may not be consecutive
16	Price	Int32	4	Price	3 implied decimal places
20	Quantity	Uint32	4	Number of shares	

Offset	Field	Format	Len	Description	Values
24	BrokerID	Uint16	2	Integer identifier uniquely identifying the Broker	Integer
26	Side	Uint16	2	Side of the order	0 Bid 1 Offer
Total Length			28		

3.9.5 Delete Odd Lot Order (34)

The information supplied in this section and its sub-sections applies to the Datafeed(s) marked with []

Section	OMD Securities	OMD Securities	OMD Securities	OMD Index
	Standard (SS)	Premium (SP)	FullTick (SF)	(Index)
3.9.5	A	A	A	
	(via complimentary	(via complimentary	(via complimentary	
	odd lot order feed)	odd lot order feed)	odd lot order feed)	

▲ Complimentary service to the Datafeed(s)

The Delete Odd Lot Order message is generated when an existing odd lot order identified by the Orderld is deleted.

Message Fields

Offset	Field	Format	Len	Description	Values
0	MsgSize	Uint16	2	Size of the message	
2	MsgType	Uint16	2	Type of message	34 Delete Odd Lot Order
4	SecurityCode	Uint32	4	Uniquely identifies a security available for trading	5 digit security codes with possible values 1 – 99999
8	Orderld	Uint64	8	Unique identifier for each order performed within the trading day	Values may not be consecutive
16	BrokerID	Uint16	2	Integer identifier uniquely identifying the Broker	Integer
18	Side	Uint16	2	Side of the order	0 Bid 1 Offer
Total Length		20			

3.9.6 Aggregate Order Book Update (53)

The information supplied in this section and its sub-sections applies to the Datafeed(s) marked with []

Section	OMD Securities	OMD Securities	OMD Securities	OMD Index
	Standard (SS)	Premium (SP)	FullTick (SF)	(Index)
3.9.6				

Refer to Section 5 - Aggregate Order Book Management for details on the Aggregate Order Book Update message. The Aggregate Order Book Update message only applies to Board Lots.

For an UpdateAction of '74 - Orderbook Clear' please refer to Example 6 within the Aggregate Order Book Management section 5.

Message Fields

Offset	Field	Format	Len	Description	Values
0	MsgSize	Uint16	2	Size of the message	
2	MsgType	Uint16	2	Type of message	53 Aggregate Order Book Update
4	SecurityCode	Uint32	4	Uniquely identifies a security available for trading	5 digit security codes with possible values 1 – 99999
8	Filler	String	3		
11	NoEntries	Uint8	1	Number of book entries within the message	
12	AggregateQuantity	Uint64	8	Aggregated number of shares.	
20	Price	Int32	4	Price	3 implied decimal places
24	NumberOfOrders	Uint32	4	Number of orders	
28	Side	Uint16	2	Side of the order	O Bid Offer
30	PriceLevel	Uint8	1	Price level	
31	UpdateAction	Uint8	1	Type of market data update action	NewChangeDeleteOrderbook Clear
32	Filler	String	4		
Total Lei	Total Length				

(no = value of NoEntries)

3.9.7 **Broker Queue (54)**

The information supplied in this section and its sub-sections applies to the Datafeed(s) marked with []

Section	OMD Securities	OMD Securities	OMD Securities	OMD Index
	Standard (SS)	Premium (SP)	FullTick (SF)	(Index)
3.9.7		A		
		(via complimentary conflated broker queue feed)	(via complimentary conflated broker queue feed)	

▲ Complimentary service to the Datafeed(s)

The Broker Queue message contains the priority list of the (max) top 40 broker IDs for a given side, and is generated whenever any of the entries in the list are modified. Entries are ordered according to distance away from the best price with best price brokers being at the front of the queue. The queue will also include spread level entries between each price level, which are marked when the Type field is set to 'S'. When the Type field is set to 'S', there are two possibilities;

- The Item is non-zero indicating the number of spread levels away from the best price
- The Item is zero indicating that there are no brokers with orders at the spread level indicated by the previous entry
 of Type set to 'S'

Example: if the active offers are as below, and assuming a spread level is 0.01:

Ask Price	Broker ID
20.28	2137
20.28	4138
20.29	2141

Ask Price	Broker ID
20.29	5123
20.31	3145

Then the resulting Ask side Broker Queue will be represented as below:

Entry	1	2	3	4	5	6	7	8	9
Item	2137	4138	1	2141	5123	2	0	3	3145
Туре	В	В	S	В	В	S	S	S	В

The Conflated Broker Queue Feed ("CBQ") which is included in SS (OMD Securities Standard), is provided to the Licensee of SP (OMD Securities Premium) as a complimentary service. The service provides broker queue information in conflated mode whilst SP provides market data in streaming mode. The service level between CBQ and SP is therefore inherently different by nature and the information in these two products is not synchronized. Licensed vendors are therefore reminded that if they plan to provide the CBQ along with the market depth available from SP, appropriate disclaimers and warnings should be provided to subscribers highlighting the service level difference.

Message Fields

Offset	Field	Format	Len	Description	Values
0	MsgSize	Uint16	2	Size of the message	
2	MsgType	Uint16	2	Type of message	54 Broker Queue
4	SecurityCode	Uint32	4	Uniquely identifies a security available for trading	5 digit security codes with possible values 1 – 99999
8	ItemCount	Uint8	1	This field contains the number of items in the message – repeating items are shown indented below.	0 to 40
9	Side	Uint16	2	Side of the order	1 Buy 2 Sell
11	BQMoreFlag	String	1	Flag indicating if there are more broker numbers in the queue	More broker numbers exist in the queueNo more exist
12	Item	Uint16	2	This field contains either the broker number or the number of spreads away from the best price	
14	Туре	String	1	Indicates the type of information contained in the item	B Broker numberS Number of Spread
15	Filler	String	1		
Total Lei	ngth		12 + 4n ₁		

 $(n_I = value of ItemCount)$

3.9.8 Order Imbalance (56)

The information supplied in this section and its sub-sections applies to the Datafeed(s) marked with []

mo mormation capping in the couldn't and its cap couldness approach and battaroa (c) marked that [•]									
	Section	OMD Securities	OMD Securities	OMD Securities	OMD Index				
		Standard (SS)	Premium (SP)	FullTick (SF)	(Index)				
	3.9.8								

The Order Imbalance message provides order imbalance information at the Indicative Equilibrium Price (IEP) during the Pre-Opening Session (POS) and Closing Auction Session (CAS).

Message Fields

Offset	Field	Format	Len	Description	Values
0	MsgSize	Uint16	2	Size of the message	
2	MsgType	Uint16	2	Type of message	56 Order Imbalance
4	SecurityCode	Uint32	4	Uniquely identifies a security available for trading	5 digit security codes with possible values 1 – 99999
8	OrderImbalanceDirection	String	1	Indicates the imbalance direction when the matchable buy quantity and sell quantity at IEP are not equal	N Buy = Sell B Buy Surplus S Sell Surplus <space> Not applicable, i.e. when IEP is not available</space>
9	Filler	String	1		
10	OrderImbalanceQuantity	Uint64	8	The absolute difference between the matchable buy quantity and the sell quantity at IEP Value should be ignored if Order Imbalance Direction is <space></space>	
18	Filler	String	2		
Total Ler	Total Length		20		

3.10 TRADE AND PRICE DATA

3.10.1 Trade (50)

The information supplied in this section and its sub-sections applies to the Datafeed(s) marked with [•]

Section	OMD Securities Standard (SS)	OMD Securities Premium (SP)	OMD Securities FullTick (SF)	OMD Index (Index)
3.10.1				

The Trade message is generated each time a trade has been performed.

Offset	Field	Format	Le n	Description	Values
0	MsgSize	Uint16	2	Size of the message	
2	MsgType	Uint16	2	Type of message	50 Trade
4	SecurityCode	Uint32	4	Uniquely identifies a security available for trading	5 digit security codes with possible values 1 – 99999

Offset	Field	Format	Le n	Description	Values
8	TradeID	Uint32	4	Unique identifier per security for each trade performed within the trading system. The ID is reset for each trading day	Starting from 1, incrementing by 1 for each trade
12	Price	Int32	4	Price	3 implied decimal places
16	Quantity	Uint32	4	Number of shares	
20	TrdType	Int16	2	Public trade type	 Automatch normal (Public Trade Type <space>)</space> Late Trade (Off-exchange previous day) (Public Trade Type "P") Non-direct Off-Exchange Trade (Public Trade Type "M") Automatch internalized (Public Trade Type "Y") Direct off-exchange Trade (Public Trade Type "X") Odd-Lot Trade Type "X") Auction Trade (Public Trade Type "D") Auction Trade (Public Trade Type "U") Overseas Trade
22	Filler	String	2		
24	TradeTime	Uint64	8	Time of trade	The number of nanoseconds elapsed since midnight Coordinated Universal Time (UTC) of January 1, 1970 Precision is provided to microsecond
Total Lei	ngth		32		

3.10.2 Trade Cancel (51)

The information supplied in this section and its sub-sections applies to the Datafeed(s) marked with [●]

The information supplied in this section and its said sections approach the Education (s) married that [•]									
	Section	OMD Securities	OMD Securities	OMD Securities	OMD Index				
		Standard (SS)	Premium (SP)	FullTick (SF)	(Index)				
	3.10.2								

The Trade Cancel message is generated when a trade has been cancelled.

Offset	Field	Format	Len	Description	Values
0	MsgSize	Uint16	2	Size of the message	
2	MsgType	Uint16	2	Type of message	51 Trade cancel
4	SecurityCode	Uint32	4	Uniquely identifies a security available for trading	5 digit security codes with possible values 1 – 99999
8	TradelD	Uint32	4	Unique identifier per security for each trade performed within the trading system. The ID is reset for each trading day	Starting from 1, incrementing by 1 for each trade

Offset	Field	Format	Len	Description	Values
Total Length			12		

3.10.3 Trade Ticker (52)

The information supplied in this section and its sub-sections applies to the Datafeed(s) marked with []

Section	OMD Securities Standard (SS)	OMD Securities Premium (SP)	OMD Securities FullTick (SF)	OMD Index (Index)
3.10.3				

The Trade Ticker is an aggregation of several trades into one message, combining quantities of subsequent trades made on a given instrument at a given fixed price.

When a trade is cancelled, a Trade Ticker message will be generated with the TickerID set to the ticker which contains the cancelled trade and with the AggregateQuantity set to remaining quantity outstanding.

Offset	Field	Format	Len	Description	Values
0	MsgSize	Uint16	2	Size of the message	
2	MsgType	Uint16	2	Type of message	52 Trade ticker
4	SecurityCode	Uint32	4	Uniquely identifies a security available for trading	5 digit security codes with possible values 1 – 99999
8	TickerID	Uint32	4	Unique identifier per security for each trade ticker generated within the trading system. The ID is unique per security for each trading day.	Starting from 1, incrementing by 1 for each trade ticker
12	Price	Int32	4	Price	3 implied decimal places
16	AggregateQuantity	Uint64	8	Aggregated number of shares.	Remaining quantity if TrdCancelFlag = Y
24	TradeTime	Uint64	8	Time of trade	The number of nanoseconds elapsed since midnight Coordinated Universal Time (UTC) of January 1, 1970 Precision is provided to microsecond Not applicable when TrdCancelFlag = Y

Offset	Field	Format	Len	Description	Values
32	TrdType	Int16	2	Public trade type	 Automatch normal (Public Trade Type <space>)</space> Late Trade (Off-exchange previous day) (Public Trade Type "P") Non-direct Off-Exchange Trade (Public Trade Type "M") Automatch internalized (Public Trade Type "Y") Direct off-exchange Trade (Public Trade Type "X") Odd-Lot Trade (Public Trade Type "D") Auction Trade (Public Trade Type "U") Not applicable when TrdCancelFlag = Y
34	TrdCancelFlag	String	1	Indicates that a trade covered in the original Trade Ticker has been cancelled	Y Cancelled Not cancelled
35	Filler	String	1		
Total Le	Total Length				

3.10.4 Closing Price (62)

The information supplied in this section and its sub-sections applies to the Datafeed(s) marked with []

Section	OMD Securities	OMD Securities	OMD Securities	OMD Index
	Standard (SS)	Premium (SP)	FullTick (SF)	(Index)
3.10.4	•	•	,	(,

The Closing Price message is generated near the end of the business day for each security. If the closing price is not available, the field 'ClosingPrice' is set to 0. Note that the 'NumberOfTrades' field is not populated for SS (OMD Securities Standard) clients.

Message Fields

Offset	Field	Format	Le n	Description	Values
0	MsgSize	Uint16	2	Size of the message	
2	MsgType	Uint16	2	Type of message	62 Closing Price
4	SecurityCode	Uint32	4	Uniquely identifies a security available for trading	5 digit security codes with possible values 1 – 99999
8	ClosingPrice	Int32	4	Current Day Closing Price	3 implied decimal places
12	NumberOfTrades	Uint32	4	Total Number of Trades performed on the given instrument	
Total Length			16		

3.10.5 Nominal Price (40)

The information supplied in this section and its sub-sections applies to the Datafeed(s) marked with [•]

Section	OMD Securities Standard (SS)	OMD Securities Premium (SP)	OMD Securities FullTick (SF)	OMD Index (Index)
3.10.5				

The Nominal message may be generated when an order is added, deleted or modified in a book or when trade or trade cancel is performed. Before the arrival of the first Nominal Price message, the nominal price should be the same as the previous closing price provided in the Security Definition (11) message.

Message Fields

Offset	Field	Format	Len	Description	Values
0	MsgSize	Uint16	2	Size of the message	
2	MsgType	Uint16	2	Type of message	40 Nominal Price
4	SecurityCode	Uint32	4	Uniquely identifies a security available for trading	5 digit security codes with possible values 1 – 99999
8	NominalPrice	Int32	4	Nominal price of a security	3 implied decimal places
Total Length			12		

Note: Nominal Price may be 0 in specific cases (e.g. no reference price)

3.10.6 Indicative Equilibrium Price (41)

The information supplied in this section and its sub-sections applies to the Datafeed(s) marked with []

Section	OMD Securities	OMD Securities Premium (SP)	OMD Securities FullTick (SF)	OMD Index (Index)
3.10.6	Otandard (00)	• Tremium (or)	- Tuntiek (OT)	(maex)

The Indicative Equilibrium Price (IEP) message is generated whenever there is change of the Indicative Equilibrium Price (IEP) or Indicative Equilibrium Volume (IEV) during the Pre-Opening Session (POS) or Closing Auction Session (CAS). The IEP will become 0 when IEP does not exist.

Message Fields

Offset	Field	Format	Len	Description	Values
0	MsgSize	Uint16	2	Size of the message	
2	MsgType	Uint16	2	Type of message	41 Indicative Equilibrium Price
4	SecurityCode	Uint32	4	Uniquely identifies a security available for trading	5 digit security codes with possible values 1 – 99999
8	Price	Int32	4	IEP	3 implied decimal places Value is 0 if IEP is not available
12	AggregateQuantity	Uint64	8	IEV	
Total Length			20		

3.10.7 Reference Price (43)

The information supplied in this section and its sub-sections applies to the Datafeed(s) marked with []

Section	OMD Securities Standard (SS)	OMD Securities Premium (SP)	OMD Securities FullTick (SF)	OMD Index (Index)
3.10.7				

This message provides the reference price, lower and upper price limits for order input during an applicable auction session and will be sent again when there is any change of the reference price, lower and upper price limits during the session. Also the same information may be resent during the auction session.

For Pre-Opening Session (POS), a Reference Price message is generated at the beginning of No Cancellation session for all securities applicable for POS. At Blocking session, all prices will be reset to zero.

Note: with regard to the upper and lower price limit for Order Input session in POS, please refer to the POS related fields in Security Definition (11).

For Closing Auction Session (CAS), a Reference Price message is generated at the start of the session for all the securities tradable on the day, regardless of whether it is a CAS applicable security or not.

Message Fields

Offset	Field	Format	Len	Description	Values
0	MsgSize	Uint16	2	Size of the message	
2	MsgType	Uint16	2	Type of message	43 Reference Price
4	SecurityCode	Uint32	4	Uniquely identifies a security available for trading	5 digit security codes with possible values 1 – 99999
8	ReferencePrice	Int32	4	Reference price of the security for order input in POS and CAS.	3 implied decimal places Value is 0 if the reference price is not available
12	LowerPrice	Int32	4	Lower price limit of at-auction Limit sell order in POS No Cancellation and Random Matching periods Lower price of the allowed price band for order input in CAS	3 implied decimal places o means Not available
16	UpperPrice	Int32	4	Upper price limit of at-auction Limit buy order in POS No Cancellation and Random Matching periods Upper price of the allowed price band for order input in CAS	3 implied decimal places o means Not available
Total Ler	ngth		20		

Note: Reference Price may be 0 in special cases (e.g. no nominal price).

3.10.8 VCM Trigger (23)

The VCM Trigger message is generated whenever a cooling off period is triggered by Volatility Control Mechanism (VCM).

Offset	Field	Format	Le n	Description	Values
0	MsgSize	Uint16	2	Size of the message	
2	MsgType	Uint16	2	Type of message	23 VCM Trigger

Offset	Field	Format	Le n	Description	Values
4	SecurityCode	Uint32	4	Uniquely identifies a security available for trading	5 digit security codes with possible values 1 – 99999
8	CoolingOffStartTime	Uint64	8	Time when the cooling off period starts	The number of nanoseconds elapsed since midnight Coordinated Universal Time (UTC) of January 1, 1970, precision is provided to the nearest second.
16	CoolingOffEndTime	Uint64	8	Time when the cooling off period ends	The number of nanoseconds elapsed since midnight Coordinated Universal Time (UTC) of January 1, 1970, precision is provided to the nearest second.
24	VCMReferencePrice	Int32	4	Reference Price for the cooling off period	3 implied decimal places
28	VCMLowerPrice	Int32	4	Lower price in the price band allowed during the cooling off period	3 implied decimal places
32	VCMUpperPrice	Int32	4	Upper price in the price band allowed during the cooling off period	3 implied decimal places
Total Le	ngth		36		

3.11 VALUE ADDED DATA

3.11.1 Statistics (60)

The information supplied in this section and its sub-sections applies to the Datafeed(s) marked with [•]

	Section	Section OMD Securities Standard (SS)		OMD Securities	OMD Index
r	3.11.1	Standard (55)	Premium (SP)	T diffick (Of)	(IIIdex)

The Statistics message provides statistics including volume-weighted average price and turnover. It is generated, excluding overseas trades, once after:

- all corresponding trades matched in Continuous Trading Session (CTS) or in an auction session
 - manual trade
 - odd lot trade
 - trade cancel

Note that the 'VWAP' field is not populated for SS (OMD Securities Standard) clients.

The ShortSellSharesTraded and ShortSellTurnover fields (the shortsell fields) are only updated twice each day at most for securities with shortselling activities - at the end of the morning session if the shortsell fields are non-zero and at the end of the afternoon session if the value of any of the shortsell fields are different from that disseminated at the end of the morning session.

Offset	Field	Format	Le n	Description	Values
0	MsgSize	Uint16	2	Size of the message	

Offset	Field	Format	Le n	Description	Values
2	MsgType	Uint16	2	Type of message	60 Statistics
4	SecurityCode	Uint32	4	Uniquely identifies a security available for trading	5 digit security codes with possible values 1 - 99999
8	SharesTraded	Uint64	8	Number of shares traded for a security	
16	Turnover	Int64	8	Current turnover	3 implied decimal places
24	HighPrice	Int32	4	Highest trade price currently performed for a security.	3 implied decimal places
28	LowPrice	Int32	4	Lowest trade price currently performed for a security	3 implied decimal places
32	LastPrice	Int32	4	Last trade price for a security	3 implied decimal places
36	VWAP	Int32	4	Volume-Weighted Average Price.	3 implied decimal places
40	ShortSellSharesTraded	Uint32	4	Number of short-sell shares traded for a security	
44	ShortSellTurnover	Int64	8	Current short-sell turnover for a security.	3 implied decimal places
Total Lei	ngth		52		

3.11.2 Market Turnover (61)

The information supplied in this section and its sub-sections applies to the Datafeed(s) marked with [●]

Section	OMD Securities	OMD Securities	OMD Securities	OMD Index
	Standard (SS)	Premium (SP)	FullTick (SF)	(Index)
3.11.2				

The Market Turnover message contains the total turnover (excluding the turnover of overseas trades) for all securities on a given market segment for a given trading currency. It also provides the total turnover (excluding the turnover of overseas trades) for all securities regardless of trading currency on a given market segment in HKD equivalent. Under normal circumstances, the updates are disseminated around every 2 seconds during the trading hours.

When the CurrencyCode is blank, the turnover represents the total turnover traded on the given market segment for all trading currencies, expressed in HKD.

Offset	Field	Format	Len	Description	Values
0	MsgSize	Uint16	2	Size of the message	
2	MsgType	Uint16	2	Type of message	61 Market Turnover
4	MarketCode	String	4	Market segment identifier	MAIN GEM NASD ETS
8	CurrencyCode	String	3	Currency code of all securities of which the market turnover is derived.	See Currency Values in section 3.1.2 for full details. Blank for total turnover for the Market Segment (i.e. MarketCode) in HKD equivalent.

Offset	Field	Format	Len	Description	Values
11	Filler	String	1		
12	Turnover	Int64	8	Total Traded Turnover of the stocks traded on the market segment in the respective currency	3 implied decimal places
Total Length		20			

3.11.3 Yield (44)

The information supplied in this section and its sub-sections applies to the Datafeed(s) marked with [●]

Section	OMD Securities Standard (SS)	OMD Securities Premium (SP)	OMD Securities FullTick (SF)	OMD Index (Index)
3.11.3				

The Yield message is generated for bond securities when their yield percentage changes.

Message Fields

Offset	Field	Format	Len	Description	Values
0	MsgSize	Uint16	2	Size of the message	
2	MsgType	Uint16	2	Type of message.	44 Yield
4	SecurityCode	Uint32		Uniquely identifies a security available for trading	5 digit security codes with possible values 1 – 99999
8	Yield	se		Current yield of the bond security based on its coupon rate and nominal price	3 implied decimal places o means Not available
Total Length		12			

3.12 News

3.12.1 News (22)

The information supplied in this section and its sub-sections applies to the Datafeed(s) marked with [●]

Section	OMD Securities	OMD Securities	OMD Securities	OMD Index
	Standard (SS)	Premium (SP)	FullTick (SF)	(Index)
3.12				

The News message is generated whenever a news update occurs. The message indicates which markets and/or securities the news is applied to. If NoMarketCode and NoSecurityCodes are both set to zero, the news applies to all markets.

The news may be fragmented across multiple consecutive messages. The LastFragment field will be set to 'Y' in the message that contains the last fragment. The "Headline" will only be carried in the first message and blanked from the second message onwards.

Offset	Field	Format	Len	Description	Values
0	MsgSize	Uint16	2	Size of the message	

Offset	Field	Format	Len	Description	Values
				·	
2	MsgType	Uint16	2	Type of message	22 News
4	NewsType	String	3	Type of Exchange news	EXN Exchange news EXC Chinese Exchange news
7	NewsID	String	3	Unique number for the news page within each NewsType	
10	Headline	String / Binary	320	News headline	If NewsType is EXN the Headline is ASCII encoded If NewsType is EXC the Headline is Unicode UTF-16LE encoded
330	CancelFlag	String	1	Indicator of whether previously released exchange news (identified by NewsType and NewsID) has been cancelled	Y Cancelled N Not cancelled
331	LastFragment	String	1	Indicates whether this message is the last in a sequence of messages	Y Complete Not complete
332	Filler	String	4		
336	ReleaseTime	Uint64	8	Release time of the news.	The number of nanoseconds elapsed since midnight Coordinated Universal Time (UTC) of January 1, 1970 ReleaseTime precision is currently provided to the nearest second
344	Filler	String	2		
346	NoMarketCodes	Uint16	2	Number of Market segment identifier within this message	0 to 4
348	MarketCode	String	4	Market segment identifier	MAIN GEM NASD ETS
348 + 4 _{nm}	Filler	String	2		
350 + 4 _{n_M}	NoSecurityCodes	Uint16	2	Number of security codes within this message	0 to 200
352+ 4n _M	SecurityCode	Uint32	4	Uniquely identifies a security available for trading	5 digit security codes with possible values 1 – 99999
$352 + 4_{n_M} + 4_{n_S}$	Filler	String	2		
$354 + 4_{n_M} + 4_{n_S}$	NoNewsLines	Uint16	2	Number of news lines.	Maximum of 10 lines per "news page" is currently supported
$356 + 4_{n_M} + 4_{n_S}$	NewsLine	String / Binary	160	News line	If NewsType is EXN the NewsLine is ASCII encoded If NewsType is EXC the NewsLine is Unicode UTF-16LE encoded
Total Length		356 + 4n _м	+ 4n _s + 160n _p		

 $(n_M$ = value of NoMarketCodes) $(n_S$ = value of NoSecurityCodes) $(n_P$ = value of NoNewsLines)

3.13 INDEX DATA

The information supplied in this section and its sub-sections applies to the Datafeed(s) marked with []

Section	OMD Securities	OMD Securities	OMD Securities	OMD Index
	Standard (SS)	Premium (SP)	FullTick (SF)	(Index)
3.13				

The indices supplied under the OMD Index are described in more detail in Appendix A, as it may be amended from time to time

3.13.1 Index Definition (70)

The Index Definition message contains the static referential data for the given index and is generated at the start of the business day and may be re-disseminated during the trading hours.

Message Fields

Offset	Field	Format	Le n	Description	Values
0	MsgSize	Uint16	2	Size of the message	
2	MsgType	Uint16	2	Type of message	70 Index Definition
4	IndexCode	String	11	Upstream source's index code or market information identifier	See Index Code in Appendix A for full details
15	IndexSource	String	1	Index or market information source.	C CSI and CES H HSI S S&P
16	CurrencyCode	String	3	Currency code of Index Turnover.	See Currency Values in section 3.1.2 for full details. CurrencyCode can be blank if not defined by third party index compilers
19	Filler	String	1		
Total Length			20		

3.13.2 Index Data (71)

The Index Data message contains all the real-time data for a given index. Fields within this message may be populated with null values to identify when an update is not provided. See section 3.1.1 (Null Values) for more information about null values.

Offset	Field	Format	Len	Description	Values
0	MsgSize	Uint16	2	Size of the message	
2	MsgType	Uint16	2	Type of message	71 Index Data
4	IndexCode	String	11	Upstream source's index code or market information identifier.	See Index Code in Appendix A for full details

Offset	Field	Format	Len	Description	Values
15	IndexStatus	String	1	Index status.	C Closing value I Indicative O Opening index P Last close value (prev. ses.) R Preliminary close S Stop loss index T Real-time index value IndexStatus can be blank if not defined by third party index compilers
16	IndexTime	Int64	8	Publisher timestamp.	The number of nanoseconds elapsed since midnight Coordinated Universal Time (UTC) of January 1, 1970 IndexTime precision is currently provided to the nearest second.
24	IndexValue	Int64	8	Current value of the index.	4 implied decimal places
32	NetChgPrevDay	Int64	8	Net change of IndexValue from the previous close, as provided in index source	4 implied decimal places
40	HighValue	Int64	8	Highest value for an index.	4 implied decimal places
48	LowValue	Int64	8	Lowest value for an index	4 implied decimal places
56	EASValue	Int64	8	Estimated Average Settlement Value	2 implied decimal places
64	IndexTurnover	Int64	8	Current turnover of underlying constituents	4 implied decimal places
72	OpeningValue	Int64	8	First value for an index.	4 implied decimal places
80	ClosingValue	Int64	8	Last value for an index	4 implied decimal places
88	PreviousSesClose	Int64	8	Previous session closing value (previous day's closing value for CSI, CES and S&P, previous session's closing value for HSI and TR)	4 implied decimal places
96	IndexVolume	Int64	8	Index volume of underlying constituents. Only applicable for CSI and CES.	
104	NetChgPrevDayPct	Int32	4	Percentage change of IndexValue from the previous close, as provided in index source	4 implied decimal places
108	Exception	String	1	Exception indicator	# Index with HSIL defined exceptional rule applied ' ' Normal index (empty string)
109	Filler	String	3		
Total Lei	ngth		112		

3.14 STOCK CONNECT DATA

The information supplied in this section and its sub-sections applies to the Datafeed(s) marked with []

Section	OMD Securities	OMD Securities	OMD Securities	OMD Index
	Standard (SS)	Premium (SP)	FullTick (SF)	(Index)
3.14	A	A	A	

[▲] Complimentary service to the Datafeed(s)

3.14.1 Stock Connect Daily Quota Balance (80)

The Stock Connect Daily Quota Balance message provides updates on the Northbound Daily Quota Balance (DQB) for Shanghai-Hong Kong Stock Connect and Shenzhen-Hong Kong Stock Connect separately. Under normal circumstances, the updates are disseminated around every 5 seconds during the trading hours.

Message Fields

Offset	Field	Format	Len	Description	Values
0	MsgSize	Uint16	2	Size of the message	
2	MsgType	Uint16	2	Type of message	80 Stock Connect Daily Quota Balance (DQB)
4	StockConnectMarket	String	2	Markets connected under Stock Connect Program	SH Shanghai Stock Exchange SZ ShenZhen Stock Exchange
6	TradingDirection	String	2	Trading Direction	NB Northbound trading
8	DailyQuotaBalance	Int64	8	Northbound Daily Quota Balance (DQB) value for specified Stock Connect Program	DQB in Renminbi (RMB) NULL value will be provided when DQB is above or equal to 30% of the daily quota. Actual DQB value will be provided when DQB is below 30% of the daily quota. Upon that, the actual DQB value will be provided for the rest of the trading day. o when the respective DQB is used up
16	DailyQuotaBalanceTime	Uint64	8	Time of DailyQuotaBalance	The number of nanoseconds elapsed since midnight Coordinated Universal Time (UTC) of January 1, 1970 DailyQuotaBalanceTime precision is currently provided to the nearest second.
Total Le	ngth		24		

3.14.2 Stock Connect Market Turnover (81)

The Stock Connect Market Turnover message provides aggregate turnover under Shanghai-Hong Kong Stock Connect and Shenzhen-Hong Kong Stock Connect ("the Stock Connect programs"). The aggregate turnover is provided for the Northbound trading and the Southbound trading separately under each of the Stock Connect programs.

For Northbound trading, Buy+Sell Turnover will only be provided after the market close of the trading day in Shanghai and Shenzhen market, normally by 16:00.

For Southbound trading, under normal circumstances, the updates are disseminated around every one minute during the trading hours.

Offset	Field	Format	Len	Description	Values
0	MsgSize	Uint16	2	Size of the message	
2	MsgType	Uint16	2	Type of message.	81 Stock Connect Market Turnover
4	StockConnectMarket	String	2	Markets connected under Stock Connect Program	SH Shanghai Stock Exchange SZ ShenZhen Stock Exchange
6	TradingDirection	String	2	Trading Direction	NB Northbound trading SB Southbound trading
8	BuyTurnover	Int64	8	Total turnover of Buy trades from the Southbound trading (as specified in TradingDirection) under the Stock Connect Program rounded down to integer	Turnover in HKD for Southbound trading Turnover for Northbound trading is not available Null value for Northbound trading
16	SellTurnover	Int64	8	Total turnover of Sell trades from the Southbound trading (as specified in TradingDirection) under the Stock Connect Program rounded down to integer	Turnover in HKD for Southbound trading Turnover for Northbound trading is not available Null value for Northbound trading
24	Buy+SellTurnover	Int64	8	Sum of the values of BuyTurnover and SellTurnover rounded down to integer	Turnover in RMB for Northbound trading and HKD for Southbound trading
Total Lei	ngth		32		

4. RECOVERY

OMD provides three different mechanisms for recovering missed data:

- Line arbitration using dual multicast channels (Line A and Line B)
- Retransmission Server recovery of a limited number of messages
- Refresh Server snapshot of current market state

These mechanisms should be used as described in the following table.

Table 2: Recovery Mechanisms

Event	Action
Packet lost on one either Line A or Line B	Try to recover data from the other line with a configurable timeout ("arbitration mechanism").
Dropped packet(s) on both Line A and Line B	Recover dropped message(s) from the Retransmission Server.
Late start up or extended intraday outage	Wait for a refresh of the current market state and then continue with real time messages.

4.1 GAP DETECTION

Each packet provides the sequence number (SN) of the first message it contains. This sequence number starts at 1 and increases with each subsequent message.

The sequence numbers provided in every packet header is calculated by adding the previous sequence number and the message count, as shown in table below:

Table 3: Sequence Number Calculation

Packet	Sequence Number	Message Count
Packet 1	1	4
Packet 2	5	2
Packet 3	7	1
Packet 4	8	3
Packet 5	11	1

If the client drops the first five packets they would request a gap fill for messages 1-11.

All messages conform to the message level sequencing. Each channel has its own sequence number. This allows recipients to detect gaps or duplicates in each message sequence number and, if appropriate, reconcile them (line arbitration) with the primary or secondary multicast groups or request retransmission of the missing / corrupted messages.

Users should use this sequence number to detect gaps in the transmission of messages.

The following diagram illustrates how the message sequence number should be used to detect gaps in the feed.

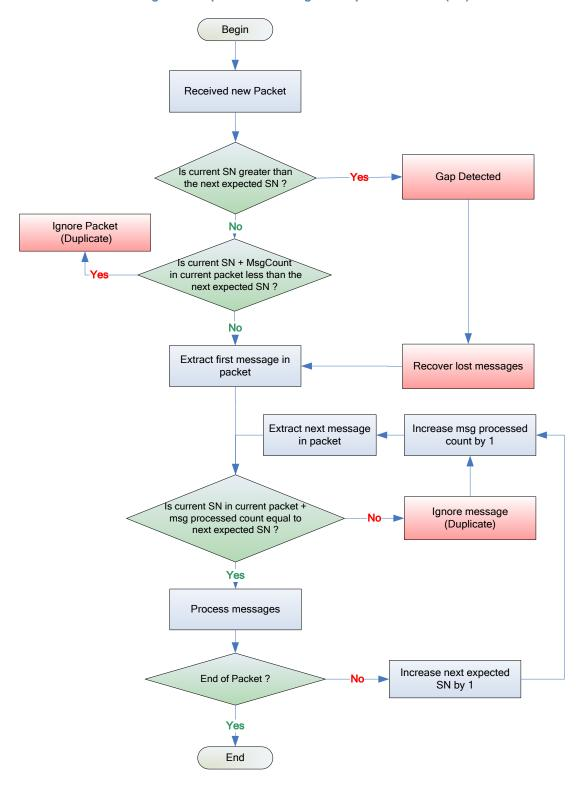


Figure 2: Gap Detection using the Sequence Number (SN)

4.2 LINE ARBITRATION

Client applications should check the sequence number (SN) and message count (MC) for every packet received. SNs are unique and increase monotonically for each service, the MC indicates the number of messages within each packet.

Line A and Line B are identical in terms of:

- SNs
- Messages that are sent
- Sequence in which messages are sent

However it is not guaranteed that a packet content between Line A and Line B will be the same. For example the third packet of the day from the Line A could contain SN 10 with MC 3, whereas the third packet of the day from Line B could contain SN 9 with MC 4. For this reason clients must arbitrate on SN (at the message level) rather than packet content. Client applications should listen to both Line A and Line B in real-time. Clients should look at packets coming from both lines and process the ones that arrive first, regardless of whether they came from Line A or Line B. It is advisable to apply the "first come – first served" rule.

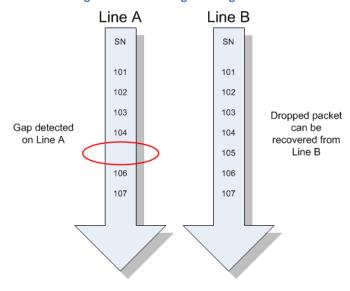


Figure 3 - Detecting Missing Packets

Additional Notes:

- The above example of a dropped packet is a simplified example assuming 1 message per packet, in reality each packet is likely to contain multiple messages
- Whilst the order of individual messages between Line A and Line B will be identical, there is no guarantee that the packets will contain exactly the same messages.
- In the example below, three packets are sent on each line, but message 'OrderUpdate3' appears in one packet from Line A but in the subsequent packet on Line B.

Primary				
Messages	MC	SN		
OrderUpdate1 OrderUpdate2 OrderUpdate3	3	101		
Trade1 OrderUpdate4	2	104		
Trade2 Statistics1	2	106		

Figure 4 - Normal Message Delivery

Secondary				
SN	MC	Messages		
101	2	OrderUpdate1 OrderUpdate2		
103	3	OrderUpdate3 Trade1 OrderUpdate4		
106	2	Trade2 Statistics1		

4.3 RETRANSMISSION SERVICE

The retransmission service is provided via the TCP/IP protocol and is designed to allow clients to recapture a small number of missed messages already published on the real time channels.

It is not intended that clients use the retransmission server to recover data after long outages or on late start up (in these situations, clients should use the Refresh service). To that end, it supports the retransmission of the last 50,000 messages per multicast channel only. The sequence range of messages that a client can request and the number of retransmission requests permitted per day is also limited.

The following diagram illustrates the message flow during a retransmission session:

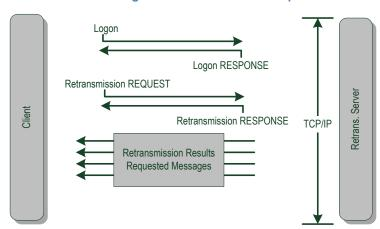


Figure 5: Retransmission Request

Logon

The client establishes a TCP/IP connection and initiates a session by sending the Logon message. Once the client is authenticated the server will respond immediately with the Logon Response message. If the client does not send a Logon message within the logon timeout interval, the server will close the connection.

Logons may be rejected for the following reasons:

- Invalid username
- User already connected

In all cases the server will close the connection after sending the Logon Response message.

Making a request

The client can make a retransmission request by sending the Retrans Request message. The server will respond with a Retrans Response message to indicate whether the request has been accepted or not.

In the case of a successful request the server will send the requested messages immediately after the Retrans Response message.

The sequence numbers will be the same as when they were first sent on the real time multicast channel. The framing of the retransmitted messages into a packet may differ from the original transmission.

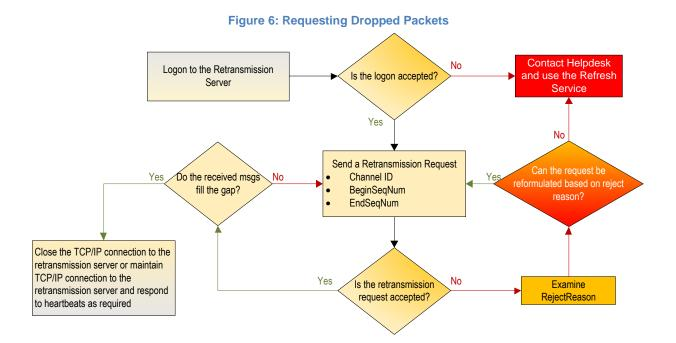
Retransmission requests may be rejected for the following reasons:

- Unknown channel ID or illegal (not authorized)
- Messages not available
- Exceeds maximum sequence range

Exceeds maximum requests in a day

In the case where the client has exceeded the maximum number of requests allowed in a day, the server will close the connection after sending the Retrans Response message.

The following diagram is a guideline of the flow of logic when making a request:



Multiple requests and concurrent sessions

Clients can send multiple requests during a session and can keep the session open during idle periods by responding to heartbeats sent by the server. Concurrent sessions however will not be supported. Each user can only have one session open at a time.

If a client makes multiple requests, the server will process them serially. Clients are unable to cancel outstanding requests.

Heartbeats

To determine the health of the user connection on the TCP/IP channel, the Retransmission Server will send regular heartbeat packets to the user. The heartbeat frequency is 30 seconds. The client application must respond with a "Heartbeat Response" packet. The time out for this heartbeat response packet is set at 5 seconds. If no response is received by the server within this timeframe, the TCP/IP session will be disconnected.

Heartbeat Response

Heartbeat Response

Figure 7: Retransmission Server Heartbeat Message

A "heartbeat response" packet consists in an exact copy of the incoming heartbeat packet.

Closing the session

Sessions should be terminated by gracefully closing the TCP/IP connection.

System limits

The system limits mentioned above are set as follows:

System Limit	Value		
Last number of messages available per channel ID			
Maximum sequence range that can be requested	10,000		
Maximum number of requests per day	1,000		
Logon timeout (seconds)	5		
Heartbeat interval (seconds)	30		
Heartbeat response timeout (seconds)	5		

Please note that the maximum number of requests per day limit is across all channels.

High availability

Four sets of IP address and port are provided for the retransmission service in order to facilitate high availability (two are in primary site and two are in secondary site). All four retransmission servers are available to be connected regardless of the multicast dissemination is in the primary or secondry site. Clients may connect to any one of retransmission servers at the start of the day and maintain the connection during the day by responding to heartbeats. However, clients should not connect to multiple retransmission servers concurrently.

In the event that a Retransmission Server does not respond to a logon or retransmission request, another Retransmission Server should be used.

In the event of a failure of any Retransmission Server, there may be a short period of unavailability. This failure should be detected by clients through the loss of connection. In this case another Retransmission Server should be used.

Alternative Retransmission Servers should not be used as a means of requesting from multiple sources at the same time.

4.4 REFRESH SERVICE

The refresh service is designed to allow clients to recover from a large scale data loss. This can happen after a late start or during a major outage.

Synchronization is on a per channel basis. For each real time multicast channel, there exists a corresponding refresh multicast channel on which snapshots of the market state are sent at regular intervals throughout the business day until the time as stated in Section 2.2.2 for various channels.

Market state

A snapshot of the market state is described in the table below.

Message	Snapshot description
Market Definition	Latest market static message for each market.
Security Definition	Latest security static message for each security.
Liquidity Provider	Latest liquidity provider message for each security.
Trading Session Status	Latest trading session status message for each market.
Security Status	Security Status message for halted securities and securities resumed trading with status changed to 'resumed' on the current trading day.
VCM Trigger	Latest VCM Trigger message for each VCM applicable security with cooling off period trigged by VCM.
Add Order	Snapshot for all non-empty books.
Add Odd Lot Order	Snapshot for all non-empty books.

Message	Snapshot description
Aggregate Order Book Update	Snapshot for all non-empty books. Occasionally Aggregated Order Book Update messages will be sent for emptied order books after cancellation or matching of all outstanding orders. In such cases the value of the NoEntries will be "0".
Broker Queue	Snapshot for all non-empty books. Occasionally Broker Queue messages will be sent for emptied broker queues after cancellation or matching of all outstanding orders. In such cases the value of the ItemCount will be "0".
Order Imbalance	Latest Order Imbalance for each CAS applicable security.
Closing Price	Closing Price message if available for each security.
Indicative Equilibrium Price	Latest Indicative Equilibrium Price message for each security.
Nominal Price	Latest Nominal Price message for each security.
Reference Price	Latest Reference Price for each security.
Statistics	Latest Statistics message for each security.
Market Turnover	Latest Market Turnover message per market / currency pair.
Currency Rate	Latest Currency Rate message for each currency.
News	All News messages.
Index Definition	Latest Index Definition message for each index.
Index Data	Latest Index Data message for each index.
Yield	Latest Yield message generated for bond securities when their yield percentage last changed
Stock Connect Daily Quota Balance	Latest Stock Connect Daily Quota Balance for each Stock Connect Program
Stock Connect Market Turnover	Latest Stock Connect Market Turnover for each Stock Connect Program and trading direction.

Refresh complete

A Refresh Complete message is sent at the end of a snapshot indicating the sequence number with which the snapshot is synchronized.

Snapshot processing

Below is an overview of the steps to carry out in order to process a channel snapshot.

- Subscribe to the real time multicast channel and cache received messages.
- Subscribe to the corresponding refresh multicast channel and discard messages until the Refresh Complete message is received
- Process received messages until the next Refresh Complete message is received.
- Store the LastSeqNum sequence number provided in the Refresh Complete.
- Unsubscribe to the refresh multicast channel.
- Discard the cached real time messages with sequence number less than or equal to LastSeqNum.
- Process the remaining cached real-time messages and resume normal processing.

Missed messages

The retransmission server does not support refresh channels. If a client misses messages, it must wait for the next snapshot. Similarly if a client starts listening during the middle of a snapshot, it must wait for the next snapshot.

AGGREGATE ORDER BOOK MANAGEMENT

Book Identification

For each security there exists an odd lot book and a board lot book in the trading system. A book is therefore uniquely identified by SecurityCode.

Partial Price Depth

Securities shall be traded in accordance with the scale of spreads set out in the Second Schedule of the Rules of the Exchange respective to the Spread Table Code specified in their Securities Definition message. The tick level provides information on how many spreads from the best price for an order price whereas a price level is assigned to each price existing in the OMD order book. An order price with tick level 1 means the order price is the best price, a tick level of 2 means the order price is one spread from the best price, etc. The Aggregate Order Book Update message sends out the price level but not the tick level.

The concept of tick and price levels is illustrated in the table below, assuming that the best bid price of a security is 9800 and the spread is 10 for this price range. In the table there are orders in 5 bid prices so the number of price levels is 5 (contiguous price levels from 1 to 5); these orders are distributed over 10 spreads (tick levels) so the tick levels are from 1 to 10. Taking orders with bid price 9710 as example, it is the 5th price in the book so the price level will be 5 and it is 9 spreads from the best bid price so the tick level will be 10.

Bid Side							
Tick	PriceLevel	AggregateQuantity	Price				
1	1	700	9800				
2	2	350	9790				
3							
4							
5	3	150	9760				
6							
7							
8							
9	4	250	9720				
10	5	100	9710				

OMD provides a view of 10 tick depths of the aggregate order book for securities market and does not provide updates on price levels which are more than 9 spreads away from the best price. This view can be visualized as a number of rows in a table for each of the bid and ask sides. On each side there are a number of rows showing the aggregate quantity available at a number of price levels and tick levels.

Bid Side				Ask Side			
Tick	PriceLevel	AggregateQuantity	Price	Price	AggregateQuantity	PriceLevel	Tick
1	1	700	9730	9760	500	1	1
2	2	350	9720	9770	300	2	2
3	3	150	9710	9780	100	3	3
4	4	250	9700	9790	150	4	4
5	5	100	9690				5
6	6	150	9680				6
7	7	50	9670				7
8	8	200	9660				8
9	9	100	9650		_		9
10		_			_		10

OMD only sends updates within the 10 tick levels in the aggregate order book except for Explicit Deletion (please refer Example 5 illustrated below for details)

Book Updates

Book update messages are generated by OMD as delta messages defined in section 3.9.6 (Aggregate Order Book Update (53)). Each message may contain any combination of new, changed or deleted entries for a book. The nature of an entry is defined by its UpdateAction.

New, to create/insert a new price level

Delete, to remove a price level

Change, to update aggregate quantity at a price level

Orderbook Clear, to inform users that all price levels should be cleared

Example 1 – Quantity Reduction and Explicit Addition

For example suppose the Ask order at price level 9770 is reduced in quantity and at the same time a new order is added at price level 9850, then the following message is sent;

	04	Field Name	Value
-	Offset	Field Name	Value
	0	MsgSize	60
	2	MsgType	53
	4	SecurityCode	1234
	8	Filler	NULL
	11	NoEntries	2
	12	AggregateQuantity	200
	20	Price	9770
	24	NumberOfOrders	1
	28	Side	1 (Offer)
	30	PriceLevel	2
	31	UpdateAction	1
	32	Filler	NULL
	36	AggregateQuantity	300
	44	Price	9850
	48	NumberOfOrders	1
	52	Side	1 (Offer)
	54	PriceLevel	5
	55	UpdateAction	0
	56	Filler	NULL

The resulting book should now be as follows:

Bid Side				Ask Side			
Tick	PriceLevel	AggregateQuantity	Price	Price	AggregateQuantity	PriceLevel	Tick
1	1	700	9730	9760	500	1	1
2	2	350	9720	9770	200	2	2
3	3	150	9710	9780	100	3	3
4	4	250	9700	9790	150	4	4
5	5	100	9690				5
6	6	150	9680				6
7	7	50	9670				7
8	8	200	9660				8
9	9	100	9650				9
10				9850	300	5	10

Example 2 - Implicit Level Adjustments

The client must adjust the price level of entries below deleted or inserted entries. Potential level adjustments must be carried out after each single entry in Aggregate Order Book message.

For example, if a bid order with price 9740 and quantity 50 is added to the order book above, it will cause the following message to be sent:

Offset	Field Name	Value
0	MsgSize	36
2	MsgType	53
4	SecurityCode	1234
8	Filler	NULL
11	NoEntries	1
12	AggregateQuantity	50
20	Price	9740
24	NumberOfOrders	1
28	Side	0 (Bid)
30	PriceLevel	1
31	UpdateAction	0
32	Filler	NULL

After processing this message, the client's book should look as follows:

Bid Side				Ask Side				
Tick	PriceLevel	AggregateQuantity	Price	Price	AggregateQuantity	PriceLevel	Tick	
1	1	50	9740	9760	500	1	1	
2	2	700	9730	9770	200	2	2	
3	3	350	9720	9780	100	3	3	
4	4	150	9710	9790	150	4	4	
5	5	250	9700				5	
6	6	100	9690				6	
7	7	150	9680				7	
8	8	50	9670				8	
9	9	200	9660				9	
10	10	100	9650	9850	300	5	10	

Price levels of the other 9 Bid orders must all be incremented although there will not be Aggregate Order Book Update messages sent for the increment.

Example 3 – Implicit Deletions

If a new book entry causes the bottom entry of a book to be shifted out of the book (i.e. more than 9 spreads away from the best price), the client must delete the excess entry. If the book shrinks again, the server resends the entries that have temporarily fallen out.

For example, if a bid order with price 9750 and quantity 250 is added to the book above, and the bid quantity at price 9660 is reduced from 200 to 150, it will cause the following message to be sent:

Offset	Field Name	Value
0	MsgSize	60
2	MsgType	53

4	SecurityCode	1234	
8	Filler	NULL	
11	NoEntries	2	
12	AggregateQuantity	250	
20	Price	9750	
24	NumberOfOrders	1	
28	Side	0 (Bid)	
30	PriceLevel	1	
31	UpdateAction	0	
32	Filler	NULL	
36	AggregateQuantity	150	
44	Price	9660	
48	NumberOfOrders	1	
52	Side	0 (Bid)	
54	PriceLevel	10	
55	UpdateAction	1	
56	Filler	NULL	

After processing this message, the client's book should look as follows:

Bid Side				Ask Side			
Tick	PriceLevel	AggregateQuantity	Price	Price	AggregateQuantity	PriceLevel	Tick
1	1	250	9750	9760	500	1	1
2	2	50	9740	9770	200	2	2
3	3	700	9730	9780	100	3	3
4	4	350	9720	9790	150	4	4
5	5	150	9710				5
6	6	250	9700				6
7	7	100	9690				7
8	8	150	9680				8
9	9	50	9670				9
10	10	150	9660	9850	300	5	10

Price 9750 and quantity 250 is added according to the message.

Price 9650 and quantity 100 must be deleted by the client.

Price 9660 quantity must be reduced to 150 – PriceLevel 10 is used in the incoming message to reflect the new price level of the price 9660 after the addition of the price 9750.

Example 4 – Explicit Additions

If a match causes an order to be removed so that there are now less than 10 levels visible then the server will also automatically send the additional level(s) that are now revealed.

For example, if the bid order with price 9750 and quantity 250 is now removed from the book above and this reveals an 11th level which needs to be disseminated then it will cause the following message to be sent:

Offset	Field Name	Value
0	MsgSize	60
2	MsgType	53
4	SecurityCode	1234
8	Filler	NULL

11	NoEntries	2	
12	AggregateQuantity	250	
20	Price	9750	
24	NumberOfOrders	1	
28	Side	0 (Bid)	
30	PriceLevel	1	
31	UpdateAction	2	
32	Filler	NULL	
36	AggregateQuantity	100	
44	Price	9650	
48	NumberOfOrders	1	
52	Side	0 (Bid)	
54	PriceLevel	10	
55	UpdateAction	0	
56	Filler	NULL	

The resulting order book should now be;

	Bid Side				Ask Side			
Tick	PriceLevel	AggregateQuantity	Price	Price	AggregateQuantity	PriceLevel	Tick	
1	1	50	9740	9760	500	1	1	
2	2	700	9730	9770	200	2	2	
3	3	350	9720	9780	100	3	3	
4	4	150	9710	9790	150	4	4	
5	5	250	9700				5	
6	6	100	9690				6	
7	7	150	9680				7	
8	8	50	9670				8	
9	9	200	9660				9	
10	10	100	9650	9850	300	5	10	

Example 5 – Explicit Deletions

Suppose a new book entry causes the last tick entry (Tick 10 in the previous order book in Example 4) to be shifted out of the book, if the shifted out entry is within 10 price level, OMD will send an explicit deletion for the entry. If the shifted out entry is outside the 10 price level, OMD will not send further updates on that price and the client must delete the excess entry (please refer to Example 3 above for details) to ensure their order book will not keep out-dated information.

For example, if an ask order with price 9750 and quantity 300 is added to the order book above, it will cause the following message to be sent:

Offset	Field Name	Value
0	MsgSize	60
2	MsgType	53
4	SecurityCode	1234
8	Filler	NULL
11	NoEntries	2
12	AggregateQuantity	300
20	Price	9750
24	NumberOfOrders	1
28	Side	1 (Offer)

30	PriceLevel	1
31	UpdateAction	0
32	Filler	NULL
36	AggregateQuantity	300
44	Price	9850
48	NumberOfOrders	1
52	Side	1 (Offer)
54	PriceLevel	6
55	UpdateAction	2
56	Filler	NULL

The resulting order book should now be;

	Bid Side				Ask Sid	le	
Tick	PriceLevel	AggregateQuantity	Price	Price	AggregateQuantity	PriceLevel	Tick
1	1	50	9740	9750	300	1	1
2	2	700	9730	9760	500	2	2
3	3	350	9720	9770	200	3	3
4	4	150	9710	9780	100	4	4
5	5	250	9700	9790	150	5	5
6	6	100	9690				6
7	7	150	9680				7
8	8	50	9670				8
9	9	200	9660				9
10	10	100	9650				10

Explicit Deletions versus Implicit Deletions

Suppose initially bid orders are queued in 8 price levels in the aggregate order book and assume there is no order inputted at price 9770 & 9740. The aggregate order book will be as follows.

	Bid Side					
Tick	PriceLevel	AggregateQuantity	Price			
1	1	700	9800			
2	2	350	9790			
3	3	150	9780			
4						
5	4	250	9760			
6	5	100	9750			
7						
8	6	400	9730			
9	7	200	9720			
10	8	300	9710			

When new bid orders at 3 different prices (9860, 9850 & 9840) arrived, the resulting book will be changed as follows:

Bid Side					
Tick PriceLevel AggregateQuantity Price					
1	1	450	9860		
2	2	550	9850		
3	3	650	9840		

 \leftarrow new order, Explicit Addition

 \leftarrow new order, Explicit Addition

← new order, Explicit Addition

			1
4			
5			
6			
7	4	700	9800
8	5	350	9790
9	6	150	9780
10			
11	7	250	9760
12	8	100	9750
13			
14	9	400	9730
15	10	200	9720
16	11	300	9710

- ← previous best bid, now at PriceLevel 4 (Tick 7), Implicit Level Adjustment
- \leftarrow previous $2^{\rm nd}$ best bid, now at PriceLevel 5 (Tick 8), Implicit Level Adjustment
- \leftarrow previous 3rd best bid, now at PriceLevel 6 (Tick 9), Implcit Level Adjustment
- ← orders exceed 10 Tick but within 10 PriceLevel, Explicit Deletion
- ← orders exceed 10 Tick but within 10 PriceLevel, Explicit Deletion
- ← orders exceed 10 Tick but within 10 PriceLevel, Explicit Deletion
- ← orders exceed 10 Tick but within 10 PriceLevel, Explicit Deletion
- ← orders exceed 10 Tick & exceed 10 PriceLevel, Implicit Deletion

Orders in shaded area which were originally within the 10 tick levels offered in OMD now fall outside the 10 tick levels. OMD will send Explicit Delete for orders which fall outside 10 tick levels but are within 10 price levels (i.e. entries highlighted in blue). However OMD will not send Explicit Delete for orders which are outside 10 price levels (i.e. entries highlighted in pink) and the client must delete the excess entries (i.e. Implicit Delete by the client).

The following message will be sent:

Offset	Field Name	Value	
0	MsgSize	180	
2	MsgType	53	
4	SecurityCode	1234	
8	Filler	NULL	
11	NoEntries	7	
12	AggregateQuantity	450	
20	Price	9860	
24	NumberOfOrders	1	
28	Side	0 (Bid)	
30	PriceLevel	1	
31	UpdateAction	0	
32	Filler	NULL	
36	AggregateQuantity	550	
44	Price	9850	
48	NumberOfOrders	1	
52	Side	0 (Bid)	
54	PriceLevel	2	
55	UpdateAction	0	
56	Filler	NULL	
60	AggregateQuantity	650	
68	Price	9840	
72	NumberOfOrders	1	
76	Side	0 (Bid)	
78	PriceLevel	3	
79	UpdateAction	0	
80	Filler	NULL	
84	AggregateQuantity	250	
92	Price	9760	
96	NumberOfOrders	1	
100	Side	0 (Bid)	

102	PriceLevel	7	
103	UpdateAction	2	
104	Filler	NULL	
108	AggregateQuantity	100	
116	Price	9750	
120	NumberOfOrders	1	
124	Side	0 (Bid)	
126	PriceLevel	7	
127	UpdateAction	2	
128	Filler	NULL	
132	AggregateQuantity	400	
140	Price	9730	
144	NumberOfOrders	1	
148	Side	0 (Bid)	
150	PriceLevel	7	
151	UpdateAction	2	
152	Filler	NULL	
156	AggregateQuantity	200	
164	Price	9720	
168	NumberOfOrders	1	
172	Side	0 (Bid)	
174	PriceLevel	7	
175	UpdateAction	2	
176	Filler	NULL	

Example 6 – Orderbook Clear

In certain failure scenarios the system may send an 'Orderbook Clear' message at which point clients should clear both Bid and Ask side orderbooks for the specified security. An example message is shown below.

Following an 'Orderbook Clear' message any existing orders for the security will be resent as normal to rebuild the current image.

Offset	Field Name	Value	
0	MsgSize	36	
2	MsgType	53	
4	SecurityCode	1234	
8	Filler	NULL	
11	NoEntries	1	
12	AggregateQuantity	0	
20	Price	0	
24	NumberOfOrders	0	
28	Side	0	
30	PriceLevel	0	
31	UpdateAction	74	
32	Filler	NULL	

6. MISSING INDEX REPORT

In a situation that some index data are not published due to OMD Index Feed issue, a missing index report would be delivered to subscribers by email at the end of business day. Report would not be provided in case of the failure from index compliers.

The missing index report contains the missed index data updated from the index source during the interuption as indicated in the report file name. The report is in CSV format and sample file could be downloaded via this link.

Record Fields

Field	Description	Values
IndexCode	Upstream source's index code or market information identifier	See Index Code in Appendix A for full details
IndexStatus	Index status	C Closing value I Indicative O Opening index P Last close value (prev. ses.) R Preliminary close S Stop loss index T Real-time index value IndexStatus can be blank if not defined by third party index compilers
IndexTime	Publisher timestamp	The number of nanoseconds elapsed since midnight Coordinated Universal Time (UTC) of January 1, 1970 IndexTime precision is currently provided to the nearest second.
IndexValue	Current value of the index	4 implied decimal places
NetChgPrevDay	Net change of IndexValue from the previous close, as provided in index source	4 implied decimal places
HighValue	Highest value for an index	4 implied decimal places
LowValue	Lowest value for an index	4 implied decimal places
EASValue	Estimated Average Settlement Value	2 implied decimal places
IndexTurnover	Current turnover of underlying constituents	4 implied decimal places
OpeningValue	First value for an index	4 implied decimal places
ClosingValue	Last value for an index	4 implied decimal places
PreviousSesClose	Previous session closing value (previous day's closing value for CSI, CES and S&P, previous session's closing value for HSI and TR)	4 implied decimal places
IndexVolume	Index volume of underlying constituents. Only applicable for CSI and CES	
NetChgPrevDayPct	Percentage change of IndexValue from the previous close, as provided in index source	4 implied decimal places
Exception	Exception indicator	# Index with HSIL defined exceptional rule applied ' Normal index (empty string)

APPENDIX A - LIST OF INDICES AND MARKET INFORMATION UNDER OMD INDEX

The information supplied in this appendix applies to OMD Index only.

The indices supplied under the OMD Index are described in the table below, as it may be amended from time to time pursuant to clause 2.2 of the Licence Agreement. The mark [●] specifies if an index disseminated under the OMD Index is Third Party Content under the Licence Agreement. Licensee shall refer to clause 10.6 of the Market Data Vendor Licence Agreement and notices issued from time to time for redistribution of Third Party Content.

The Index Source and Index Code in the table below include the source and code for market information.

Index Source ¹	Index Code	Name of the Index and market information disseminated under the OMD Index	Third Party Content under the Licence Agreement	Third Party Index Ownership
C ²	CES120	CES China 120 Index	•	CES
С	CESA80	CES China A80 Index	•	CES
С	CESCPD	CES China Mainland Property Developer Index	•	CES
С	CESFHY	CES Forecast High Dividend Yield Index	•	CES
С	CESHKM	CES China HK Mainland Index	•	CES
С	CES280	CES China 280 Index	•	CES
С	CESG10	CES Gaming Top 10 Index	•	CES
С	CES300	CES Stock Connect 300 Index	•	CES
С	CES100	CES Stock Connect Hong Kong Select 100 Index	•	CES
С	CESHKB	CES HK Biotechnology Index	•	CES
С	CESP50	CES Stock Connect Hong Kong Premier 50 Index	•	CES
С	990001	CES China Semiconductor Chips Index	•	CES
С	CSI300	CSI 300 Index	•	CSI
С	000942	CSI China Mainland Consumer Index	•	CSI
С	H11123	CSI Hong Kong Mainland Enterprises 50 Index	•	CSI
С	H11100	CSI Hong Kong 100 Index	•	CSI
С	H11140	CSI Hong Kong Dividend Index	•	CSI
С	H11144	CSI Hong Kong Listed Tradable Mainland Consumption Index	•	CSI
С	H11143	CSI Hong Kong Connect Mainland Real Estate Index	•	CSI
С	H11120	CSI Hong Kong Middle Cap Select Index	•	CSI
С	H11152	CSI Hong Kong Private-owned Mainland Enterprises Index	•	CSI
С	H11153	CSI Hong Kong State-owned Mainland Enterprises Index	•	CSI
С	H11110	CSI RAFI Hong Kong 50 Index	•	CSI
С	000016	SSE 50 Index	•	SSE
С	000021	SSE 180 Governance Index	•	SSE
С	000010	SSE 180 Index	•	SSE
С	000009	SSE 380 Index	•	SSE
С	000066	SSE Commodity Equity Index	•	SSE
С	000001	SSE Composite Index	•	SSE
С	000015	SSE Dividend Index	•	SSE
С	000043	SSE Mega-cap Index	•	SSE
С	000044	SSE Mid Cap Index	•	SSE
С	000065	SSE Industry Top Index	•	SSE

Н	0001500	Hang Seng China Affiliated Corporations Index	HSDS
Η	0001400	Hang Seng China Enterprises Index	HSDS
Н	0000100	Hang Seng Index	HSDS
Н	0000101	HSI Sub Indices – Finance	HSDS
Н	0000102	HSI Sub Indices – Utilities	HSDS
Н	0000103	HSI Sub Indices – Property	HSDS
Н	0000104	HSI Sub Indices – Commerce & Industry	HSDS
Н	0105000	HSI Volatility Index (VHSI)	HSDS
Н	0200700	Hang Seng Mainland Banks Index	HSDS
Н	0200800	Hang Seng Mainland Properties Index	HSDS
Н	0201000	Hang Seng Mainland Oil and Gas Index	HSDS
Н	0205000	HSI ESG Index	HSDS
Н	0205100	HSCEI ESG Index	HSDS
Н	0208300	Hang Seng TECH Index	HSDS
Н	0215000	HSI ESG Enhanced Index	HSDS
Н	0216200	Hang Seng HKEX Stock Connect China Enterprises Index	HSDS
Н	1006800	Hang Seng Index (Gross Total Return Index)	HSDS
Н	1006801	Hang Seng Finance Sub-Index (Gross Total Return Index)	HSDS
Н	1006802	Hang Seng Utilities Sub-Index (Gross Total Return Index)	HSDS
Н	1006803	Hang Seng Properties Sub-Index (Gross Total Return Index)	HSDS
Н	1006804	Hang Seng Index Commerce & Industry Sub-Index (Gross Total Return Index)	HSDS
Н	1007200	Hang Seng China Enterprises Index (Gross Total Return Index)	HSDS
Н	2006800	Hang Seng Index (Net Total Return Index)	HSDS
Н	2006801	Hang Seng Finance Sub-Index (Net Total Return Index)	HSDS
Н	2006802	Hang Seng Utilities Sub-Index (Net Total Return Index)	HSDS
Н	2006803	Hang Seng Properties Sub-Index (Net Total Return Index)	HSDS
Н	2006804	Hang Seng Index Commerce & Industry Sub-Index (Net Total Return Index)	HSDS
Н	2007200	Hang Seng China Enterprises Index (Net Total Return Index)	HSDS
S	SPHKL	S&P/HKEX LargeCap Index	N/A
S	SPHKG	S&P/HKEX GEM Index	N/A

Note 1: The stop time of repective index channels can refer to Section 2.2.2 Normal Transmission.

Note 2: For indices with the index source = C, in the event there is service outage in the HKEX primary data center and restart of OMD-C at the secondary data center, real-time dissemination of CSI and CES index data will be suspended until service resumption of the HKEX primary data center.

Abbreviation:

CES = China Exchanges Services Company Limited
CSI = China Securities Index Company Limited
HSDS = Hang Seng Data Services Limited
HSI = Hang Seng Indexes Company Limited

S&P = S&P Dow Jones Indices

APPENDIX B – REFERENCE PRICE, PRICE BAND FOR ORDER INPUT, INDICATIVE EQUILIBRIUM PRICE AND ORDER IMBALANCE DURING PRE-OPENING SESSION

Below chart illustrates messages related to trading session, reference price, price limits, IEP and order imbalance in the pre-opening session. There will be other messages (e.g., order book data, status data, news, etc) to be disseminated in the pre-opening session based on the events.

Timeline	OMD-C Start Trading Session = Not Yet Open		_	Session change to Order Input	Trading Session change to No Cancellation		Trading Session change to Random Matching		Trading Session change to Order Matching		Trading Session change to Blocking		
Managera	Totalian Consi		 Trading Session Status (20)				Trading Session Status (20)				Totalina Consists		
Message Key field	Trading Sessi TradingSessionSubID	100 (Not Yet Open)	Trading Session SubID	1 (OI)	Trading Se TradingSessionSubID	ession Status (20)	Trading Session SubID	108 (RM)	Trading Session S TradingSessionSubID	2 (MA)	Trading Session S TradingSessionSubID	7 (BL)	
Rey lielu	TradingSessionSubiD	100 (Not ret Open)	TradingSessionSubiD	1 (01)	TradingSessionSubiD	101 (1444)	TradingSessionSubiD	100 (NW)	Trading Session SubiD	Z (IVIA)	TradingSessionSubiD	/ (BL)	
Message	Security Definiton (11)				Reference Price (43)						Reference Price	ce (43)	
Key fields	POSFlag	"Y" / "N" for POS applicable or not			Reference price	Reference price of all orders in POS period						0, reset value	
	PreviousClosinaPrice	Reference price of all orders in POS period			UpperLimit	Upper price limit of at-auction Limit buy order in POS No Cancellation and Random Matching periods					UpperLimit	0, reset value	
	POSUpperLimit	Upper price limit of all orders in POS Order Input period, and At- auction Limit sell order in POS No Cancellation and Random Matching periods			LowerLimit	Lower price limit of at-auction Limit sell order in POS No Cancellation and Random Matching periods					LowerLimit	0, reset value	
	POSLowerLimit	Lower price limit of all orders in POS Order Input period, and At- auction Limit buy order in POS No Cancellation and Random Matching											
	TIVELINES .												
Message			Indicative	Equilibrium Price (41)	Indicative Equilibrium Price (41)		Indicative Equilibrium Price (41)		Indicative Equilibrium Price (41)				
Key fields			Price	Indicative Equilibrium Price	Price	Indicative Equilibrium Price	Price	Indicative Equilibrium Price	Price	0, reset value			
,			AggregateQuantity	Indicative Equilibrium Volume	AggregateQuantity	Indicative Equilibrium Volume	AggregateQuantity	Indicative Equilibrium Volume	AggregateQuantity	0, reset value			
Massage						Order Imbalance (56)		Order Imbalance (56)		Order Imbalance (56)			
Message				r Imbalance (56) Imbalance direction when the matchable buy quantity and sell quantity at IEP are not equal		matchable buy quantity and	Order III OrderImbalanceDirection	Imbalance direction when the	Order Imbalance OrderlmbalanceDirection	<pre><space>, reset value</space></pre>			
Key fields			OrderImbalance Quantity	Absolute difference between the matchable buy quantity and the sell quantity at IEP	OrderImbalanceQuantity	Absolute difference between	OrderImbalanceQuantity	Absolute difference between the matchable buy quantity and the sell quantity at IEP	OrderImbalanceQuantity	0, reset value			

© Copyright 2025 HKEX 70/**70**